#### ENERGY POLICY COUNCIL ENERGY INFRASTRUCTURE COMMITTEE Thursday, March 24, 2022 3:00PM – 4:30PM

#### WebEx:

https://ncdenrits.webex.com/ncdenrits/j.php?MTID=mda95acbed95c228f3a36358fc4fda18e

Meeting Number: 2436 580 1184 Password: Elcommittee Join by Telephone: +1-415-655-0003 US TOLL Access Code: 2436 580 1184

#### **Committee Members:**

Gus Simmons, Chair Bruce Barkley Kendal Bowman Rachael Estes

#### Meeting Agenda:

- 1. Welcome and Opening Remarks (5 min)
- 2. Development of New Recommendations for the *"Energy Policy Council 2022 Biennial Report"* (75 min)
- 3. Set Meeting Dates for Future Discussions on the Biennial Report (5 min)
- 4. Adjournment (5 min)

#### Attachments:

Energy Policy Council 2020 Biennial Report

## Attachment A

Energy Policy Council 2020 Biennial Report

# **Energy Policy Council** 2020 Biennial Report

A Report to the: North Carolina Governor Speaker of the North Carolina House of Representatives President Pro Tempore of the North Carolina Senate, Environmental Review Commission, Joint Legislative Commission on Energy Policy, and the Chair of the Utilities Commission.

## **OCTOBER 27, 2020**

This page is intentionally left blank

### **Transmittal Page**

Pursuant to N.C.G.S. §113B-12, this comprehensive report providing a general overview of the energy conditions of the State of North Carolina is hereby transmitted to the Governor, the Speaker of the North Carolina House of Representatives, the President Pro Tempore of the North Carolina Senate, the Environmental Review Commission, the Joint Legislative Commission on Energy Policy, and the chairman of the Utilities Commission.

Respectfully submitted,

Dan Forest, Lieutenant Governor Chair, Energy Policy Council This page is intentionally left blank

### **Table of Contents**

List of Abbreviations	7
1. Energy Policy Council Overview	9
1.1 Overview of the Energy Policy Council	9
1.2 Energy Policy Council Members and Committees	0
1.3 Purpose of this Report	1
2. Energy Policy Council Recommendations	2
2.1 Energy Infrastructure Committee	2
2.2 Energy Assurance Committee	5
2.3 Energy Efficiency Committee	7
3. Committee Updates	7
3.1 Energy Infrastructure Committee	7
3.2 Energy Assurance Committee	8
3.3 Energy Efficiency Committee 4	1
4. North Carolina's Energy Profile	4
4.1 State Energy Statistics	4
4.2 State Regulatory Profile	1

#### Appendices

- A. List of EPC Committee Meetings
- B. Staff to the Council
- C. Public Comments

## **List of Abbreviations**

Btu	British thermal units
СНР	Combined Heat and Power
CME	Coronal Mass Ejection
CNG	Compressed Natural Gas
CO <sub>2</sub>	Carbon Dioxide
DEC & DEP	Duke Energy Carolinas and Duke Energy Progress
DEQ	North Carolina Department of Environmental Quality
E85	Flex Fuel (high percent ethanol)
EA	Energy Assurance
EE	Energy Efficiency
EERS	Energy Efficiency Resource Standard
EI	Energy Infrastructure
EIA	Energy Information Agency
EMC	Electric Membership Cooperative
EMP	Electromagnetic Pulse
EOP	Emergency Operations Plan
EPC	North Carolina Energy Policy Council
EPRI	Electric Power Research Institute
EV	Electric Vehicle
FERC	Federal Energy Regulatory Commission
GDP	Gross Domestic Product
GHG	Greenhouse Gases
IRP	Integrated Resource Plan
KW	Kilowatt
kWh	Kilowatt-hour
MMBtu	Million British Thermal Unit
MW	Megawatt
NCDOT	NC Department of Transportation
NCUC	North Carolina Utilities Commission
NERC	North American Electric Reliability Corporation
NO <sub>X</sub>	Oxides of Nitrogen
<b>O</b> <sub>3</sub>	Ozone
PC	Performance Contracting
PURPA	Federal Public Utilities Regulatory Policy Act of 1978
PV	Photovoltaic
RE	Renewable Energy
REPS	Renewable Energy Portfolio Standard
RNG	Renewable Natural Gas

$SO_2$	Sulfur Dioxide
T&D	Transmission and Distribution
USDA	United States Department of Agriculture
USDOE	United States Department of Energy
USDOI	United States Department of the Interior
USEPA	United States Environmental Protection Agency
USI	North Carolina Utility Savings Initiative
VOCs	Volatile Organic Compounds
WAP	North Carolina Weatherization Assistance Program

## **1. Energy Policy Council Overview**

### **1.1 Overview of the Energy Policy Council**

Under the North Carolina Energy Policy Act of 1975<sup>1</sup>, the General Assembly determined that energy is essential to the health, safety and welfare of the people of this State and to the workings of the State economy. It further recognized that it is in the State's best interest to support the development of a reliable and adequate supply of energy for North Carolina that is secure, stable, and predictable in order to facilitate economic growth, job creation, and expansion of business and industry opportunities. The Act created the Energy Policy Council ("Council") to advise the Governor and the General Assembly about legislation and regulations to protect the environment, advance domestic energy exploration and development, and encourage economic development in North Carolina. The Council's responsibilities include the preparation of comprehensive energy policy that addresses present and future energy needs while positioning North Carolina and the nation towards achieving energy independence.

Members of the Council possess expertise in areas such as: research and policy; the utility industry; environmental management; and a diverse suite of energy resources and delivery practices. The Council also develops contingency and emergency plans to address possible energy shortages in order to protect the public's health, safety, and welfare, and makes recommendations about energy efficiency and conservation programs. The Council is an independent body that is supported by staff in the North Carolina Department of Environmental Quality.

Pursuant to Chapter 113B of the North Carolina General Statutes, the Council's responsibilities include:

- Developing a comprehensive State Energy Policy for the Governor and the General Assembly that addresses energy requirements in the short- (10 years), mid- (25 years), and long-term (50 years) in order to achieve maximum effective management and use of present and future sources of energy.
- Conducting an ongoing assessment of the opportunities and constraints presented by various uses of all forms of energy to facilitate the expansion of domestic energy supplies and to encourage the efficient use of energy.
- Reviewing and coordinating energy-related research, education, and management programs that inform the public, and actively engage in discussions with the federal government to identify opportunities to increase domestic energy supply within North Carolina and its adjacent offshore water.
- Recommending to the Governor and the General Assembly, legislation, rulemaking, and any necessary modifications to energy policy, plans, and programs.

<sup>&</sup>lt;sup>1</sup> North Carolina Energy Policy Act of 1975, North Carolina General Statues § 113B-1, https://www.ncleg.gov/EnactedLegislation/Statutes/HTML/ByChapter/Chapter\_113B.html

- Recommending an energy efficiency program that is designed to protect the public health and safety of the citizens of North Carolina, and considering the conservation of energy through reducing wasteful, inefficient, or uneconomical use of energy resources.
- Developing contingency and emergency plans to protect the public from possible shortages of energy, to be compiled into an emergency energy program.

In order to fulfill its statutory directives, the full Council meets quarterly. The three committees of the Council, which include Energy Infrastructure, Energy Assurance, and Energy Efficiency, meet more frequently to receive information pertinent to their charge and to develop recommendation for the full Council's consideration.

Since the Council convened after the last 2018 Biennial report, full Council meetings were held in 2018 on May 16 and August 15; in 2019 full Council meetings were held on February 20, May 15, August 21 and November 18; and in 2020 the full Council met on February 19 with an upcoming meeting on August 19. The agendas, minutes, and associated presentations and materials from these meetings are available on the <u>Council's Web Page</u>.

### **1.2 Energy Policy Council Members and Committees**

The Council is chaired by the Lieutenant Governor or his designee Steven Walker and supported by 12 additional members appointed according to §113B-3. Together, the Council works to identify and utilize all domestic energy resources in order to ensure a secure, stable, and predictable energy supply and to protect the economy of the State, promote job creation, and expand business and industry opportunities while ensuring the protection and preservation of the State's natural resources, cultural heritage, and quality of life. The Council anticipates that much of the work it will perform going forward will be completed by the committees as described below. Steven Walker (acting for Lt. Governor Forest) serves on each committee but only votes in the case of a tie.

- 1. The Energy Assurance (EA) Committee focuses on: energy supply networks and disruptions; system security (both physical and cyber vulnerabilities); microgrid deployment; distributed generation (small-scale renewable, combined heat and power); alternative fuels; and resiliency in building codes. The members of the EA Committee are:
  - Paul Worley (Chair)
  - Herb Eckerlin
  - John Hardin, acting for Secretary of Commerce Copeland
  - Jenny Kelvington
  - Steven Walker, acting for Lt. Governor Forest
- 2. The Energy Infrastructure (EI) Committee focuses on: utility-scale generation, transmission, and distribution; exploration for and penetration of traditional and renewable energy resources; identifying new energy resources; smart grid technology deployment; and grid modernization. The members of the EI Committee are:
  - Gus Simmons (Chair)

- Bruce Barkley
- Rob Caldwell (former)
- Diane Denton (replacement for Rob Caldwell)
- Rachael Estes
- Steven Walker, acting for Lt. Governor Forest
- 3. The Energy Efficiency (EE) Committee focuses on: life-cycle cost analyses for new and existing development; performance contracting; expansion of existing programs to all sectors; transportation applications; energy efficiency building code adoption; and synergies across State and other programs. The members of the EE Committee are:
  - Scott Tew (Chair)
  - Paolo Carollo
  - Richard Feathers
  - Sushma Masemore, acting for DEQ Secretary Regan
  - Steven Walker, acting for Lt. Governor Forest

### **1.3 Purpose of this Report**

This 2020 biannual report has been prepared by the Council for transmittal to the Governor, the Speaker of the House of Representatives, the President Pro Tempore of the Senate, the Environmental Review Commission, the Joint Legislative Commission on Energy Policy, and the chairman of the Utilities Commission pursuant to § 113B-12. The report contains policy and program recommendations prioritized by the Energy Infrastructure Committee, Energy Assurance Committee, and the Energy Efficiency Committee (Chapter 2). Chapter 3 summarizes key findings and energy landscape discussion that support the committees' recommendations. Chapter 4 provides North Carolina's energy profile statistics including a general overview of the energy resources utilized in the State, projected trends in energy consumption and environmental emissions, demographic data, and economic trends. The chapter concludes with recent legislative and regulatory actions that could shape the state's energy profile in the future.

The 2020 biannual report has undergone a public review process from July 10, 2020 to August 9, 2020 prior to adoption or discussion by the full Energy Policy Council. The Council considered the public comments, discussed, and voted on the final recommendation at its August 19, 2020 joint meeting.

## 2. Energy Policy Council Recommendations

### 2.1 Energy Infrastructure Committee

The Energy Infrastructure (EI) Committee focuses on: electricity generation, transmission, and distribution; exploration for and penetration of traditional and renewable energy resources; identifying new energy resources; smart grid technology deployment; and grid modernization. The EI Committee is chaired by Gus Simmons of Cavanaugh & Associates, P.A., and its members are: Bruce Barkley of Piedmont Natural Gas, Rachael Estes of Apex Clean Energy, Rob Caldwell of Duke Energy and Steven Walker, acting for Lt. Governor Forest.

Following are the EI Committee's recommendations related to energy infrastructure planning, bioenergy, and renewable energy.

#### **Energy Infrastructure Planning**

#### Recommendation #EI 1

Energy providers in North Carolina should continue to invest in their generation, transmission, and distribution infrastructure in order to support future load and economic growth in the State, while providing the highest levels of reliability and customer service in a safe, cost effective manner. North Carolina's legislative and regulatory bodies should provide legislation and policies that support these investments.

#### Recommendation #EI 2

<u>Electric utilities in North Carolina should continue to further reduce carbon dioxide</u> (CO2) emissions and adjust to evolving and innovative technologies in a way that properly reflects reliability and affordability of electric service. The State's legislative and regulatory bodies should continue supporting policies that sustain a balanced generation portfolio mix in a cost-effective and equitable manner. Specific system investments to advance these goals should be addressed in future utility integrated resource plans.

#### Recommendation #EI 3

North Carolina should consider adopting legislation, similar to that recently approved in Tennessee and Arizona, that prevents local governmental entities from banning energy choices. Energy policy should be enacted by the General Assembly and implemented by the North Carolina Utilities Commission. Integrated resource planning, conducted in the best interest of all North Carolina consumers, cannot be optimally accomplished in a fractured, uncoordinated basis that varies by county or municipality.

#### Bioenergy

#### Recommendation #EI 4:

Develop North Carolina's Bioenergy Resources Related to Biogas/Biomethane/Renewable Natural Gas Production. North Carolina holds significant bioenergy production potential to generate biogas. External demand for renewable natural gas (RNG), through policies such as the federal Renewable Fuel Standard and state Low Carbon Fuel Standards, has placed a premium on RNG production, with livestock waste-derived biogas being some of the most valuable. RNG is methane, a potent greenhouse gas same as natural gas. As such, the venting of RNG to the environment through routine operation and transportation activities will pose the similar climate risk as the venting of natural gas. The use of biogas as an energy resource offers a way to achieve state carbon emission reduction targets while simultaneously offering advanced and alternative ways of managing the organic wastes created within our State. The resource can fulfill thermal energy needs as well as be used to create electricity and transportation fuel, all of which offer energy supply resiliency benefits. Further efforts and leadership are needed to develop a cohesive strategy related to in-state biogas and RNG development, including but not limited to standards and policies aimed at cultivating and facilitating the ability of biogas utilization to reach its full potential. An analysis of the economic, social and environmental costs associated with the development of biogas should be conducted to assist with further efforts and leadership. The analysis should address the impact of swine waste-to-energy biogas on the state's air and water quality, a clean energy ranking for biogas as compared to other renewable energy sources, the impact of expanded biogas development on existing legal obligations borne by major biogas producers in the state, and advanced technologies that reduce concerns with existing biogas capture and distribution.<sup>2</sup> The following actions are recommended to further and more comprehensively develop the State's biogas resource potential. They are intended to build upon recommendations and ongoing work stemming from the EPC's 2018 recommendations related to North Carolina's biogas production potential and effects.<sup>3</sup>

<sup>&</sup>lt;sup>2</sup> An analysis is being conducted by Research Triangle Institute (RTI) International in conjunction with Duke University and East Carolina University to quantify biogas opportunities within North Carolina. A preliminary report on the analysis to date was submitted to the Energy Policy Council on August 8, 2020. The report gives the total biogas potential and the costs for development of RNG at single site locations. The costs for multi-farm systems and the analysis of the effects of biogas use on the climate, environment, and other societal impacts will be available when the final report is released in October of 2020. It will also recommend policy measures for biogas development and best uses of biogas.

<sup>&</sup>lt;sup>3</sup> The 2018 Energy Policy Council's report included the following recommendations:

<sup>1.</sup> Developing a bioenergy resource inventory and economic impact analysis related to North Carolina's biogas potential; establish goals for the capture and refining of biogas into renewable natural gas for distribution; and goals for incorporation of biogas-derived natural gas into the State's transportation fuels program for State fleets and public transportation.

<sup>2.</sup> Conducting economic impact analysis including analyses of environmental and community benefits and impacts, for the beneficial and optimum utilization of the State's bioenergy resources.

<sup>3.</sup> Creating a bioenergy resource inventory for North Carolina based on input from industry, regulatory and academic sources that are current and specific to North Carolina.

<sup>4.</sup> Completing and summarizing the results of this work in the 2020 Biennial report of the EPC.

Note that the results of a collaborative research project underway to carry out the 2018 recommendations will be provided via the forthcoming public comment period for the 2020 EPC Biennial Report.

- A. Evaluate and quantify potential economic and environmental benefits related to the capture and commercial use of biogas. In addition to the analysis recommended in the 2018 EPC Report,<sup>4</sup> further analyses should include consideration of options for building biogas production capacity and ways by which the state could facilitate ongoing production and maintenance of production supply chains to maximize economic and environmental benefits. The economic value of incorporating the state's biogas and the renewable natural gas that results from the processing and upgrading of biogas should be determined to better inform its energy resource planning. The economic and environmental benefits of greater incorporation of biogas should be compared with the use of other lower carbon intensity energy resources, as part of efforts to analyze options for implementing the state's clean energy plan. Any such data regarding resource potential, availability and viability of biogas resources as well as other bioenergy resources (as such data become available) should be presented with and alongside other energy resources evaluated by the State in any efforts related to energy resource planning and carbon emission reduction plans and strategies.
- B. Develop a comprehensive and implementable plan to incorporate biogas and renewable natural gas into the State's 2022 energy resource planning. Incorporating results of the State Biogas Analysis recommended in the 2018 EPC Report, the goal of this plan is to implement a renewable natural gas standard or program and associated regulations for the plan's implementation by 2022. An evaluation should be conducted in support of 2022 implementation of the costs and benefits of establishing renewable natural gas goals and requirements necessary for incorporation of such goals into local distribution companies ("gas utilities") that serve North Carolina customers, and options for the establishment of a means for such gas utilities to recover reasonable costs associated with any necessary infrastructure improvements and/or costs associated with incorporating and procuring renewable natural gas derived from in-state resources;
- C. Expand evaluation and development efforts related to biogas associated with the diversion of food waste and other organics from landfills and use of biogas generated from municipal wastewater treatment plants. Building upon knowledge of and progress towards biogas development from animal waste, the state should similarly make progress relative to wastewater treatment plants and diversion of food waste and other organics from landfills. Evaluation should center on available production methods and the costs and net benefits of each method. Particular attention should be given to landfills that currently flare or vent landfill gas and to landfills that service more populated areas of the state. The evaluation should include recommendations for the implementation of a state-supported food waste diversion program, including recommendations for regulatory changes necessary to support such a program, with a

<sup>&</sup>lt;sup>4</sup> NC DEQ Energy Policy Council. (2018) Energy Policy Council Biennial Report. Retrieved from <u>https://files.nc.gov/ncdeq/Energy%20Mineral%20and%20Land%20Resources/Energy/Energy%20Policy%20Council/2018%20E</u> <u>PC%20Biennial%20Report%20-%20FINAL.pdf</u>

#### Attachment A

goal of implementing a statewide food waste diversion program, policies and/or regulations by 2025, to be incorporated into state renewable natural gas standards to be developed by 2022, as recommended in Recommendation B, above.

- D. Develop support programs, such as grant and loan programs, to aid North Carolina's smaller municipalities and smaller farming operations implement systems and processes to produce renewable natural gas from organic wastes, all of which should be incorporated and/or considered in developing the 2022 plan described above; and
- E. Examine the existing North Carolina General Statutes, Rules, and Policies for inappropriate barriers to bioenergy use. The existing North Carolina General Statutes, Rules, and Policies regarding the use and management of conventional fossil-derived energy resources should be examined for applicability and consistency of outcomes as pertains to the incorporation of North Carolina's bioenergy resources generally, biogas, and renewable natural gas resources in particular. The examination will identify policy and regulatory changes that should be enacted by or before 2022 necessary for the development of North Carolina's bioenergy resources as they relate to biogas in particular.

#### **Renewable Energy**

#### Recommendation # EI 5:

Adopt legislation requiring North Carolina's electricity generating utilities to use net-zero emissions energy resources by 2050 similar to those adopted by other states including neighboring states, such as Virginia. The General Assembly should invest in North Carolina's carbon-free future by increasing the deployment of net zero-emission clean energy sources that could provide the State with the least expense generation mix, as the levelized cost of renewables has recently dropped below those of non-renewable forms of energy, like natural gas and coal.<sup>5</sup> The system of the future, as we intend it to be clean, should ensure that it provides reliable power at an affordable cost to all ratepayers. According to a recent study by the Center for Environmental Policy at the University of California, Berkeley, "the United States can achieve 90% clean, carbon-free electricity nationwide by 2035, dependably, at no extra cost to consumers, and without new fossil fuel plants."<sup>6</sup> The EI Committee has not reviewed this study, but it is provided for reference purposes as recommended in the August EPC meeting. The use

<sup>&</sup>lt;sup>5</sup> "Lazard's Levelized Cost of Energy Analysis – Version 12.0", Nov 2018, accessed at https://www.lazard.com/media/450784/lazards-levelized-cost-of-energy-version-120-vfinal.pdf

<sup>&</sup>lt;sup>6</sup> 2035 Report: Plummeting Solar, Wind, and Battery Costs Can Accelerate our Clean Energy Future (The 2035 Report), University of California Berkeley – Goldman School of Public Policy, June 2020, accessed at <u>https://www.2035report.com/?utm\_medium=email&\_hsmi=2&\_hsenc=p2ANqtz-</u>

Fv1XU39cJTj0cTJxa4uVRUm ma6AJoKL2btL3DayzZMcW4o935OB7agNq O7NsYvYbgT6josa5CqpvJn7unoh5w MFg&ut m content=2&utm source=hs email

of clean energy resources has already resulted in significant job and economic growth for the state. Further expansion of homegrown clean energy resource has the potential to put North Carolinians back to work, create significant tax revenue, and invigorate economic activity in both urban and rural parts of the State while preserving our environment for future generations.

### 2.2 Energy Assurance Committee

North Carolina's energy infrastructure, consisting of diversified generating plants, transmission and distribution lines, petroleum pipeline systems, and renewable resources, is susceptible to both natural and man-made occurrences that may result in local or statewide energy emergency events. As stated on the National Association of Energy Officials website, we work to "achieve a robust, secure and reliable energy infrastructure that is also resilient - able to restore services rapidly in the event of any disaster."<sup>7</sup> The Energy Assurance (EA) Committee engages with energy providers and other stakeholders to address energy assurance in the State's electric sector, and its natural gas, petroleum and propane pipelines to consider threats for disruption and any other occurrences or issues that may jeopardize North Carolina's energy supply and public safety.

The EA Committee is chaired by Paul Worley of Mott MacDonald and its members are: Herb Eckerlin of NC State University, Steven Walker from the Lieutenant Governor's Office, Jenny Kelvington from NC State University, and John Hardin representing Secretary Copeland of the NC Department of Commerce. The EA Committee focuses on identifying and planning for potential energy emergency threats, preparing for them and mitigating their impacts. Following are the EA Committee's recommendations.

#### Recommendation #EA 1:

Encourage redundancy in North Carolina's fossil fuel supply chain to mitigate long-term outages (3+ days) by conducting a statewide tabletop exercise for natural gas and motor fuels that addresses fuel supply disruptions, curtailment actions, and adequate storage. We recommend that the North Carolina Department of Environmental Quality's Energy Office collaborate with the North Carolina Department of Public Safety's Division of Emergency Management to develop and execute the exercise. Participants in the tabletop exercise should include energy suppliers, Federal, State and local officials, and other stakeholders. The tabletop exercise (held during calendar year 2020) should help to identify potential fuel redundancy improvement options for North Carolina, including the development of in-state fuel resources.

<sup>&</sup>lt;sup>7</sup> National Association of Energy Officials (NASEO) (2020) *Energy Assurance Planning*. Retrieved February 6, 2020 from <u>https://www.naseo.org/energyassurance/</u>

#### Recommendation #EA 2:

Investigate electric grid reliability and resiliency impacts on North Carolina's economy and citizens. Consideration should be given to the impacts on electric generation providers as they transition from existing coal-fired generation to increased natural gas generation, add renewable generation, provide added security from cyber and physical attacks, and invest in grid modernization to mitigate future interruptions. Two existing initiatives, the (1) E4 Carolinas' and the North Carolina Office of Science, Technology & Innovation's Southeast Innovation Collaborative and (2) a U.S Department of Energy Grant on "Planning an Affordable, Resilient, and Sustainable Grid" in North Carolina, that address grid resilience/reliability may offer insight about this recommendation. The findings of this study should be shared with the North Carolina Climate Change Interagency Council for their consideration in developing resiliency plans specified in the Governor's Executive Order 80.

### 2.3 Energy Efficiency Committee

The Council's Energy Efficiency committee is chaired by Scott Tew of Trane Technologies and its members are: Paolo Carollo of Geocycle, Richard Feathers with the North Carolina Association of Electric Cooperatives, Sushma Masemore representing Secretary Michael Regan of the Department of Environmental Quality, and Steven Walker representing Lt. Governor Forest. The Committee has focused on reducing wasteful and inefficient uses of energy resources through state policy and practice, along with consideration of policies to advance energy efficiency in State-owned buildings, minimize fuel consumption by motor vehicles, and to otherwise maximize efficient use of energy resources in the State.

As its starting point, the Committee assessed which prior Committee recommendations, previously approved by the EPC, had been implemented by either legislative or executive action. The Committee also subsequently reviewed recommendation in the state's new Clean Energy Plan<sup>8</sup> released in October 2019 and the Duke Nicholas Institute's new Energy Efficiency Roadmap<sup>9</sup> released in August 2019.

Following are the EE Committee's decisions on past recommendations and revised slightly to reflect the current state of knowledge.

<sup>&</sup>lt;sup>8</sup> North Carolina Clean Energy Plan – Transitioning to a 21<sup>st</sup> Century Electricity System, Policy and Action Recommendations, North Carolina Department of Environmental Quality, October 2019. Retrieved from <u>https://deq.nc.gov/energy-climate/climate-change/nc-climate-change-interagency-council/climate-change-clean-energy-16</u>

<sup>&</sup>lt;sup>9</sup> North Carolina Energy Efficiency Roadmap, Duke University Nicholas Institute for Environmental Policy Solutions, August 2019, Retrieved from <u>www.nicholasinstitute.duke.edu/publications/north-carolina-energy-efficiency-roadmap</u>

#### Past Recommendations for Reapproval in 2020 [initially approved 11/19/2014]

#### Recommendation #EE 1:

Increase the state buildings energy use reduction goal from 30% to 40% by 2025, thereby potentially saving an additional \$2 billion in reduced utility costs. In 2015, North Carolina agencies and universities achieved the 30% energy use reduction goal established in G.S. §143-64.12. In 2019, the reduction level has essentially remained the same.<sup>10</sup> The proposed increase to 40% percent energy use reduction from the 2002–2003 baseline year will enhance the state's competitiveness for federal grant funding opportunities and encourage further energy savings. These state building energy use reduction goals should be addressed in the 2021 NC Legislative session.

#### Recommendation #EE 2:

Strengthen and support the state's Utility Savings Initiative (USI) for public facilities by providing a 1% pass-through of the annual avoided utility costs realized by the USI program. The USI program has supported state agencies and universities in avoiding \$1.3 billion in utility expenses since the 2002 - 2003 baseline year.<sup>11</sup> To assist state facilities in meeting the proposed 40% percent energy use reduction goal from the 2002 - 2003 baseline year, USI will use the proposed 1% pass-through budget (approximately \$1.14 million) to support training, engineering and technical assistance, outreach, and incentives for energy project investments.

#### Recommendation #EE 3:

Establish a program with state governmental entities to allow utility savings to be reinvested in short duration, rapid payback, and energy conservation measures. Reinvesting energy cost reductions incentivizes state agencies and universities to re-commission buildings, optimize building automation systems, and upgrade equipment. One such measure is to allow state governmental entities flexibility in how to fund EE projects including the ability to carry an EE reserve fund. Another is to allow for annual Office of State Budget and Management (OSBM) increases that reflect known utility rate increases and utilize utility savings realized by state entities to remain available to the agency for additional EE projects.

<sup>&</sup>lt;sup>10</sup> Comprehensive Program to Manage Energy, Water, and Other Utility Use for State Agencies and State Institutions of Higher Learning - Program Update and Energy Data Legislative Report, Department of Environmental Quality, December 1, 2019. Retrieved from

 $<sup>\</sup>label{eq:https://files.nc.gov/ncdeq/Environmental%20Assistance%20and%20Customer%20Service/Utility%20Savings%20Initiative/comprehensive-reports/DEQ-Comprehensive-Energy-Program-Report-2019-12-01.pdf$ 

<sup>&</sup>lt;sup>11</sup> Comprehensive Program to Manage Energy, Water, and Other Utility Use for State Agencies and State Institutions of Higher Learning - Program Update and Energy Data Legislative Report, Department of Environmental Quality, December 1, 2019. Retrieved from

https://files.nc.gov/ncdeq/Environmental%20Assistance%20and%20Customer%20Service/Utility%20Savings%20Initiative/comprehensive-reports/DEQ-Comprehensive-Energy-Program-Report-2019-12-01.pdf

#### Recommendation #EE 4:

<u>Pursue a system of electronic data transfer from utility providers to customer's/owner's data</u> <u>collection and analysis systems with a focus on deploying a system such as the USEPA Portfolio</u> <u>Manager.</u> Accessing electronic utility data will assist state agencies, municipalities, universities, and retail, commercial and industrial institutions to better manage energy and water use and costs and identify the best opportunities for energy savings.

#### Recommendation #EE 5:

Establish a policy that provides for initial and ongoing staff training, resources, and retention to institutionalize the skills needed to maintain state buildings in an energy-efficient manner. This can be accomplished by building on the existing USI structure to create a statewide energy manager program, providing technical support and training to K–12 school districts and community colleges lacking in-house energy management.

#### Recommendation #EE 6:

Require commissioning of all new state buildings to ensure they are brought online in optimal performance, thereby saving taxpayers on long-term costs of building operations. Commissioning a new building adds roughly 0.6% to the total construction cost, but with the energy savings, the payback period can be less than 5 years.

#### 2020 Recommendations by Sector

#### **Public Buildings**

#### Recommendation #EE 7:

Revert from the current bi-annual energy reporting period to an annual energy reporting period for public buildings and institutions under the USI program.

#### Recommendation #EE 8:

Strengthen the USI Public Buildings programs by:

- a. Funding the Energy Management Diploma training.
- Requiring commissioning for North Carolina Connect Bond projects per S.L. 2015-280.
- c. Providing commissioning training using a state commissioning working group.
- d. Exploring expansion of annually reporting utility data to K-12 schools.

#### **Commercial Energy Efficiency**

#### Recommendation #EE 9:

Examine the costs and benefits associated with adopting a minimum requirement for commercial buildings to require third-party commissioning and/or promote training, awareness, and incentives related to improving energy efficiency in the commercial energy sector.

#### Recommendation #EE 10:

Investigate state-level support for consumer financing programs such as on-bill financing, Commercial PACE (C-PACE), and Property Assessed Clean Energy (PACE) financing for both commercial and residential sectors. The legislature should re-authorize the enabling NC renewable energy and energy efficiency legislation, as the sunset for cities and towns is July 1, 2020 and July 1, 2022 for counties.<sup>12,13</sup> The legislature should also consider improvements in the existing legislation by giving local governments the authority to delegate the development and administration of a PACE program to a statewide or regional third-party entity and by easing the requirement for state level approval of local debt.

#### **Residential Energy Efficiency**

#### Recommendation #EE 11:

<u>Support North Carolina Weatherization Assistance Program (WAP) proposals to integrate two</u> <u>new components for greater energy reduction through: (i) improved priority scoring and (ii)</u> <u>measurement & verification practices.</u> One example is to create a unified, standardized waiver for applicant/homeowners that allows energy consumption data to be shared with multiple state agencies. The waiver would enable agencies to market programs in more targeted fashion, measure the efficacy of certain interventions, identify need for follow-up or continued support, and in the aggregate, understand which programs are most effective at reducing energy burden for beneficiaries.

#### Recommendation #EE 12:

<u>Create statewide project management coordination system for delivery of EE, urgent repair, and weatherization programs.</u> North Carolina energy efficiency, urgent repair, and weatherization programs are administered separately by multiple agencies, creating significant inefficiencies,

<sup>&</sup>lt;sup>12</sup> NC Session Law 2009-525 (SB 97), Critical Infrastructure Assessment Changes (2009). Retrieved from https://www.ncleg.gov/Sessions/2009/Bills/Senate/PDF/S97v6.pdf

<sup>&</sup>lt;sup>13</sup> The law allows board of commissioners of a county or a city council to make special assessments against benefited property for the purpose of financing the installation of distributed generation renewable energy sources or energy efficiency improvements that are permanently fixed to residential, commercial, industrial, or other real property. The legislation made changes to critical infrastructure assessment laws to allow for both project debt financing and renewable energy and energy efficiency improvements to be added on as part of existing special assessment laws. In other words, it amends existing general statutes (G.S. 153A sections 210.2 (section 1a), 210.4 (section 1b), 210.7 (project implementation), 160A-239.2 (Section 2 a), 160A-239.4 (section 2b), 160A-239.7 (project implementation), and 159-11 (section 3 of SB97)) that deal with special assessment laws to add RE and EE to the list of approved projects.

#### Recommendation #EE 13:

Research new programs and incentives for improving the energy efficiency of manufactured housing.

#### Recommendation #EE 14:

Assess the costs and benefits of measures intended to encourage builders or owners to exceed code standards, including programs such as Duke Energy Carolina's pending NCUC filing to expand Duke Energy Progress's incentive for new construction built to or above the Energy Conservation Code's High Efficiency Residential Option ("HERO"), or programs offered by electric and natural gas utilities that provide discounts for Energy Star rated homes.

#### Recommendation #EE 15:

<u>Consider the value of initiatives designed to promote the competitive advantage of energy</u> <u>efficient homes</u>, including educating consumers and realtors about metrics to assess residential EE, such as the Home Energy Rating System ("HERS") Index or other energy efficiency ratings.

#### Recommendation #EE 16:

<u>Increase funding to the North Carolina Housing Trust Fund</u>, which has a long history of creating high-quality multi- and single-family affordable housing opportunities for low-income communities. The legislature should provide additional funding to improve energy efficient affordable housing options. By investing in the Housing Trust Fund, the state can meet many challenges of EE in low-income communities while also creating jobs and new economic opportunities that healthy housing provides.

#### **Energy Codes**

#### Recommendation #EE 17:

<u>Monitor developments at the General Assembly, particularly those legislative proposals that</u> <u>support or discourage energy efficiency requirements for buildings and support improvements in</u> <u>the legislative process for building codes.</u> When the North Carolina legislature makes building and energy code changes, the NC Building Code Council (NCBCC) should be given the opportunity to formally review and analyze the proposed changes, especially when they impact energy usage, health, and life safety.

#### Recommendation #EE 18:

Monitor developments at the NCBCC, particularly those that consider balancing issues of cost and policy in advancing energy efficient residential construction because of the benefits to homeowners and renters.

#### Recommendation #EE 19:

<u>Explore whether a return to a code cycle of 3 years</u>, instead of recently-adopted change to a 6-year cycle, would be unduly burdensome from a regulatory perspective in light of the potential benefits to more frequent consideration of code provisions.

#### Recommendation #EE 20:

Improve the NCBCC by adding energy efficiency expertise to the Council's makeup, increasing the EE education of all existing members and establishing new actionable goals that prioritize EE in North Carolina's current and future building codes. One additional energy expert to represent the EE, RE and EV markets should be added to the Council's makeup.

#### Recommendation #EE 21:

Establish a defined pathway to net-zero energy ready targets for new buildings by 2042 by considering costs and benefits. North Carolina's most current residential and commercial energy codes most closely follow the 2012 International Energy Conservation Code. The latest energy codes are between 1–2 percent more energy efficient than the prior 2012 North Carolina Energy Conservation Code. The EE Roadmap contains several elements for a pathway to net-zero energy ready new buildings that should be considered, including code updates or shorter code cycles to ensure a closer alignment to national and international standards.

#### **Codes: Electric Vehicles**

#### Recommendation #EE 22:

<u>Support the burgeoning electric vehicle (EV) industry in the transportation sector of the North</u> <u>Carolina economy.</u> The additional energy expert referred to in Recommendation #EE 20 will also represent the EV market. The Council encourages the state to adopt measures and implement programs that (i) promote electric vehicle adoption, (ii) increase the availability and public's knowledge of electric vehicles, and (iii) ease the transition to an electrified transportation economy for all North Carolinians.<sup>14</sup> The Council recommends consideration, by elected officials and regulatory agencies, of measures intended to address perceived barriers to EV deployment, including examples such as:

<sup>&</sup>lt;sup>14</sup> During the August EPC meeting, a Council member noted that battery EVs do not appear to be more fuel efficient over their lifecycle than modern Internal Combustion Engine (ICE) vehicles that are similarly equipped and asked the EE Committee Chair to evaluate the efficiency of battery EVs. The Committee Chair agreed to look into the matter.

- a. Residential building codes for the feasibility of required or recommended pre-wiring for Level 2 EV charging.
- b. Commercial building codes for the feasibility of requiring or recommending that parking lot construction is EV Ready, and identification of what constitutes "EV Ready."
- c. Americans with Disabilities Act guidelines for EV charging stations.
- d. A standardized and streamlined processing for permitting new construction that incorporates EV Ready infrastructure.
- e. Local government authorization to establish codes that encourage EV ready construction.

#### **Industrial Energy Efficiency**

#### Recommendation #EE 23:

Consider measures intended to encourage adoption of prevailing energy efficiency technology in industrial settings. Possible areas to consider would include the following:

- a. Lighting upgrades from less efficient technology to more efficient Light Emitting Diodes (LED)
- b. Use of occupancy sensors in lightly used areas to automate efficiency
- c. Transition to air compression technologies with variable frequency drives (VFD) and use of the correct size compressor for the right application (i.e., small units at night during lower demand).
- d. Lower compressor pressure settings, use of metered storage for high intermittent use applications
- e. Ensuring industrial boilers are properly maintained and served including proper insulation of steam/hot water lines

#### Recommendation #EE 24:

<u>Conduct an analysis of the costs and benefits of using electrification to reduce energy burden and greenhouse gas emissions</u> in consumer end-use sectors in NC, such as in homes, buildings, transportation, industrial and agricultural operations and initiate an analysis of the costs and benefits of electrification of these end-use sectors.

#### Recommendation #EE 25:

<u>Identify and create opportunities to engage industrial firms to design energy efficiency programs</u> <u>for industrial application</u> that would improve the number of industrial customers' participation in the electric utility programs adopted pursuant to the state Renewable Energy and Energy Efficiency Portfolio Standard (REPS).

#### Recommendation #EE 26:

Further evaluate opportunities that would expand Combined Heat and Power (CHP) deployment for both industrial and large commercial and public buildings.

#### **Transportation Efficiency**

#### Recommendation #EE 27:

Investigate potential for improved traffic flow strategies and best practices implemented in other states, such as traffic circles.

- a. Support NC Department of Transportation (NCDOT) and other stakeholders to provide knowledge and training for community planners who must plan for increasing population in both large urban areas and small rural communities. In many areas, the lack of planning to address population demands impedes efficient traffic infrastructure.
- b. Focus efforts on education, performance assessment, and the provision of knowledge and global benchmarking tools available to local and regional planners and leaders to better inform their decision-making. Investigate and evaluate tools and policies at the State level that allow city planners to assess and improve the efficiency of traffic systems, and more importantly, to gain knowledge of possible options with high return for investment that can be used to fund future projects.

#### Recommendation #EE 28:

<u>Evaluate options for establishing targets for transitioning public transit, private and fleet</u> <u>transportation, and other modes of transport</u> to higher utilization of alternative fuels, including conversion of and engine rebuild for school buses and other vehicles.

#### Recommendation #EE 29:

<u>Create and implement standardized highway and wayfinding language for alternative fuel</u> <u>stations, chargers, and associated infrastructure.</u>

#### Recommendation #EE 30:

Evaluate the feasibility of on-road alternative fuel vehicles incentives, such as utilization of high-occupancy vehicle (HOV) lanes.

#### Recommendation #EE 31:

<u>Collective recognition that EV adoption in the State will not happen in a vacuum and the impacts</u> of such a paradigm shift are far-reaching. Opportunities to shape EV adoption in North Carolina will hinge on:

- How EV corridors of the State are publicized, marketed, and managed.
- Whether the State establishes an EV adoption / EV charging infrastructure goal.
- How the State leads-by-example in terms of its motor fleet EV purchases.
- The State's position on allowing private power supply for EV charging at public facilities.
- How the State manages and assesses its impacts to the electric power grid and the GHG roadmap.

#### **Education, Data, and Tools**

#### Recommendation #EE 32:

Increase energy efficiency education and career awareness in K–12 and Community Colleges. Curate and produce a series of EE "toolkits" containing sector-specific EE education and outreach material, scripts, presentations, and activities that would reside on one portal website with links to other materials as appropriate. In partnership with ApprenticeshipNC, create an EE apprenticeship program to include apprenticeships and pre-apprenticeships for NC workers with industry partners and organizations, and "career awareness" programs in K–12 settings.

#### Recommendation #EE 33:

Establish an online data repository for energy efficiency metrics including energy use, energy savings and types of EE measures implemented. Present information in an online database that enables users to download aggregated energy use and savings data. After demonstrating the utility of the database in tracking progress across the state, expand it to include voluntary reporting from new entities.

The Council is aware of the docket opened by the North Carolina Utilities Commission (NCUC) to consider the subject of electronic data transfer and customer access to data usage. The Council intends to monitor the progress of these discussions, and the extent to which measures adopted by the Commission support increased energy efficiency achievable by utility customers.

#### **Statewide Policy and Planning**

#### Recommendation #EE 34:

<u>Support analysis of carbon-reduction and clean energy policies that best achieve statewide GHG emission reductions, electricity affordability, and grid reliability.</u> These policy designs should consist of strategies such as accelerated coal retirements, market-based carbon reduction programs, clean energy policies, such as an updated REPS, clean energy standard, and Energy Efficiency Resources Standard (EERS) or a combination of these strategies.

#### Recommendation #EE 35:

Establish minimum energy efficiency goals within the current REPS program. Beginning in 2021, the legislature should consider incorporating a 25 percent minimum, up to 40 percent maximum EE contribution to the REPS goal for investor owned utilities, subject to cost-effectiveness screens.

#### Recommendation #EE 36:

Evaluate the creation of a NC Clean Energy Fund to issue loans, provide credit enhancements, and invest in clean energy and EE projects, to the benefit of NC businesses, congregations, nonprofits, and consumers.

#### Recommendation #EE 37:

<u>NCUC should commence a study on EE cost-effectiveness testing and select a consultant to</u> <u>analyze opportunities to improve EE program participation using current or new cost-</u> <u>effectiveness testing regulations and protocols</u>, including the National Standard Practice Manual (NSPM). The study would include valuation of non-energy benefits in EE investments and NCUC would develop methodology to calculate benefits to public health (via air and water quality), economic development, environmental health (GHG emission reduction, air and water quality), and increased property value and reduced tenant turnover for EE investments at the utility scale and at the building level.

## 3. Committee Updates

### **3.1 Energy Infrastructure Committee**

#### **Energy Resource Planning**

North Carolina's energy infrastructure includes systems for electric power generation, transmission and distribution, and fuel distribution. The State depends on this infrastructure for its commerce and the support of its citizens, and must assure that it is robust, reliable and resilient both now and in the future. The infrastructure's inter-dependencies require each system to operate individually while supporting each other as a single unit similar to the fingers on one's hand.

The electric infrastructure generates energy from various sources (fossil fuel, nuclear and renewables) and transports power through its grid throughout its system of transmission and distribution lines. Electric utilities in North Carolina should continue to invest in their generation, transmission, and distribution infrastructure in order to support future load and economic growth in the State, while providing the highest levels of reliability and customer service in a safe, cost effective manner.

Since infrastructure is vital to a clean energy transformation, North Carolina's legislative and regulatory bodies should enact legislation, policies, and rules that support investments in maintaining electric utility's reliability, resilience and affordability. For example, the retirement of coal units will require investment in both replacement generation and transmission and distribution infrastructure to integrate higher percentages of distributed energy resources (solar, wind, energy storage) and to prevent line congestion. Distribution grid upgrades are necessary to leverage behind-the-meter energy technologies such as home battery storage and electric vehicles. Policies must explicitly incent grid upgrades and address barriers to transmission expansion.

Electric utilities in North Carolina should continue to further reduce CO<sub>2</sub> emissions and adjust to evolving and innovative technologies in a way that properly reflects reliability and affordability of electric service. Policies must ensure that energy remains reliable and affordable for customers, and that all North Carolinians will benefit from the energy transformation. Energy reliability is vital to the state's economic health and growth. As the energy system is transformed, state policy should ensure that reliability is not compromised. The pace and cost of energy transformation must not leave anyone behind or disadvantage low-income households who spend a larger percentage of their income on energy bills. The state should develop policies that achieve emissions reductions in a cost-effective and equitable manner.

Furthermore, using legislations adopted in Tennessee and Arizona as examples, local governmental entities should not ban customer energy choices. The North Carolina General Assembly should not allow local governmental entities to make such decisions, thereby depriving citizens of the ability to select their energy source. Integrated planning conducted in

the best interest of all North Carolina consumers cannot be optimally accomplished in a fractured, uncoordinated basis that varies by county or municipality. The Tennessee statute includes the following directive: "A political subdivision of this state shall not adopt a policy that prohibits, or has the effect of prohibiting, the connection or reconnection of a utility service based upon the type or source of energy to be delivered to an individual customer."

#### **Bioenergy Resources Related to Biogas/Biomethane/Renewable Natural Gas Production**

North Carolina possesses significant bioenergy production potential, arguably the greatest of which is its biogas production capacity. Biogas, also referred to as biomethane, is produced during the breakdown of organic waste in oxygen-starved environments. The biogas released during this process is comprised of a mixture of approximately 60% methane and 40% carbon dioxide, which can be used to power small engines capable of running on raw biogas to produce electricity or can be refined into renewable natural gas (RNG), which can be used interchangeably with, and as a renewable substitute for, fossil-derived natural gas.

Biogas is particularly important for controlling greenhouse gas (GHG) emissions and meeting carbon reduction goals because its capture avoids the release of GHGs that would otherwise occur during the breakdown of organic waste and other organic matter. Its use as a substitute for natural gas helps to avoid emissions associated with conventional natural gas use, typically supplied by hydraulic fracturing or fracking methods. Hence, if better utilized, biogas can help North Carolina meet greenhouse gas emission reduction goals while relying on an in-state renewable energy resource.

## A. Continue and advance the evaluation and quantification of economic and environmental benefits related to the capture and commercial use of biogas.

The use of bioenergy (biomass<sup>15</sup>, biofuels<sup>16</sup>, and biogas<sup>17</sup>) in North Carolina represents a real and consequential opportunity for the state to convert existing under-valued or low-value organic resources into increased economic prosperity for rural areas. North Carolina consumes about 2.6% of the total energy consumed in the nation, ranking 12th within the residential, commercial, industrial, and transportation sectors. The state relies heavily on imported fuel and energy sources; 74% of the state's annual consumption is imported.<sup>18</sup> The use of biogas will also reduce our State's reliance on conventional fossil-derived fuels, which at present must all be purchased

<sup>&</sup>lt;sup>15</sup> Biomass is derived from plant-based materials such as crop wastes, purpose-grown grasses and woody energy crops, poultry litter, and forestry residues.

<sup>&</sup>lt;sup>16</sup> Biofuels refers to bio-alcohols, such as ethanol, derived from the fermentation of crops rich in sugars and starches, biodiesel, derived from oil-producing crops, or bio-oils, derived from pyrolysis of woody biomass. Liquid biofuels are commonly used in place of, or blended with existing liquid petroleum fuels, such as gasoline and diesel.

<sup>&</sup>lt;sup>17</sup> Biogas, sometimes referred to as biomethane, which can be purified to renewable natural gas ("RNG"), is a fuel in a gaseous form typically derived from the anaerobic digestion of organics, most commonly waste organics.

<sup>&</sup>lt;sup>18</sup> U.S. States Profiles and Energy Estimates, U.S. Energy Information Administration, 2017. Retrieved from <u>https://www.eia.gov/state/seds/data.php?incfile=/state/seds/sep\_fuel/html/fuel\_te.html&sid=US</u>.

from suppliers out of state, representing a large export of wealth from our State's economy. A reduction in North Carolina's reliance on fossil-derived fuels will result in a reduction in the carbon emissions associated with the state's energy sector, as well as other constituents that result from the combustion of fossil fuels.

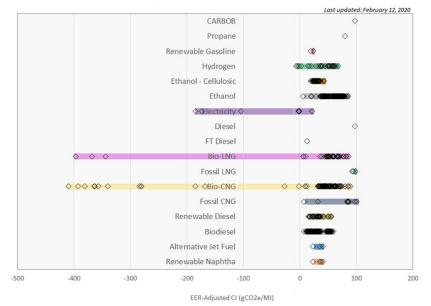
The opportunities and benefits from increased incorporation of bioenergy, and particularly biogas, into our State's energy profile make it crucial for stakeholders and policy makers to actively pursue its development and the policies necessary to support such development. Continued evaluation and quantification of environmental benefits related to the capture and commercial use of biogas should also be supported.<sup>19</sup>

Bioenergy derived from often undervalued and underutilized or wasted organic materials is typically used to create heat and electricity via combustion, in manner similar to, but in place of, conventional fossil-derived fuels, such as coal and geologically-derived natural gas. Waste organics typically include such materials as animal manures, poultry litter, food waste, forestry harvesting residues, crop residues, and biosolids created at municipal wastewater treatment facilities. Under typical conditions and management practices, these organic materials naturally decompose, releasing biogas or biomethane, which is comprised of methane and carbon dioxide, into the atmosphere. Emissions from the natural decomposition of organics represents a substantial source of North Carolina's total carbon emissions.

Capturing and repurposing biomethane naturally emitted from the decomposition of wasted or underutilized organic resources to satisfy current and future energy needs provides (1) a reduction in the existing carbon emissions from the natural decomposition of these wastes, and (2) a reduction in carbon emissions through the displacement of conventional energy fuels, like coal and geologic natural gas, when used as a replacement fuel. An added advantage of biogas development is that income from biogas sales may help to offset the cost of further improvements to waste management systems. Considering that the state has the capacity to produce 105 billion cubic feet per year (63 trillion Btu/year)<sup>20</sup> of biogas, and the follow-on economic and environmental benefits of biogas development, it is important for biogas potential to be properly represented in the state's energy and greenhouse gas emission reduction plans.

<sup>&</sup>lt;sup>19</sup> Stakeholders have expressed concerns over air and water pollution from swine operations' use of biogas technologies that rely on lagoons and sprayfield waste management systems. Pollution to waterways, odors, and public health concerns for nearby and downstream communities, including those felt disproportionately by minority populations, are the reasons for opposition to biogas production from swine operations. Anaerobic digesters with methane capture coupled with energy recovery is an effective management system that allows additional add-on treatment systems to further reduce pollutants of concern to local communities. Management systems and add-on treatment technologies to address nutrient loading, odor, and pathogens that reduce methane emissions and risks to nearby ecosystems and communities should be supported with (1) demonstration projects, (2) dedicated funding mechanisms to enable farms to add any necessary technologies, (3) appropriate policy mechanisms, and (4) meaningful involvement of affected community on matters related to equity, biogas production and transport of waste and biogas.

<sup>&</sup>lt;sup>20</sup> East Carolina University Biogas Inventory Assessment, 2020.



Carbon Intensity Values of Current Certified Pathways (2020)




Figure 3-1, above, illustrates the comparative carbon intensity of various energy fuels. Note "Bio-CNG" (biomethane, as compressed natural gas replacement; also known as renewable natural gas) has the most negative comparative score, indicating significant carbon emissions reduction realized as compared to other energy fuels from both traditional and renewable resources.

Thus, the use of bioenergy resources related to biogas to displace the current use of fossilderived fuels should be carefully considered in economic terms and with respect to net environmental benefits, including but not limited to air emissions reduction and water quality improvements, all of which should be quantified to inform the efficient and cost-effective achievement of reductions in the state's total carbon emissions. Pursuant to the 2018 EPC recommendations, an analysis (the results of which are expected to be publicly available by the fall of 2020) was conducted to more accurately identify the extent of North Carolina's biogas resources and their feedstocks.

#### B. Develop a comprehensive plan to incorporate biogas, and renewable natural gas into the State's energy resource planning, implementing a renewable natural gas standards program and applicable regulations by 2022.

In addition to the potential environmental benefits derived from greater incorporation of bioenergy, particularly derived from undervalued or underutilized organic materials, into North Carolina's energy portfolio, the direct export and sales of renewable natural gas to consumers

<sup>&</sup>lt;sup>21</sup> LCFS Pathway Certified Carbon Intensities, California Air Resources Board. <u>https://ww2.arb.ca.gov/resources/documents/lcfs-pathway-certified-carbon-intensities.</u>

across the U.S. has the potential to stimulate economic gain for North Carolina. As companies, businesses and nonprofit institutions strive to improve their corporate sustainability programs in response to growing consumer demands for improved sustainability and climate neutrality, North Carolina is well-positioned to provide bioenergy resources in the form of biogas and renewable natural gas in particular to aid those entities in meeting such goals.

Consumer sustainability demands are already guiding programs for many of North Carolina's manufacturers and suppliers of consumer goods, who are turning to both the utilities that serve them and open markets for additional sources of renewable energy to fuel their operations. Many manufacturers, processors, and suppliers need renewable fuels to generate heat in addition to electricity, and therefore, have thermal energy needs that cannot be addressed through utility-scale solar and wind turbines. Additionally, renewable natural gas provides an alternative to imported natural gas that is subject to volatility in gas prices and interstate infrastructure capacity limitations.

Increased development of North Carolina's biogas resources also can provide our existing manufacturers (particularly in rural parts of the state) with renewable fuels to sustain their ability to meet customer demands, attract new businesses seeking such resources, and provide for the export and sale of renewable energy to other states and their customers. Currently, North Carolina purchases all<sup>22</sup> conventional energy fuels from out of state suppliers. A few facilities in North Carolina are currently producing renewable electricity by combusting bioenergy-derived resources: CPI USA Southport, 85 MW; Craven County Wood Energy New Bern, 50 MW; Capital Power Corp. Roxboro, 67.5 MW), and two renewable natural gas facilities (i.e., Optima KV and Optima, TH) are in operation. It is worth noting that a few additional projects (i.e., C2e Renewables NC, BF Grady Road RNG, Upper Piedmont Renewables, Catawba Biogas RNG (which uses poultry litter), Union County Green Energy and Wilson County Green Energy RNG projects, NCRP-Lumberton 22 MW capacity) are in the planning stages at the time of the writing of this report. The Loyd Ray Farms system, a project between Duke University and Duke Energy, has been collecting biogas in an anaerobic digester since 2011, which is used to power an on-farm 65 KW microturbine while Butler Farms has been generating electricity to power an 180 KW on-farm gen-set.

In response to such market demands by businesses and manufacturers, several states in the U.S. have either proposed or adopted laws to support the expansion of their state's renewable natural gas production and transmission capabilities, include biogas in their state renewable energy plans, or have approved or are considering requests from state natural gas utilities to interconnect RNG and/or offer RNG products to their customers. As an example, Table 3-1 below offers a list of states who are leading on renewable natural gas development and the corresponding standards, programs and/or proposals relevant to each.

<sup>&</sup>lt;sup>22</sup> U.S. Energy Information Administration. (2019) *North Carolina State Profile Analysis*. Retrieved from <u>https://www.eia.gov/state/analysis.php?sid=NC</u>

	Table 5-1. State KNG Development-Kelated Efforts-
NV	NV PUC required to adopt regulations allowing public utility resale purchasers of natural gas to purchase RNG and recover reasonable costs associated with RNG acquisition.
со	Introduced SB 20-150 to implement cost recovery for expansion of infrastructure supporting "the further incorporation of RNG", plus requirement to include RNG targets.
VT	VT PUC approved an RNG program in 2017; <sup>24</sup> Vermont includes Farm, Non-Farm and Landfill-generated biogas in its Comprehensive Energy Plan and supports incentives for farm-derived biogas, incl. Green Mountain Power's Cow Power program, Vermont's Clean Energy Development Fund, plus USDA programs; in 2010, the Vermont legislature allowed existing farm methane projects into the Standard Offer program and released all farm methane projects from the Standard Offer's kW capacity cap. <sup>25</sup>
ME	Maine's REPS (M.R.S. 35-A §3210) recognizes "anaerobic digestion of by-products of waste from animals or agricultural crops, food or vegetative material, algae or organic refuse" as a "renewable capacity resource" and compliance instrument.
WA	HB 2580 encourages RNG expansion through tax incentives and an inventory of potential RNG supply and associated costs, voluntary gas quality standards for injecting RNG into the natural gas system, and additional measures to promote RNG use. <sup>26</sup>
OR	<u>SB 98</u> , a RNG portfolio standard, requires new portfolio targets for RNG by OR's natural gas utilities and directs OR PUC to create cost recovery mechanisms for recovery of RNG-related investments; RNG targets set from 5% in 2020-24 to 30% by 2045-50. <sup>27</sup>
ОК	HB3970 introduced in OK State Legislature early 2020 that directs state PUC to promulgate rules for incremental goals for increasing RNG in overall gas supply. <sup>28</sup>
CA	Implemented various regulations to include RNG as part of a broader GHG reduction strategy, incl. Low Carbon Fuel Standard (LCFS) and GHG cap-and-trade program. <sup>29</sup>
СТ	Bill introduced in 2018 to "define RNG, create a renewable portfolio standard and procurement process for RNG, to require the Public Utilities Regulatory Authority to establish a quality standard for RNG and to require the procurement of electricity generated from a biomass facility by electric distribution companies."
NY	Northeast Gas Assn and GTI issued an RNG Interconnect Guide for NY in Aug. 2019 <sup>30</sup>

 Table 3-1. State RNG Development-Related Efforts<sup>23</sup>

<sup>&</sup>lt;sup>23</sup> In addition, Michigan's PUC has approved a DTE program to sell RNG offsets.

<sup>&</sup>lt;sup>24</sup> Vermont Gas Systems, Inc.; the PUC and Vermont's Department of Public Service must assess VGS' RNG program annually, with a comprehensive review of its effectiveness every 3 years "to ensure appropriate progress toward Vermont's Comprehensive Energy Plan goal of meeting 90% of Vermont's energy needs via renewables. See <a href="https://vtdigger.org/2017/09/07/vermont-public-utility-commission-approves-renewable-natural-gas-program-vermont-gas-customers/">https://vtdigger.org/2017/09/07/vermont-</a> public-utility-commission-approves-renewable-natural-gas-program-vermont-gas-customers/.

<sup>&</sup>lt;sup>25</sup> See VT Comprehensive Energy Plan 2016 at 369, available at <u>https://outside.vermont.gov/sov/webservices/Shared%20Documents/2016CEP\_Final.pdf</u>.

<sup>&</sup>lt;sup>26</sup> <u>https://www.ngvamerica.org/2018/03/22/washington-gov-jay-inslee-signs-renewable-natural-gas-bill-law/.</u>

<sup>&</sup>lt;sup>27</sup> <u>https://www.natlawreview.com/article/oregon-adopts-renewable-natural-gas-portfolio-standards.</u>

<sup>&</sup>lt;sup>28</sup> <u>http://www.oklegislature.gov/BillInfo.aspx?Bill=hb3970&Session=2000</u>.

<sup>&</sup>lt;sup>29</sup> https://www.mjbradley.com/sites/default/files/MJB%26A\_RNG\_Final.pdf.

<sup>&</sup>lt;sup>30</sup> <u>https://www.northeastgas.org/pdf/nga\_gti\_interconnect\_0919.pdf</u>.

MN PUC considering interconnection request from CenterPoint Energy to acceptMNMinnesota-produced RNG into its distribution system.<sup>31</sup>

Given North Carolina's substantial and yet-to-be developed renewable natural gas resources, North Carolina should adopt similar supportive measures to promote the efficient and beneficial use of its renewable biogas resources and promote the economic gains and other benefits afforded to North Carolina businesses and communities through increased biogas resource development.

Recommendations in support of the development of a comprehensive and implementable plan for biogas utilization should include: Evaluation of the costs and benefits of establishing renewable natural gas goals, requirements necessary for incorporation of such goals into local distribution companies ("gas utilities") service offerings, and options for cost recovery by gas utilities for reasonable expenditures associated with any necessary infrastructure improvements and/or costs associated with incorporating and procuring renewable natural gas derived from instate resources.

# C. Expand evaluation and development of biogas resource utilization to include the diversion of food waste and other organics from landfills and beneficial use of biogas generated by municipal wastewater treatment plants.

The EPA Landfill Methane Outreach Program (LMOP) lists 123 active landfills serving North Carolina, with 31 active landfill gas systems and 11 candidate landfills. LMOP estimates that more than 84 MW of electricity-generating potential is being utilized from landfills in North Carolina. Three of the North Carolina landfills are designated to produce renewable natural gas<sup>32</sup>, six are designated to provide landfill gas directly to a consumer for heat or off-grid use, and the remaining 22 are producing electricity. All other landfills without a current or planned landfill gas utilization project represent great opportunity for further development of bioenergy resources within North Carolina.

As all of these landfills generate methane, the collection and use of landfill gas to generate energy results in environmental benefits as well as emissions of carbon greenhouse gases, especially for those landfills currently emitting gas to the atmosphere or which simply flare their landfill gas. Capturing and reusing landfill gas in this manner reduces emissions of methane (a potent greenhouse gas), non-methane volatile organic compounds regulated by the U.S. EPA, and leachate production. The biogas potential from all open landfills in the state is estimated to be ~12 billion cubic feet/year.

<sup>&</sup>lt;sup>31</sup> <u>https://www.brainerddispatch.com/business/energy-and-mining/6273802-CenterPoint-proposes-renewable-natural-gas-service-in-Minnesota</u>.

<sup>&</sup>lt;sup>32</sup> At least two (2) additional landfill gas to pipeline renewable natural gas projects have been approved for interconnection through the North Carolina Utilities Commission but are yet to be constructed.

In addition to harvesting the landfill gas that is presently being produced from the state's landfills, which will likely yield appreciable biogas for thirty years, systems and programs should be implemented to separate organic waste from other solid waste materials prior to landfilling. Once separated, the organic waste should be redirected to anaerobic digesters. Materials could be redirected to existing municipal wastewater plants or to merchant digesters, such as the BioGas Corp food waste digester in Charlotte, North Carolina.

The U.S. EPA estimates, on average, that organic waste removal and recycling via energy harvesting digester systems can reduce the amount of waste landfilled each year by 20% to 40% (by volume). By reducing landfill inputs, the life of existing landfills can be appreciably extended, as space once used to accept organic wastes can be reserved for disposal of non-recyclable and/or inorganic wastes. Such an approach leverages existing assets in our State, defers the costly process of siting, permitting, and constructing new landfills by extending the life of the landfill, and protects land from development – all while supplying renewable and reliable energy fuels for use in the State. Five states – namely, California, Connecticut, Massachusetts, Rhode Island, and Vermont – have adopted laws to require producers of organic food wastes of a certain amount and greater (typically, 1 ton per week or more) to divert those organics to an alternate management facility instead of a landfill.<sup>33</sup> In these states, several merchant digester facilities have been constructed, providing biogas for electricity generation and increasing landfill life in those states.

North Carolina has already recognized the value of organics diversion through previous enactment of a ban on landfilling yard debris. An analysis of organic waste from the top eight industrial food production sectors has suggested that more than 850,000 tons per year of industrial food waste including fats, oils and grease (FOG) could be available for anaerobic digestion in the state. Biogas production from these industrial sectors could be a promising and impactful start for a food diversion program.

Given the environmental and economic benefits related to the increased incorporation of bioenergy – and namely biogas – resources from landfills into the state's energy profile and considering existing landfill biogas resource potential, North Carolina is well positioned to realize diverse economic gains and environmental benefits through the diversion of food waste and organics from landfills.

#### D. Develop support programs, such as grant and loan programs, to aid North Carolina's smaller municipalities and smaller farming operations in implementing

<sup>&</sup>lt;sup>33</sup> E. Broad Leib, K. Sandson, L. Macaluso and C. Mansell, BioCycle Connect, "Organic Waste Bans and Recycling Laws to Tackle Food Waste", Sept. 2018 at <u>https://www.biocycle.net/2018/09/11/organic-waste-bans-recycling-laws-tackle-food-waste/</u>. In addition, at least six municipalities across the U.S. have enacted similar food diversion requirements, including Austin, TX; Boulder, CO; New York City; San Francisco, CA; Seattle, WA; and Portland, OR. Id.; see also Harvard Law School Food Law & Policy Clinic and Center for EcoTechnology, *Bans and Beyond: Designing and Implementing Organic Waste Bans and Mandatory Organics Recycling Laws*, July 2019 at <u>https://www.chlpi.org/wp-content/uploads/2013/12/Organic-Waste-</u> Bans FINAL-compressed.pdf.

# systems and processes to produce renewable natural gas from organic wastes for the 2022 plan.

While North Carolina has rich bioenergy resources with respect to biogas, those resources are widely distributed across the state from feedstocks produced on small farms, small communities and towns, food producers and processors, and other facilities that manage organics, such as wastewater treatment plants. Often, the costs associated with utility interconnection are among the greatest barriers to market participation, aside from the economies of scale that help larger projects justify investments in biogas generating technology and equipment. To address these barriers, North Carolina should explore and develop grant and loan programs to support market participation by smaller contributors who, collectively, provide the greater pool of biogas resources available to the state.

# E. Examine existing General Statutes, Rules, and Policies regarding, affecting, and/or creating barriers to the use of bioenergy resources.

Many of the current policies, rules, and regulations regarding the combustion of energy fuels were adopted by the State over forty years ago, at a time when little thought was given to managing the carbon emissions associated with the use of fossil fuels, while the potential use of bioenergy resources, including but not limited to biogas, for supplying our state's energy needs was altogether overlooked. As such, many of the state's environmental policies and regulations were created to manage emissions from fossil-derived fuels, and may be inequitable, if not inapplicable, relative to the use of bioenergy fuels stemming from our state's rich biogas resources. As our state currently imports all fossil fuels from out of state suppliers, we import a significant amount of emission-creating materials. To support our current needs and to support a growing population and manufacturing sector, we continue to invest in expensive infrastructure projects to bring in out-of-state energy resources to serve our in-state markets.

Alternately, repurposing North Carolina's undervalued or wasted organic resources diversifies our energy portfolio, reduces reliance on out-of-state suppliers, and reduces existing in-state emissions, as well as displaces the use of imported fossil fuels which, in turn, further reduces the state's emissions. As such, the policies, rules, and regulations that govern or impact the use of the state's bioenergy resources, and specifically its biogas and renewable natural gas resources, should be examined for consistency with the intent and benefits of using this rich in-state resource. This examination should identify policy and regulatory changes that should be enacted by 2022 capable of fully supporting the development of North Carolina's biogas resources.

### **Clean Energy**

North Carolina should invest in the State's carbon-free future. 2019 was the second hottest year on record, second only to 2016, which was the hottest on record. Even more alarming, the five hottest years on record have all occurred in the last five years.<sup>34</sup> In 2018, the Intergovernmental Panel on Climate Change (IPCC) reported that we only have until 2030 to make drastic changes

<sup>&</sup>lt;sup>34</sup> Copernicus: <u>https://climate.copernicus.eu/copernicus-2019-was-second-warmest-year-and-last-five-years-were-warmest-record</u>

in CO2 emission reductions to limit global warming to 1.5 degrees Celsius before seeing irreversible damage, including loss of entire ecosystems.<sup>35</sup> As zero-emitting generation sources, renewable energy will play a critical role in reducing CO2 emissions and ultimately curbing climate change.

While zero-emission renewable energy will serve a vital role in the decarbonization of the global economy, it is also a safe and highly cost-effective form of energy. While non-renewable energy sources are subject to capital investments plus ongoing fuel costs, wind and solar have no fuel costs. The sun and wind are free, so renewables are not as sensitive to price spikes in the market caused by changes in fuel costs. Therefore, solar and wind projects when paired with battery storage and other clean energy technologies, can provide consumers with a predictable and low-cost energy source in the near future.

In 2007, North Carolina became a pioneer in the Southeast as the first state in the region to pass a renewable energy portfolio standard (REPS). The goal was to procure 12.5% of generation from renewable sources by 2021. It is now 2020, and the state has failed to increase this goal despite the urgency of climate mitigation. Today 30 states have such standards and all but two of them (Wisconsin and Ohio) are higher than NC's, with standards ranging from 10% to 100%.<sup>36</sup> The states with the strongest targets represent 47% of the U.S. residential electricity customers, as shown in the figure below.

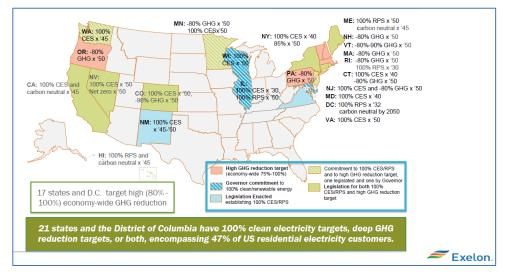


Figure 3-2. States with 100% Clean Electricity Standards, 100% RPS, or High GHG Reduction Targets

Governor Roy Cooper issued Executive Order 80 to help accelerate North Carolina's commitment to reduce CO2 emissions by transitioning to a clean energy economy.<sup>37</sup> Out of this

<sup>&</sup>lt;sup>35</sup> Global Warming of 1.5 degrees Celsius <u>https://www.ipcc.ch/sr15/</u>

<sup>&</sup>lt;sup>36</sup> National Conference of State Legislatures. (2019). State Renewable Portfolio Standards and Goals. Retrieved from <a href="http://www.ncsl.org/research/energy/renewable-portfolio-standards.aspx">http://www.ncsl.org/research/energy/renewable-portfolio-standards.aspx</a>

<sup>&</sup>lt;sup>37</sup> <u>https://files.nc.gov/ncdeq/climate-change/EO80--NC-s-Commitment-to-Address-Climate-Change---Transition-to-a-Clean-Energy-Economy.pdf</u>

Executive Order, the Department of Environmental Quality convened a robust stakeholder process in 2019 to develop a comprehensive Clean Energy Plan for North Carolina. A critical component of the plan, and the greater goal of climate change mitigation, is to initiate a rapid deployment of renewable energy resources.

Due to strong solar resource, a renewable energy portfolio standard, and an attractive PURPA market, North Carolina currently ranks 2<sup>nd</sup> in installed solar generating capacity in the country with over 6GW installed.<sup>38</sup> North Carolina's solar industry has created 42,000 jobs and over \$14 billion of revenue, with the majority of those investments in rural communities.<sup>39</sup>

Not only is solar a carbon-free resource, but it is also cost effective. According to Lazard, onshore wind and utility-scale solar are two of the lowest-cost sources of energy with a levelized cost of \$28MWh and \$36MWh respectively.<sup>40</sup> The cost of solar is continuing to decline so rapidly that according to Wood Mackenzie Senior Solar Analyst, Tom Heggarty, by 2023 solar will be 'cheaper than natural gas in almost everywhere in the world'.<sup>41</sup> Also, combining utility-scale solar with storage will continue to reduce costs while providing round the clock power.

Although a much more nascent industry in North Carolina, onshore wind also provides cheap carbon-free energy. Despite a strong wind resource along the coast, North Carolina only has one utility-scale onshore wind farm which is located in Perquimans and Pasquotank Counties. Just over 200MW, the Amazon wind farm provides \$1M to the local economy annually and will provide almost \$400M of total investment into this rural community.<sup>42</sup> Similar to solar, combining this carbon-free resource with storage can provide the state with cheap round the clock power.

Despite strong solar and wind resources, North Carolina is coming to the end of its existing REPS goal, and in 2017 North Carolina's PURPA model was significantly changed in HB589 creating a less attractive PURPA market.

Therefore, without a strong clean energy strategy, North Carolina will begin to lose its coveted position as a renewable energy leader in the South, and certainly in the United States. In the last year alone, nine states have passed 100% clean energy standards including our neighbor to the north, Virginia. Virginia passed a bill this session requiring the state to obtain 100% of its energy from carbon-free sources by 2050.<sup>43</sup> 100% clean energy legislation would provide North Carolina with: (1) the least expensive generation mix, as the cost of renewables has quickly surpassed non-renewable forms of energy, like natural gas and coal, in levelized cost; (2) a source of significant job and economic growth, per a recent DOE study found that wind turbine technician is "the single fastest growing occupation in America" and that in 2016, "one out of

<sup>&</sup>lt;sup>38</sup> <u>https://energync.org/clean-energy-numbers/</u>

<sup>&</sup>lt;sup>39</sup> <u>https://energync.org/clean-energy-numbers/</u>

<sup>&</sup>lt;sup>40</sup> https://www.lazard.com/perspective/lcoe2019

<sup>&</sup>lt;sup>41</sup> https://www.greentechmedia.com/articles/read/solar-plants-cheaper-than-natural-gas-just-about-everywhere-by-2023woodmac

<sup>&</sup>lt;sup>42</sup> https://www.power-grid.com/2017/02/09/amazon-wind-farm-us-east-completed-in-north-carolina/#gref

<sup>43</sup> https://lis.virginia.gov/cgi-bin/legp604.exe?201+sum+SB851

every 50 new jobs created nationally came from solar"<sup>44</sup>; and (3) a leading position in the fight to protect our coastlines and our entire way of life from the threat posed by climate change.

## 3.2 Energy Assurance Committee

According to the American Society of Civil Engineers' (ASCE) 2017 Infrastructure Report Card, North Carolina's overall energy infrastructure is rated as "good" with a B+ score. ASCE identified NC's strengths in energy source: affordability, diversity and reliability. It stated that North Carolina's energy infrastructure's foundation is able to support current and long-range (20 year) planning needs.<sup>45</sup>

### **Electric Power Grid Infrastructure**

The North Carolina Transmission Planning Collaborative (NCTPC) was established to:

- Provide participants Duke Energy Carolinas (DEC), Duke Energy Progress (DEP), North Carolina Electric Membership Corporation, and ElectriCities of North Carolina and other stakeholders an opportunity to participate in the electric transmission planning process for the areas of NC and SC served by the Participants;
- Preserve the integrity of the current reliability and least-cost planning processes;
- Expand the transmission planning process to include analysis of increasing transmission access to supply resources inside and outside the Balancing Authority Areas (BAAs) of DEC and DEP; and
- Develop a single coordinated transmission plan for the Participants that includes Reliability and Local Economic Study Transmission Planning while appropriately balancing costs, benefits and risks associated with the use of transmission and generation resources.

In its January 6, 2020 "*Report on the NCTPC 2019-2029 Collaborative Transmission Plan*", the NCTPC stated that "reliability study results affirmed that the planned DEC and DEP transmission projects identified in the 2018 Plan continue to satisfactorily address the reliability concerns identified in the 2019 Study for the near-term (5 year) and the long-term (10 year) planning horizons." Performed annually, the overall NCTPC process includes the Reliability Planning and Local Economic Study Planning Processes, which are intended to be concurrent and iterative. The overall process is designed to include considerable feedback and iteration between the two processes as each effort's solution alternatives affect the other's solutions.<sup>46</sup>

<sup>&</sup>lt;sup>44</sup> https://www.energy.gov/eere/articles/5-fastest-growing-jobs-clean-energy

<sup>&</sup>lt;sup>45</sup> American Society of Civil Engineers' (ASCE) 2017 Infrastructure Report Card. Retrieved February 5, 2020 from https://www.infrastructurereportcard.org/state-item/north-carolina/]

 <sup>&</sup>lt;sup>46</sup> North Carolina Transmission Planning Collaborative (NCTPC). *Report on the NCTPC 2019-2029 Collaborative Transmission Plan.* 2020. Retrieved on February 6, 2020 from <a href="http://www.nctpc.org/nctpc/document/REF/2020-01-22/2019-2029">http://www.nctpc.org/nctpc/document/REF/2020-01-22/2019-2029</a> NCTPC Report 1 22\_2020 FINAL.pdf

### **Natural Gas and Petroleum Pipeline Infrastructure**

North Carolina's natural gas infrastructure, according to ASCE's 2017 report, "is almost entirely dependent on Transco Gas Pipeline for its natural gas requirements."<sup>47</sup> This single-source delivery system has been cited as a reason for these active or proposed natural gas pipelines:

- The Atlantic Coast Pipeline, proposed in 2014 by Dominion Energy and Duke Energy, was a 605-mile underground transmission pipeline planned to transport natural gas from West Virginia to Virginia and eastern North Carolina locations, ending in Robeson County, NC.<sup>48</sup> Many federal and state permitting challenges delayed the project. On June 15, 2020, the US Supreme Court ruled in favor of the new pipeline regarding permitting to cross the Appalachian Trail.<sup>49,50</sup> However, on July 5, 2020, Dominion Energy and Duke Energy announced the cancelation of the Atlantic Coast Pipeline due to ongoing delays and increasing cost uncertainty that put the project's economic viability into question.
- The Mountain Valley Pipeline Southgate project received Federal Energy Regulatory Commission's (FERC) order granting a Certificate of Public Convenience and Necessity in 2017 and applied in 2018 to FERC for authorization to build the project. The Southgate project consists of approximately 75.1 miles of natural gas pipeline and associated aboveground facilities in Pittsylvania County, Virginia, and Rockingham and Alamance Counties, North Carolina.<sup>51</sup> On June 18, 2020, FERC issued an order to construct and operate the 75.1 miles of natural gas pipeline. The Southgate Project is designed to provide up to 375,000 dekatherms (Dth) per day of firm transportation service.
- The Atlantic Sunrise Project, owned by Williams Transco, became operational in October of 2018. It increased the pipeline capacity by about 12% and extended the bi-directional flow coming directly from Marcellus natural gas supplies as far as south as Alabama. According to NCUC's Public Staff, no NC gas or electric utilities are subscribers. Much of the capacity from both Mountain Valley and Atlantic Sunrise is subscribed to by marketers and could (directly or indirectly) impact availability and price for natural gas in North Carolina.<sup>52</sup>

North Carolina receives petroleum from the Colonial Pipeline and the Plantation Pipeline. The two pipelines deliver refined products (gasoline, diesel fuel, kerosene, etc.) from the Gulf Coast at several locations in the state and then to terminals in the Northeast. The Dixie Pipeline, which supplies propane from refineries along the Gulf coast, serves NC and seven other southeastern

<sup>&</sup>lt;sup>47</sup> ASCE, ibid. [retrieved February 5, 2020 from <u>https://www.infrastructurereportcard.org/state-item/north-carolina/</u>

<sup>&</sup>lt;sup>48</sup> Atlantic Coast Pipeline, 2020. Retrieved June 26, 2020 from <u>https://atlanticcoastpipeline.com/default.aspx</u> ]

<sup>&</sup>lt;sup>49</sup> Atlantic Coast Pipeline, 2020. Retrieved June 26, 2020 from <u>https://atlanticcoastpipeline.com/default.aspx</u>]

<sup>&</sup>lt;sup>50</sup> The Progressive Pulse, 2020. Retrieved June 29, 2020 from <u>http://pulse.ncpolicywatch.org/2020/06/16/us-supreme-court-hands-win-to-atlantic-coast-pipeline-but-other-hurdles-remain-for-project/</u>

<sup>&</sup>lt;sup>51</sup> Mountain Valley Pipeline Southgate. 2018. Retrieved February 5, 2020 from <u>http://www.mvpsouthgate.com/wp-content/uploads/2018/11/News-Release-MVPSG-Application-Filing-FINAL.pdf</u>

<sup>&</sup>lt;sup>52</sup> Atlantic Sunrise Project. 2018. Retrieved February 5, 2020 from <u>https://www.williams.com/2018/10/06/atlantic-sunrise-project-placed-into-full-service/</u>

states before terminating in Apex, NC, southwest of Raleigh. A small percentage of petroleum products arrive at Port of Wilmington, NC. Over 80% of NC's is consumed by the transportation sector as motor gasoline and diesel fuel.<sup>53</sup>

### **Energy Assurance Issues and Challenges**

### Natural Gas and Petroleum Pipelines

Even though underground gas pipelines are shielded from most natural hazards, they may be damaged or disrupted by weather-related events or caused by human errors that occur during excavation. From 2017 to 2019, North Carolina had no significant gas transmission incidents occur while only two significant gas distribution incidents occurred. <sup>54</sup> This low incident rate for the State may be attributable (to some extent) to its continuing statewide promotion of the national "811 Call Before You Dig" program. This federally designated call number raises national awareness of underground utility (both gas and electric) line locations to prevent accidents and disruptions.<sup>55</sup>

### Electric Power

Since 2012, electric power generation has been North Carolina's largest natural gas-consuming sector, having increased from about 15% to 65% over the past ten years. In 2018, the electric power sector used natural gas to generate about 33% its electricity. This one-third total surpassed nuclear energy generation (at about 31%) for the first time ever, and outpaced coal-fired generation of about 25%. The retirement of about 20 coal-fired units since 2011 and the addition of almost 30 natural gas-fired plants since then has continued to drive-up North Carolina's demand for natural gas.<sup>56</sup>

A large majority of North Carolina's electric power outages are weather-related, but the threat of a human-caused physical (e.g., a high-altitude electromagnetic pulse-EMP) or cyber-attack disruptions is expected to increase substantially. The North Carolina Energy Assurance Plan contains contingency and emergency measures to protect the public from possible shortages of energy.<sup>57</sup> To address to the growing cyber-threat, the North American Electric Reliability Corporation (NERC) designed GridEx, a biennial exercise to simulate a cyber/physical attack on the electric grid and other critical infrastructures across North America. In November 2019, NERC's GridEx V (involving electric utilities, regional/Federal government agencies in law enforcement, first responders, critical infrastructure partners, and supply chain stakeholders) was

<sup>&</sup>lt;sup>53</sup> U.S. Energy Information Administration (EIA), *North Carolina State Energy Profile*. 2020. Retrieved from <u>https://www.eia.gov/state/print.php?sid=NC</u>

<sup>&</sup>lt;sup>54</sup> U.S. Department of Transportation, Pipeline and Hazardous Materials Safety Administration (PHMSA), *Significant Incident Consequences*, <u>https://portal.phmsa.dot.gov/analytics/saw.dll?Portalpages</u>]

<sup>&</sup>lt;sup>55</sup> 811 "Call Before You Dig". 2020. Retrieved from , <u>http://call811.com/</u>

<sup>&</sup>lt;sup>56</sup> U.S. EIA, North Carolina State Energy Profile, 2019. Retrieved from <u>https://www.eia.gov/state/?sid=NC</u>

<sup>&</sup>lt;sup>57</sup> North Carolina Energy Office, North Carolina Energy Assurance Plan, 2019. Retrieved from <u>https://files.nc.gov/ncdeq/Energy%20Mineral%20and%20Land%20Resources/Energy/Energy%20Assurance%20Plan%202013.p</u> <u>df</u>

successfully executed.<sup>58</sup> Representatives of North Carolina's Emergency Management Division and Department of Environmental Quality's State Energy Office participated in GridEx V.

An Electric Power Research Institute (EPRI) technical report presentation on its "High-Altitude Electromagnetic Pulse (HEMP) and the Bulk Power System" to the June 12, 2019 NERC EMP Task Force Meeting found potential HEMP impacts could disrupt or damage electric substation electronics that may impact a large geographical area's electrical connections. EPRI has now initiated research/field trials on HEMP hardening with over 17 U.S. electric utilities and has begun further assessment of HEMP on generation plants.<sup>59</sup>

## 3.3 Energy Efficiency Committee

Energy efficiency is a low-cost solution to reduce energy usage and emissions. It is a rapidly growing field with creative new strategies implemented on a regular basis, resulting in many new clean energy jobs in the State. Each incremental investment in energy efficiency provides multiple benefits to consumers, including lower energy bills, increased grid reliability, and the deferral of new generation, transmission and distribution infrastructure investments.

North Carolina has realized increasing annual incremental EE savings, exceeding 1,221 GWh in 2018.<sup>60</sup> Currently, annual incremental EE savings from utility programs as a percentage of retail sales for North Carolina is less than 1 percent, and there is potential for significant increase in cost effective EE integration. Going forward, it will be vital for North Carolina to utilize new energy efficiency policies, technologies, programs and strategies to reduce the state's energy usage, emissions, costs, and secure its energy independence. The NC Clean Energy Plan and the Duke Nicholas Institute's Energy Efficiency Roadmap provide guidance on EE measures that the EE Committee should consider to pursue levelized demand, reduced pollution and achievement of energy savings in our state's economy and residents' daily lives.

The EE Committee drew from these two plans to expand its recommendations in areas including:

- A diverse set of EE measures and policies that focus on areas such as: education, data, technological innovation, building codes, etc.
- An emphasis on collaborative approaches such as working with ApprenticeshipNC to launch an EE apprenticeship program for North Carolina workers with industry partners and organizations, as well as enhancing existing collaborations with groups such as utilities.
- Strategies that could improve energy efficiency programs and existing technologies to reduce energy usage, especially in state-owned buildings.

<sup>&</sup>lt;sup>58</sup> North American Electric Reliability Corporation (NERC), GridEx V, 2019. Retrieved from <u>http://www.nerc.com/pa/CI/CIPOutreach/Pages/GridEX.aspx</u>].

<sup>&</sup>lt;sup>59</sup> Electric Power Research Institute (EPRI), *High-Altitude Electromagnetic Pulse (HEMP) and the Bulk Power System*, 2019. Retrieved from <u>https://www.nerc.com/pa/Stand/EMPTaskForceDL/EPRI%206-12-19.pdf</u>

<sup>&</sup>lt;sup>60</sup> North Carolina State Electricity Data, Energy Information Administration, Form EIA-861, "Annual Electric Power Industry Report" for the years 2013–2018. Retrieved from <u>https://www.eia.gov/electricity/data/eia861/</u>

- Recommendations to establish new ways to finance energy efficiency related projects, programs, and activities such as creating a North Carolina -based Clean Energy Fund to issue loans, provide credit enhancements, and invest in clean energy and EE projects, to benefit North Carolina businesses, congregations, nonprofits, and consumers. It would be established as an independent nonprofit organization to administer the program, following examples in other states.
- Enact a statewide PACE program for commercial buildings to remove or greatly reduce barriers to investing in EE or clean energy. PACE is already legislatively authorized in North Carolina, but the state does not have any active programs due to: (1) local North Carolina governments' lack of familiarity with PACE financing, (2) lack of local governments' ability to delegate the administration and the financing mechanism of such a program to a central third party, and (3) state-level approval required for all local debt. The current legislation sunsets on July 1, 2020 for cities and towns is and July 1, 2022 for counties.
- Support for new statewide carbon reduction and clean energy policies such as an EERS standard.

The policy recommendations build upon existing goals, while also adding new ones that will broaden the focus of energy efficiency in North Carolina and will require a mix of legislative, administrative, regulatory, or non-policy action to achieve implementation.

### **Emission Reductions Due to EE Measures**

As part of the annual report prepared by the NCUC pursuant to N.C.G.S. § 62-133.8(j), the DEQ provides an environmental review of the implementation of the REPS program.<sup>61</sup> This review summarizes the level of air pollution avoided from EE certificates (EECs) issued for each year using the North Carolina Renewable Energy Tracking System (NC RETS).<sup>62</sup> Table 3-1 shows the number of EECs issued for each year from 2008 through 2019. In 2019, North Carolina issued 5,658,772 MWh of EECs, which reduced retail sales of electricity by approximately 4%. This is the equivalent of a small coal utility power plant not operating.

<sup>&</sup>lt;sup>61</sup> Annual Reporting Regarding Renewable Energy and Energy Efficiency Portfolio Standard in North Carolina Required Pursuant to N.C.G.S. 62-133.8(j), North Carolina Utilities Commission, October 1, 2018, Retrieved from <a href="https://www.ncuc.net/reports/repsreport2018.pdf">https://www.ncuc.net/reports/repsreport2018.pdf</a>

<sup>&</sup>lt;sup>62</sup> North Carolina Renewable Energy Tracking System, <u>http://www.ncrets.org/</u>.

	Estimateu A	volded Air Pollut	UII EIIIISSIUIIS	
Year	EECs Or Avoided Generation (MWh)	CO2 Not Emitted (tons)	NOx Not Emitted (tons)	SO2 Not Emitted (tons)
2008	22,907	13,696	10	46
2009	80,008	46,266	29	79
2010	504,289	297,798	212	481
2011	1,134,040	634,228	476	836
2012	1,288,141	680,137	537	671
2013	2,119,916	1,078,895	807	917
2014	2,722,860	1,333,839	937	937
2015	6,218,251	2,871,549	1,937	1,761
2016	4,069,988	1,765,237	1,136	906
2017	4,812,048	2,005,437	1,304	931
2018	5,572,279	2,227,719	1,466	917
2019	5,658,772	2,262,298	1,488	931

 Table 3-1. Energy Efficiency Certificates Issued and

 Estimated Avoided Air Pollution Emissions

The data in Table 3-1 show the maximum reduction in air emissions due to EE savings achieved through REPS. In 2019, EE measures avoided 1,488 tons of nitrogen oxide (NOx) emissions and 931 tons of sulfur dioxide (SO<sub>2</sub>) emissions from being emitted. The carbon dioxide (CO<sub>2</sub>) emissions not released into the atmosphere due to EE measures is approximately 2.3 million tons, which is 4.5% of the total CO<sub>2</sub> emitted by power plants in North Carolina. This analysis shows that EE measures resulting from the REPS are significantly decreasing air pollution emitted in North Carolina and neighboring states.

# 4. North Carolina's Energy Profile

## 4.1 State Energy Statistics

<b>Demographics</b> <sup>63, 64</sup>						
Population	2018	10.4 million				
Share of U.S.	2018	3.2%				
State Ranking	2018	8 9 <sup>th</sup> most populous				
Rural Population	2010	0 34% of state's residents, largest in the U.S.				
Economics <sup>65,66</sup>						
Gross Domestic Product 2018 \$566 billion (11 <sup>th</sup> largest)						
Per Capita Personal Income 2018 \$45,834			_			
Ener	Energy Consumption <sup>67</sup> , <sup>68</sup> ,					
Total Energy Consumed20172,500 trillion Btu (2.6% of U.S. total)			Btu (2.6% of U.S. total)			
National Ranking		12 <sup>th</sup> highest				
Amount Energy Imported		74%				
Total Consumption per Capita		244 million B	tu			
North Carolina Energy Consumption by End-Use Secto	r, 2017		Residential = 649 trillion Btu			
			Commercial = 567 trillion Btu			
29.0 %		Industrial = $562$ trillion Btu				
22.6 %		esidential ommercial dustrial ransportation	Transportation = 725 trillion Btu, 11 <sup>th</sup> highest vehicle miles traveled in U.S.			
22.5 %						

 <sup>&</sup>lt;sup>63</sup> North Carolina Budget and Management, Facts and Figures. Retrieved from <u>https://www.osbm.nc.gov/facts-figures</u>
 <sup>64</sup> U.S. Census Bureau, 2010 Census (2010).

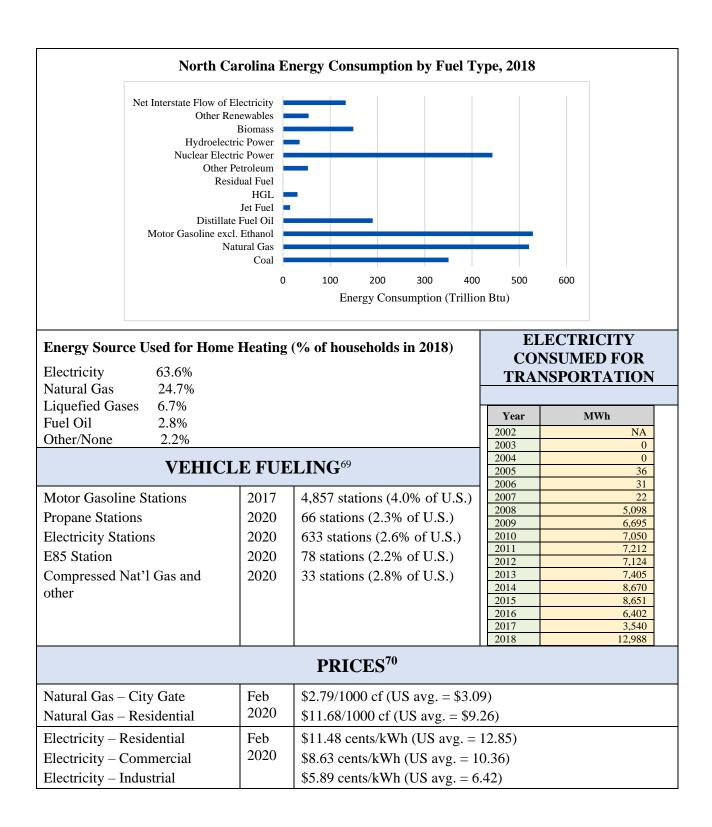
<sup>&</sup>lt;sup>65</sup> Steven Pennington, NC Annual Economic Report: Gross Domestic Product, NC Department of Commerce, November 4, 2019. Retrieved from <u>https://www.nccommerce.com/blog/2019/11/04/nc-annual-economic-report-gross-domestic-product</u>

<sup>&</sup>lt;sup>66</sup> North Carolina Department of Commerce, Labor and Economic Analysis Division, *North Carolina Annual Economic Report* (2019).

<sup>&</sup>lt;sup>67</sup> U.S. States Profiles and Energy Estimates, U.S. Energy Information Administration, 2017. Retrieved from https://www.eia.gov/state/seds/data.php? incfile=/state/seds/sep\_fuel/html/fuel\_te.html&sid=US

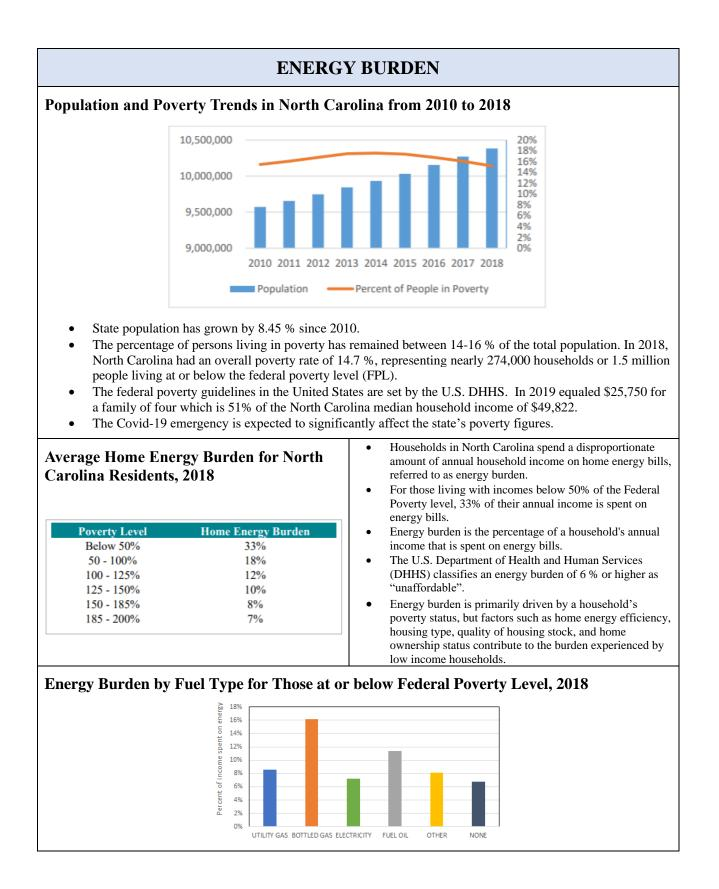
<sup>&</sup>lt;sup>68</sup> U.S. EIA, State Energy Data System, Table C3, Primary Energy Consumption Estimates, 2018.

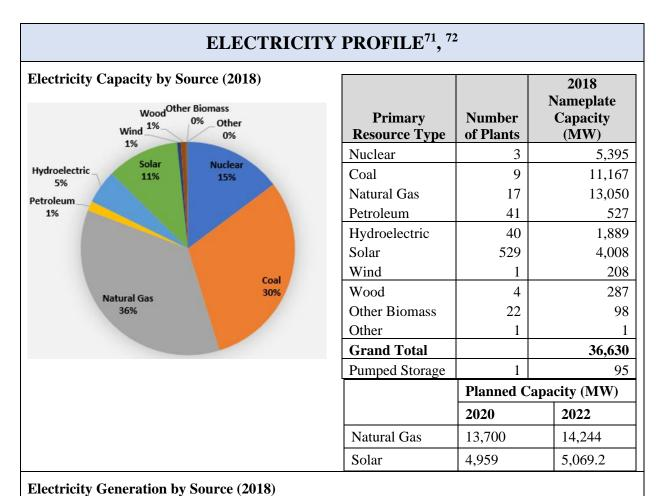
#### Attachment A

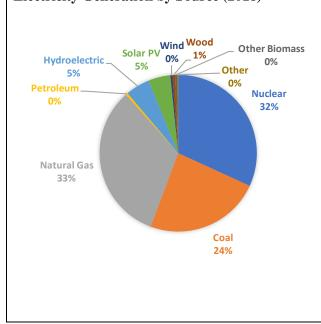


<sup>&</sup>lt;sup>69</sup> Petroleum Industry Preparation, Response & Recovery to Hurricane Florence, presented by David McGowan, NC Petroleum Council, NC Energy Policy Council Meeting, Archdale Building, February 20, 2019 meeting, Raleigh, NC. Retrieved from <a href="https://files.nc.gov/ncdeq/Energy%20Mineral%20and%20Land%20Resources/Energy%20Policy%20Council/EPC-Combined-Presentations.pdf">https://files.nc.gov/ncdeq/Energy%20Mineral%20and%20Land%20Resources/Energy%20Policy%20Council/EPC-Combined-Presentations.pdf</a>

<sup>&</sup>lt;sup>70</sup> U.S. EIA, North Carolina State Profile and Energy Estimates, Profile Data. <u>https://www.eia.gov/state/data.php?sid=NC</u>







Generation (MWh)					
Resource Type	2018				
Coal	31,510,194				
Hydroelectric Conventional	6,592,491				
Natural Gas	43,219,397				
Nuclear	42,076,949				
Other	301,639				
Other Biomass	580,388				
Other Gases	0				
Petroleum	611,416				
Solar Thermal and Photovoltaic	5,998,634				
Wind	542,772				
Wood and Wood Derived Fuels	694,532				
Grand Total	132,128,412				

A-47

<sup>&</sup>lt;sup>71</sup> Source: EIA Form 923 Preliminary Data for 2019 <u>https://www.eia.gov/electricity/data/eia923/</u>

<sup>&</sup>lt;sup>72</sup> Source: EIA Detailed State Data, <u>https://www.eia.gov/electricity/data/state/</u>

2019 Generation	by Resource	and Own	ership in	MWh				
	Total Gener	ation		129,9	71,057			
	Duke Ei	Duke Energy			104,405,484 809			
	Non-Du	Non-Duke Energy		25,5	65,573	20%		
	Total Fossil	Total Fossil Generation		72,4	28,690	56%		
	Duke Er	nergy		62,3	93,016	86%		
	Non-Du	ke Energy		10,0	35,674	14%	_	
	Total RE Ge	eneration		14,0	14,121	11%	,	
	Duke Energy				96,863	1%		
	Non-Duke Energy		13,9	17,258	99%			
	Total Biofue	Total Biofuel Generation		1,2	87,720	1%		
	Duke Ei	nergy			0	0%		
		ke Energy		,	287,720	100%		
Change in RE El	lectricity Gene	eration fr	om 2007	to 2019 in	thousand	l MWh <sup>73</sup>		
	Net Genera	tion from	Renewa	ble Source	es (thousa	nd MWh)		
Source	2007	2009	2011	2013	2015	2017	2018	2019*
Hydroelectric	3,121	5,214	3,893	6,901	4,742	3,818	4,993	6,199
Solar PV	0	5	17	345	1,374	5,114	6,997	7,292
Wind	0	0	0	0	0	471	543	523
Biomass	1,585	1,757	1,953	2,200	2,045	2,117	849	841
Biogas	87	131	375	410	544	695	501	447
Total	4,793	7,108	6,239	9,855	8,705	12,215	13,883	15,302

<sup>&</sup>lt;sup>73</sup> EIA Form <u>https://www.eia.gov/electricity/data/eia923/</u>

Electricity Generation CO2 Emissions							
lectricity Genera	ation CO2 Ei	nissions					
	2005	2019	2005	2019		2005	2019
Fuel Type*	Net Generation (MWh)	Net Generation (MWh)	CO2 Emissions (MMT)	CO2 Emissior (MMT)		CO2 Intensity Factor kg/MWh	CO2 Intensity Factor kg/MWh
Coal	77,994,318	30,596,331	71.43	28.5	59 -60%		
Natural Gas	3,142,892	41,611,919	1.45	16.8	39 1062%		
Diesel Fuel	246,883	220,440	0.24	0.1	8 -26%		
Fotal Fossil Fuel	81,384,094	72,428,690	73.12	45.6	6 -38%	898.50	630.35
Fotal Non-Emitting	44,655,954	55,929,726	0		0	0	(
Total Biofuel	459,903	1,287,720	NA	N	A	NA	NA
Fotal - All Resources	126,499,951	129,646,135	73.12	45.6	56	578.05	352.15
* Does not i	include "other"	non fossil fue	1.000				
				•	rces		
hange in Fossil I				•	rces		
hange in Fossil I				ity	2005	2019	
hange in Fossil I Fuel Type		CO2 Emissio	ons by Ent 20 Fu	ity 19 el nption		2019 CO2 Emissions (MMT)	Percent Change
		CO2 Emissio 2005 Fuel Consumption	ons by Ent 20 Fu n Consur (MM	ity 19 el nption	2005 CO2 Emissions	CO2 Emissions	
Fuel Type	Fuel Use and	CO2 Emission 2005 Fuel Consumption (MMBtu)	ons by Ent 20 Fu n Consur (MM 2 306,4	ity 19 el nption Btu)	2005 CO2 Emissions (MMT)	CO2 Emissions (MMT)	Change
Fuel Type Coal	Fuel Use and	CO2 Emissio 2005 Fuel Consumption (MMBtu) 765,793,73	ons by Ent 20 Fu n Consu (MM 2 306,4 50 304,2	ity 19 el nption Btu) 184,922	2005 CO2 Emissions (MMT) 71.43	CO2 Emissions (MMT) 28.59	Change -60%
Fuel Type Coal Duke Energ	Fuel Use and	CO2 Emission 2005 Fuel Consumption (MMBtu) 765,793,73 734,981,56	Cons by Ent           20           Fu           Consur           (MM)           2           306,2           304,2           2           2           2           2           304,2           2           2           2           2           304,2	ity 19 el nption Btu) 184,922 265,323	2005 CO2 Emissions (MMT) 71.43 68.56 2.87 1.45	CO2 Emissions (MMT) 28.59 28.38	Change -60% -59% -93% 1062%
Fuel Type Coal Duke Energ Non-Duke H Natural Gas Duke Energ	Fuel Use and	CO2 Emission 2005 Fuel Consumption (MMBtu) 765,793,73 734,981,56 30,812,17 27,387,59 21,092,02	Cons by Ent           20           Fu           Consum           (MM)           2           306,2           300           2           20           304,2           20           21           22           304,2           304,2           304,2           304,2           318,3           318,2           39           244,2	ity 19 19 19 19 19 19 19 19 19 19	2005 CO2 Emissions (MMT) 71.43 68.56 2.87 1.45 1.12	CO2 Emissions (MMT) 28.59 28.38 0.21 16.89 12.96	Change           -60%           -59%           -93%           1062%           1058%
Fuel Type Coal Duke Energ Non-Duke H Natural Gas Duke Energ Non-Duke H	Fuel Use and	CO2 Emission 2005 Fuel Consumption (MMBtu) 765,793,73 734,981,56 30,812,17 27,387,59	Cons by Ent           20           Fu           n           Consum (MM)           2           306,4           2           304,2           2           2           304,2           2           2           2           304,2           2           2           2           2           2           2           2           2           2           2           318,3           2           2           2           3           3           4           5           3           2           2           3           2           3           3           3           3           3           4           5           3           4           5           4           5           5           6 <td>ity 19 el nption Btu) 184,922 265,323 219,599 315,771 222,281 093,490</td> <td>2005 CO2 Emissions (MMT) 71.43 68.56 2.87 1.45 1.12 0.33</td> <td>CO2 Emissions (MMT) 28.59 28.38 0.21 16.89 12.96 3.93</td> <td>Change -60% -59% -93% 1062%</td>	ity 19 el nption Btu) 184,922 265,323 219,599 315,771 222,281 093,490	2005 CO2 Emissions (MMT) 71.43 68.56 2.87 1.45 1.12 0.33	CO2 Emissions (MMT) 28.59 28.38 0.21 16.89 12.96 3.93	Change -60% -59% -93% 1062%
Fuel Type Coal Duke Energ Non-Duke H Natural Gas Duke Energ Non-Duke H Diesel Fuel	Fuel Use and Sy Energy Energy	CO2 Emission 2005 Fuel Consumption (MMBtu) 765,793,73 734,981,56 30,812,17 27,387,59 21,092,02 6,295,56 3,203,74	Cons by Ent           20           Fu           Consum           (MM)           2         306,2           30         304,2           2         2,2           318,3         318,3           29         244,2           26         74,0           22         2,2	ity 19 19 19 19 19 19 19 19 19 19	2005 CO2 Emissions (MMT) 71.43 68.56 2.87 1.45 1.12	CO2 Emissions (MMT) 28.59 28.38 0.21 16.89 12.96 3.93 0.18	Change           -60%           -59%           -93%           1062%           1058%
Coal Duke Energ Non-Duke I Natural Gas Duke Energ Non-Duke I	Fuel Use and Fuel Use and Sy Energy Energy Sy Energy Sy Energy Sy Energy	CO2 Emission 2005 Fuel Consumption (MMBtu) 765,793,73 734,981,56 30,812,17 27,387,59 21,092,02 6,295,56	Cons by Ent           20           Fu           Consum           (MM)           2         306,4           30         304,2           2         2,2           318,3         39           244,2         6           6         74,0           2         2,3           5         1,7	ity 19 el nption Btu) 184,922 265,323 219,599 315,771 222,281 093,490	2005 CO2 Emissions (MMT) 71.43 68.56 2.87 1.45 1.12 0.33	CO2 Emissions (MMT) 28.59 28.38 0.21 16.89 12.96 3.93	Change -60% -59% -93% 1062% 1058% 1077%

37,387,854

\* Increase in diesel fuel use by "State Fuel Increment", which is an EIA estimate of fuel use for non-reporting generators

76,961,480

73.12

69.89

3.23

45.66

41.47

4.19

-38%

-41%

30%

Non-Duke Energy\*

Total

<sup>&</sup>lt;sup>74</sup> Source: EIA Form 923, EPA CO2 Emission Factor

<b>Avoided Emissions from</b>	n Energy Efficiency	& Non-Emitting	Renewables <sup>76</sup>
-------------------------------	---------------------	----------------	--------------------------

NC REPS Program	2019 RECS (MWh)	CO2 Not Emitted (tons)	NOx Not Emitted (tons)	SO2 Not Emitted (tons)
Non-Emitting RE*	6,445,573	2,576,850	1,695	1,060
EE Measures	5,658,772	2,262,298	1,488	931
Total**	12,104,345	4,839,148	3,183	1,991

\* From NC-RETS which includes out of state resources that sell generation to NC as part of for NC REPS. \*\* Does not include entities that opted out and customer sited generation and efficiency measures not included in REPS.

#### **Operating Capacity Factors by Fuel Type**<sup>77</sup>

2019 Fossil Resource Capacity Factor	Capacity (MW)
Coal	10,350
> 50%*	834
50%-30%	4,977
< 30%	4,538
NGCC	5,159
> 70%	773
70%-60%	4,386
< 60%	0
Gas CT	5,516
> 10%	3,378
< = 10%	2,138
Oil CT	1,774
< 1%	1,774
*Cliffside 6 co-firing coa	and gas

Sulfur dioxide (short tons) Nitrogen oxide (short tons)	40,739	17
Nitrogen oxide (short tons)		
	54,288	8
Carbon dioxide (thousand metric tons)	49,642	14
Emissions Intensity		
Sulfur dioxide (lbs/MWh)	0.6	20
Nitrogen oxide (lbs/MWh)	0.8	22
Carbon dioxide (lbs/MWh)	814	34

 $<sup>^{76}</sup>$  NC RETS and EPA eGRID Emission Factors for SRVC region

<sup>&</sup>lt;sup>77</sup> EPA Air Markets Program Data <u>https://ampd.epa.gov/ampd/</u>

<sup>&</sup>lt;sup>78</sup> North Carolina Electricity Profile 2018, Table 1, 2018 Summary statistics Energy Information Administration, Retrieved https://www.eia.gov/electricity/state/northcarolina/index.php

## 4.2 State Regulatory Profile

### **Legislative Actions**

In the 2019-2020 legislative session, a number of bills were introduced, and three laws were passed related to NC state energy policy. Below is list of key legislative changes made and proposed.

Status	Regulatory Action	Date	Topic (s)
Law – S.L. #2019 - 132	<u>HB 329</u>	2019-2020 session	Electric Vehicles— exempt EV charging stations from regulation as public utilities Storage -manage battery end-of-life Renewables — manage solar decommissioning
Law – S.L. #2019 - 125	<u>SB 384</u> <u>HB 455</u>	2019-2020 session	<b>Electric Vehicles</b> – manufacture and sale of EVs; allows up to five motor vehicle dealership locations until December 31, 2020 for a manufacturer and seller of only plug-in EVs. After December 31, 2020, up to six such dealerships may be operated. The bill includes several criteria that these manufacturers must also meet in order to operate dealerships in the state.
Law – S.L. #2019- 244	<u>SB 559</u> <u>HB 624</u>	2019-2020 Session	Utility Rate Design, Business Model - authorizes the Commission to approve securitization of storm cost
Proposed Legislation	<u>HB 545</u> <u>SB 517</u>	2019-2020 session	<b>Offshore Energy</b> - Prohibit exploration, development and production of offshore oil & gas in NC coastal waters
Proposed Legislation	<u>HB 750</u>	2019-2020 session	<b>Solar</b> - makes deed restrictions and other agreements prohibiting solar collectors on residential property void and unenforceable.
Proposed Legislation	<u>SB 377</u>	2019-2020 session	Wind - Prohibition of wind energy facilities on military bases
Proposed Legislation	<u>SB 568</u>	2019-2002 session	<b>Energy Storage -</b> requires battery storage manufacturers to register and prepare and submit a stewardship plan by December 1, 2021 or within 30 days of its first sale in the state (whichever is later). The stewardship plan is to describe how recycling or reuse of batteries will be financed and how environmental impacts will be minimized. The bill establishes an initial registration fee of \$10,000 for battery storage manufacturers, with proceeds going to the new Energy Storage System Battery Management Fund. The bill also prohibits energy storage system batteries from being disposed of in landfills.

 Table 4-1.
 Select Legislative Actions (2019-2020)

Status	Regulatory Action	Date	Topic (s)
Proposed Legislation	<u>HB330</u>	2019-2020 session	<b>Utility Savings Initiative (state buildings)</b> - Increases Utility Savings Initiative goal from 30% to 40% reduction in energy consumption per gross square foot by 2025
Proposed Legislation	<u>HB 958</u>	2019-2020 session	<b>Regional Transmission Organization</b> - Authorizes the Commission to require any utility serving at least 150,000 customers to file an application with FERC for establishing or joining a regional transmission entity. In making its decision, the Commission must determine that participation in a regional transmission entity is in the public interest.

### **Regulatory Actions**

In response to North Carolina's implementation of REPS, HB 589 and the pursuant energy storage study, the PUC opened a variety of dockets and responded to various components of previous orders and legislation. In October 2019, Governor Cooper issued Executive Order 80 and state agencies have conducted work under that order including the Clean Energy Plan, Zero Emissions Vehicle Plan, and a Workforce Assessment. Below is a summary of regulatory actions since the 2018 EPC Biennial Report.

Topic/Driver	Overview	Status	Docket Number	Date Resolved
HB 589 implementation	Duke Energy community solar program plan	Plan approved	<u>E-2 Sub</u> <u>1169</u>	4/4/19
HB 589 implementation	Community solar program terms for implementation	Rules adopted	<u>E-100</u> <u>Sub 155</u>	1/26/18
HB 589 implementation	Competitive Procurement of Renewable Energy (CPRE)	Order approving CPRE program	<u>E-2 Sub</u> <u>1159</u>	2/21/18
	Program	Proceeding remains ongoing.	<u>E-7 Sub</u> <u>1156</u>	
HB 589 implementation	Green Source Advantage Program modifications and compliance	Order approving program	<u>E-2 Sub</u> <u>1170 E-7</u> <u>Sub 1169</u>	2/1/19
HB 589 implementation	Duke Energy application to become a commercial solar lessor	Order approving Duke Energy's application	EGL-2 Sub 0	12/17/18

 Table 4-2.
 Select North Carolina Energy Regulatory Actions (2018-2020)

Overview

		A-53
Status	Docket Number	Date Resolved
er for all tric utilities	<u>E-100</u> <u>Sub 113</u>	1/8/18
er adopting dard rates contract s	<u>E-100</u> <u>Sub 158</u>	4/15/20
cational entations	<u>E-100</u> Sub 164	N/A

HB 589 implementation	Modification of REPS swine and poultry waste set-aside	Order for all electric utilities	<u>E-100</u> <u>Sub 113</u>	1/8/18
Energy Storage, Renewable Energy	Rules for integration of solar qualifying facilities with energy storage	Order adopting standard rates and contract terms	<u>E-100</u> <u>Sub 158</u>	4/15/20
Energy Storage	Investigation to prepare for increased storage deployment	Educational presentations	<u>E-100</u> <u>Sub 164</u>	N/A
Energy Storage, Renewable Energy	Interconnection Standards	Order approving rule revisions. Proceeding remains ongoing.	<u>E-100</u> <u>Sub 101</u>	6/14/19
Renewable Energy, Energy Storage	Duke Energy Hot Springs Microgrid Solar and Battery project proposal	Order approving project, subject to ancillary service study requirements	<u>E-2 Sub</u> <u>1185</u>	May 2019
Grid Modernization	Smart Meter Usage App pilots (Duke)	Order approving pilot	<u>E-7 Sub</u> <u>1209</u>	9/5/19
Renewable Energy, Grid Modernization	Integrated Resource Plans and Smart Grid Technology Plans (Duke and Dominion). Development of Integrated System and Operations Planning (ISOP) process (Duke)	IRPs accepted Smart Grid Plans accepted	<u>E-100</u> <u>Sub 157</u>	8/27/19 7/22/19
Grid Modernization	Rules for third-party access to customer data for Duke, Dominion	Ongoing	<u>E-100</u> <u>Sub 161</u>	N/A
Grid Modernization, Rate case	Duke Energy rate cases for compliance, grid modernization,	Ongoing	<u>E-2 Sub</u> <u>1219</u> <u>E-7 Sub</u>	N/A

**Topic/Driver** 

Topic/Driver	Overview	Status	Docket Number	Date Resolved
Rate Case	Duke Energy Carolinas rate case, including PowerForward grid modernization plan. Dynamic pricing pilots proposed, pursuant to NCUC order.	Order approved AMI investment, but denied remainder of the PowerForward plan	<u>E-7 Sub</u> <u>1146</u>	6/22/18
Rate Case	Dominion rate case including proposed increase on residential charges	Resolved with partial rate increase, but full fixed charge increase	<u>E-22 Sub</u> <u>562</u>	2/24/20
Rate Design	Public Staff recommendation on standard methods for NC IOUs to set fixed monthly customer charges	Report and Recommendation	<u>E-100</u> <u>Sub 162</u>	3/28/19
REPS compliance	REPS compliance plans, Smart Grid Technology Plans, AMI analysis and data access plans (Duke)	Order accepting plans	<u>E-100</u> <u>Sub 147</u>	4/16/18
REPS implementation	Allowable use of RNG in Piedmont Natural Gas pilot program	Order_accepting revision	<u>G-9 Sub</u> <u>698</u>	1/11/19
Transportation Electrification	Three-year pilot program proposed by Duke Energy. Includes incentives for residential charging equipment, fleet charging equipment, transit bus charging equipment, electric school buses, deployment of utility-owned charging equipment at multi-family properties and charging equipment for public use.	Ongoing	<u>E-7 Sub</u> <u>1195</u> <u>E-2 Sub</u> <u>1197</u>	N/A

# Appendices

## A. List of EPC Committee Meetings

<u>Energy Assurance Committee</u> November 14, 2019 February 5, 2020 April 27, 2020 May 6, 2020

Energy Efficiency Committee

February 19, 2020 November 18, 2019 May 15, 2019

Energy Infrastructure Committee February 19, 2020 August 21, 2019 May 15, 2019 February 20, 2019

Appendix Pg. 1

## **B.** Staff to the Council

### **Department of Environmental Quality**

### **State Energy Office**

Sushma Masemore Lori Collins Star Hodge Russell Duncan Jeannette Martin Cynthia Moseley Matthew Davis Peggy Walker Kevin Martin (former) Maurice McKinney (former) Holly Samaha (former) Maye Hickman Robert Bennett

## **C.** Public Comments

This report has undergone a public review process before adoption and before discussion by the full Energy Policy Council. A draft of the 2020 Energy Policy Council's Biennial Report was posted on the North Carolina Department of Environmental Quality's website from July 10, 2020 to August 9, 2020 for public comments. Comments were received from six different individuals or organizations. The table below shows the individual or organization that submitted comments, a summary of their comments, and the actions taken by the Energy Policy Council or changes that were made in the report in response to the comments. Following the table are the full comments from the individuals and organizations.

Commenter	Summary of Comment	Response to Comment
Steve Cavanaugh, Cavanaugh Solutions	Strong support for the continued development of the NC Biogas resources. The work that the Energy Policy Council is doing to continue to advance this critical resource is ground breaking. I fully support the recommendations in the report.	The EPC acknowledges this comment.
Unofficial Public Commenter	Could not tell if the Energy Infrastructure Committee had spent any time understanding what Duke is working to accomplish through its Integrated Systems & Operations Project (ISOP) initiative but the outputs of that effort may go a long way in supporting the future which the EPC is considering. If they have not already done so, it might be a subject the council gets some exposure to. Also, it would give Duke a boost to move forward in a timely and effective manner.	In future meetings, the EPC recommends an Integrated Systems & Operations Project (ISOP) presentation/overview from Duke Energy to the entire EPC. The presentation will provide a better understanding of the new approach used to integrate distribution system planning alongside of traditional generation and transmission planning.

Commenter	Summary of Comment	Response to Comment
David Doctor, E4 Carolinas	A number of recommendations by category are unbalanced and provide a skewed view of opportunity.	In future reports, the EPC will consider a balanced number of recommendations from each Committee if possible.
	Report should clearly identify that Renewable Natural Gas is methane (CH4), the same as is produced from fossil resources and as such its venting to the environment through inadequate capture and gathering technology and the routine operation of natural gas pipeline and distribution systems will pose the same climate risk as a like amount of natural gas produced from fossil sources.	The EPC added text in recommendation EI # 4-B stating that "Renewable Natural Gas is methane, a potent greenhouse gas same as natural gas. As such, its venting to the environment through routine operation and transportation activities will pose the similar climate risk as the venting of natural gas".
	Majority of recommendations are directed toward residential, commercial and governmental buildings. Only two deal directly with electric vehicles, two with alternative fuel vehicles and one with public transportation.	In future reports, the EPC will consider additional recommendations directed at electric vehicles.
	Please refer to the Lawrence Livermore Laboratory's " <u>Sanke Diagram</u> [flowcharts.llnl.gov]" depicting U.S. energy use and "rejected energy"; which is the opportunity for energy efficiency gains.	In future reports, the EPC will consider addressing the energy efficiency gains in the power generation and the fossil fuel vehicle sectors.
	Energy Innovation – is not mentioned in the report and is a key driver in fostering change in all the report's recommendations"	The EPC will consider expanding the scope of the Committees to include energy innovation research and recommendations.

Commenter	Summary of Comment	Response to Comment
Ryan Miller, North Carolina Building Performance Association	Increase the state buildings energy use reduction goal from 30% to 40% by 2025 Note that HB330 would have established these requirements. <u>http://buildingnc.org/2020/05/21/policy-</u> <u>action-alert-all-pros-ask-your-state-</u> <u>senator-to-support-hb330-efficient-</u> <u>government-buildings-savings-act/</u>	The EPC will consider recommending support for energy efficient state- owned building improvements in the 2021 Legislative Session.
	Examine the costs and benefits associated with adopting a minimum requirement for commercial buildings to require third- party commissioning NCBPA has submitted four code change proposals for the upcoming September 1, 2020 meeting. <u>http://buildingnc.org/2020/08/02/ncbpa- members-submit-four-building-code- changes-in-support-of-commercial- commissioning/</u>	The EPC will consider supporting third-party commissioning of energy efficient commercial buildings in the NC Building Code Council's 2020 meetings.
	EE Rec. #10 - Recommend amending the PACE language to clearly reflect Commercial PACE (C-PACE) only, and Investigate state-level support for consumer financing programs such as on- bill financing and Property Assessed Clean Energy (PACE) financing for both commercial and residential sectors "Residential PACE is essentially not possible at the state level in NC (and all other states that do not have existing legislation) due to federal regulatory policies with Fannie Mae and Freddie Mac. A significant barrier to enabling C- PACE is opposition from the Treasurer's office, which has continued without resolution since 2017. http://buildingnc.org/strategic- initiatives/cpace/"	The EPC added text in recommendation EE #10 specifically for Commercial PACE (C- PACE).

Commenter	Summary of Comment	Response to Comment
Ryan Miller, North Carolina Building Performance Association	Assess the costs and benefits of measures intended to encourage builders or owners to exceed code standards "Recommend that this recommendation supports Duke Energy Carolinas' pending filing with the NCUC to expand their HERO/Residential New Construction Program from the Progress territory into the Carolinas territory. Now that Duke Energy Progress has a new filing that is supported by the natural gas utilities, which did not support the prior filing, it has full industry and IOU utility support. <u>http://buildingnc.org/2020/01/31/updated- help-expand-duke-energys-residential- energy-efficiency-incentive-program/</u> "	The EPC added text to recommendation EE #14 stating "including programs such as <u>Duke</u> <u>Energy Carolinas</u> " <u>pending NCUC filing to</u> <u>expand</u> Duke Energy Progress' incentive for new construction built to or above the Energy Conservation Code's High Efficiency Residential Option ("HERO").
	Consider the value of initiatives designed to promote the competitive advantage of energy efficient homes "This recommendation could be strengthened by including a recommendation for a future requirement that all new and/or existing homes receive an energy rating to provide consumers, realtors and others optimal transparency in the EE of their home."	The EPC added text to recommendation EE #15 stating "or other energy efficiency ratings.
	Increase funding to the North Carolina Housing Trust Fund Suggest new recommendation for the NCHFA to increase the minimum energy efficiency standards of their Qualified Allocation Plan program for low income multifamily developers from the current level of roughly ENERGY STAR 2.0 to something more closely aligned with 3.0, and then stronger in the future. State and/or utility incentives would help these developers secure finances for additional EE upgrades going forward. <u>http://buildingnc.org/2020/07/25/provide- feedback-on-nchfas-2021-qap/</u>	In future meetings, the Energy Efficiency Committee will consider discussions on proposed NCHFA increase in the minimum energy efficiency standards of their Qualified Allocation Plan program for low income multifamily developers. The potential for State and/or utility incentives to help finance EE upgrade pilot projects should also be addressed.

Commenter	Summary of Comment	Response to Comment
Ryan Miller, North Carolina Building Performance Association	Monitor developments at the NC Building Code Council (NCBCC), particularly those that consider balancing issues of cost and policy in advancing energy efficient residential construction "We recommend an amendment to this recommendation that puts the focus on "balancing issues of the up-front costs of minimum energy efficiency requirements in residential construction with the long- term value and total cost of ownership, to ensure that homeowners and renters can capitalize on a lifetime of monthly utility bill savings that cost the builder around \$500 up-front and only increase in value over time as utility rates increase."	The EPC added text to recommendation EE #18 stating "because of the benefits to homeowners and renters."
	Improve the NCBCC by adding energy efficiency expertise to the Council's makeup "We recommend including a recommendation for the addition of an Energy seat that would be positioned to represent the EE and RE industries in code matters. There is a significant gap in education and experience in this area, which is only becoming greater as our energy codes become more complicated and the market demand for EE and RE continues to increase in and out of the code environment."	The EPC added text to recommendation EE #20 stating "One additional energy expert to represent the EE, RE and EV markets should be added to the Council's makeup."
	Support the burgeoning electric vehicle (EV) industry in the transportation sector of the North Carolina economy "We also recommend referencing a prior recommendation for an Energy seat being added to the NC Building Code Council that would be formally tasked with representing the EV market in code discussions and decisions. That role does not exist for EE, RE, EVs or Storage."	The EPC added text to recommendation EE #22 stating "The additional energy expert referred to in Recommendation #EE 20 will also represent the EV market."

Commenter	Summary of Comment	Response to Comment
Ryan Miller, North Carolina Building Performance Association	NCUC should commence a study on EE cost-effectiveness testing and select a consultant to analyze opportunities to improve EE program participation using current or new cost-effectiveness testing regulations and protocols "Duke Energy is likely transitioning from the Total Resource Cost Test (TRC) to the Utility Cost Test (UCT) for their cost effectiveness testing protocols at the end of this year, which would make the inclusion of non-energy benefits available for new programs for the 2022 calendar year. There is an active filing with the NCUC that makes this filing. Our industry supports this action fully. http://buildingnc.org/2020/01/26/ncbpa- releases-report-detailing-improvements- with-duke-energys-energy-efficiency- programs/"	The EPC will monitor Duke Energy's likely transition to the Utility Cost Test.
RTI International	The RTI, Duke University & East Carolina University Biogas Opportunities & Impacts Analysis Research Team offered comments about its forthcoming biogas report on: determining NC's biogas potential; modeling the technological and economic feasibility of developing NC's biogas resources; and the value of a biogas analysis. The planned (October, 2020) report will address: NC's biomethane potential; locations of biomethane feedstocks; amounts, types and the ability to develop feedstocks; costs of development to determine if it is a realistic option; and effects of biogas development on communities, the environment and the economy.	In the future, the EPC will review the final Report by the RTI, Duke University & East Carolina University Biogas Opportunities & Impacts Analysis Research Team. The EPC will consider requesting a presentation and overview of the findings in this report during a regularly scheduled EPC meeting. The findings in the preliminary Report addressing North Carolina's biogas potential, economic and technical feasibility, and an analysis of biogas's value will be a beneficial resource for the EPC.

Southern Environmental Law Center	<ul> <li>The SELC express deep concern about the EPC's recommendations in regards to swine-waste-derived biogas development in North Carolina. Biogas development has the potential to exacerbate existing environmental and public health impacts associated with the hog industry and generate additional, independent water and air quality impacts. Specifically, the draft Report fails to address the following:</li> <li>The devastating impacts to the State's air and water resources and human health associated with biogas development and the extent to which these costs are disproportionately borne by communities of color and low-wealth communities;</li> <li>The dubious climate benefits associated with biogas development by communities of color and low-wealth communities;</li> <li>The dubious climate benefits associated with biogas development by resources; and</li> <li>How accelerating biogas development would impact commitments by the hog industry to transition towards less damaging waste management</li> </ul>	The EPC added text to recommendation EE #4 stating "An analysis of the economic, social and environmental costs associated with the development of biogas should be conducted to assist with further efforts and leadership. The analysis should address the impact of swine waste-to-energy biogas on the state's air and water quality, a clean energy ranking for biogas as compared to other renewable energy sources, the impact of expanded biogas development on existing legal obligations borne by major biogas producers in the state, and advanced technologies that reduce concerns with existing biogas capture and distribution."
	damaging waste management practices. The Council must not support policies that accelerate development of biogas without fully and accurately analyzing the significant economic, social and environmental costs of doing so.	

### Steve Cavanaugh, Cavanaugh Solutions

To Whom It May Concern:

Thank you for the opportunity to review the Energy Policy Council 2020 Biennial Report. I want to voice my strong support for the continued development of the NC Biogas resources. The work that the Energy Policy Council is doing to continue to advance this critical resource is ground breaking. I fully support the recommendations in the report.

Sincerely,

Steve Cavanaugh

### **Unofficial Public Commenter**

Could not tell if the Energy Infrastructure Committee had spent any time understanding what Duke is working to accomplish through its Integrated Systems & Operations Project (ISOP) initiative but the outputs of that effort may go a long way in supporting the future which the EPC is considering. If they have not already done so, it might be a subject the council gets some exposure to. Also, it would give Duke a boost to move forward in a timely and effective manner.

### **David Doctor, E4 Carolinas**

Committee Members:

The comments herein are those of E4 Carolinas' President & CEO and do not represent the comments of E4 Carolinas Board of Directors or its individual members. Generally, the report is well written and the recommendations are well conceived. My comments below represent minor adjustments to make the report even more impactful.

- The number of recommendations by category are unbalanced and provide a skewed view of opportunity. For example, Energy Infrastructure (EI) has five recommendations; Energy Assurance (EA) has two; and Energy Efficiency (EE) has thirty-seven, consuming 8 pages of the report. Were the opportunities described for Energy Infrastructure and Energy Assurance disaggregated to the discrete level of the Energy Efficiency recommendations, I believe each would likewise have as many recommendations. I suggest that either the 37 EE recommendations be consolidated to represent groups of opportunity comparable to EI and EA or the other be disaggregated to provide balance.
- Recommendation EI 4: Renewable Natural Gas be clear that I support this recommendation. However, I believe to "get ahead" of critics the report should clearly identify that Renewable Natural Gas is methane (CH4), the same as is produced from fossil

### Attachment A

resources and as such its venting to the environment through inadequate capture and gathering technology and the routine operation of natural gas pipeline and distribution systems will pose the same climate risk as a like amount of natural gas produced from fossil sources. I believe the report should point out the advantage of using RNG in North Carolina versus fossil sources being the significant distance fossil natural gas must be transported to North Carolina posing increase risk of releasing methane to the environment.

- Energy Efficiency The majority of the recommendations are directed toward residential, commercial and governmental buildings. Only two deal directly with electric vehicles, two with alternative fuel vehicles and one with public transportation. Over a century federal, state and local governments have invested heavily in highway, road and related infrastructure which is specifically tailored to support fossil fuel vehicles (which are quite inefficient energy users). This public infrastructure investment gives the fossil fuel vehicle industry huge "inertia" in comparison to a competing technology such as electric vehicles. As when few of a state's citizens had fossil fuel vehicles a century ago and government made public investment to foster that industry, government should now make public investment to foster the advance of the electric vehicle industry. A recommendation for substantial highway related EV infrastructure investment should be included.
- Energy Efficiency Please refer to the Lawrence Livermore Laboratory's "<u>Sanke Diagram</u> [flowcharts.llnl.gov]" depicting U.S. energy use and "rejected energy"; which is the opportunity for energy efficiency gains. Note that the greatest opportunities for energy efficiency gains (the largest producers of rejected energy) are in the power generation and fossil fuel vehicle (Transportation) sectors. The report should have recommendations for energy efficiency gains in each of these categories. Residential and Commercial energy consumption is already relatively efficient when compared to power generation and transportation.
- Energy Innovation is not mentioned in the report and is a key driver in fostering change in all the report's recommendations. North Carolina has a collection of colleges, universities and research organizations which produce national/world- leading energy innovations, as do many of North Carolina's energy technology companies. These should be recognized in the report and a recommendation(s) included as to how these will be better engaged to accelerate and drive energy solutions in North Carolina.

Best regards,

David A. Doctor, President & CEO

### D. Ryan Miller, NC Building Performance Association

In response to Recommendation EE #1 - Note that HB330 from 2019, which passed the House 110-2, was not heard in the Senate during the 2020 legislative session due to opposition from Sen. Paul Newton. The bill would have established these requirements.

http://buildingnc.org/2020/05/21/policy-action-alert-all-pros-ask-your-state-senator-to-supporthb330-efficient-government-buildings-savings-act/

In response to Recommendation EE #2, EE #3, EE #4, EE #5, EE #6, EE #7, EE #8, EE #11, EE #12, EE #13, EE #17, EE #19, EE #21, EE #23, EE #24, EE #25, EE #26, EE #32, EE #33, EE #34, EE #35, EE #36 - NCBPA supports this recommendation fully.

In response to Recommendation EE #9 - NCBPA has submitted four code change proposals for the upcoming September 1, 2020 meeting. One of the proposals includes the recommendation for third-party commissioning. If the proposal makes it through the NC Building Code Council process, this recommendation will be adopted, in part. If not, we may seek legislative action to override the NCBCC's denial of the proposal. <u>http://buildingnc.org/2020/08/02/ncbpa-members-submit-four-building-code-changes-in-support-of-commercial-commissioning/</u>

In response to Recommendation EE #10 - Recommend amending the PACE language to clearly reflect Commercial PACE (C-PACE) only, as Residential PACE is essentially not possible at the state level in NC (and all other states that do not have existing legislation) due to federal regulatory policies with Fannie Mae and Freddie Mac. A significant barrier to enabling C-PACE is opposition from the Treasurer's office, which has continued without resolution since 2017. http://buildingnc.org/strategic-initiatives/cpace/

In response to Recommendation EE #14 - Recommend that this recommendation supports Duke Energy Carolinas' pending filing with the NCUC to expand their HERO/Residential New Construction Program from the Progress territory into the Carolinas territory. The filing has been underway for more than a year and the new version should be reviewed by the NCUC in the coming weeks. Now that Duke Energy Progress has a new filing that is supported by the natural gas utilities, which did not support the prior filing, it has full industry and IOU utility support. http://buildingnc.org/2020/01/31/updated-help-expand-duke-energys-residential-energy-efficiency-incentive-program/

In response to Recommendation EE #15 - This recommendation could be strengthened by including a recommendation for a future requirement that all new and/or existing homes receive an energy rating to provide consumers, realtors and others optimal transparency in the EE of their home.

In response to Recommendation EE #16 - Suggest new recommendation somewhat related to this that recommends the NCHFA to increase the minimum energy efficiency standards of their Qualified Allocation Plan program for low income multifamily developers from the current level of roughly ENERGY STAR 2.0 to something more closely aligned with 3.0, and then stronger in the future. State and/or utility incentives to help these developers finance the first one or two projects with additional EE upgrades would help secure them in all developments going forward. http://buildingnc.org/2020/07/25/provide-feedback-on-nchfas-2021-qap/

### Attachment A

In response to Recommendation EE #18 - We recommend an amendment to this recommendation that puts the focus on "balancing issues of the up-front costs of minimum energy efficiency requirements in residential construction with the long-term value and total cost of ownership, to ensure that homeowners and renters can capitalize on a lifetime of monthly utility bill savings that cost the builder around \$500 up-front and only increase in value over time as utility rates increase." In response to Recommendation EE #20 - We recommend including a recommendation for the addition of an Energy seat that would be positioned to represent the EE and RE industries in code matters. There is a significant gap in education and experience in this area, which is only becoming greater as our energy codes become more complicated and the market demand for EE and RE continues to increase in and out of the code environment.

In response to Recommendation # 22 - NCBPA supports this recommendation fully. We also recommend referencing a prior recommendation for an Energy seat being added to the NC Building Code Council that would be formally tasked with representing the EV market in code discussions and decisions. That role does not exist for EE, RE, EVs or Storage.

In response to Recommendation #37 - Duke Energy is likely transitioning from the Total Resource Cost Test (TRC) to the Utility Cost Test (UCT) for their cost effectiveness testing protocols at the end of this year, which would make the inclusion of non-energy benefits available for new programs for the 2022 calendar year. There is an active filing with the NCUC that makes this filing. Our industry supports this action fully. <u>http://buildingnc.org/2020/01/26/ncbpa-releases-report-detailing-improvements-with-duke-energys-energy-efficiency-programs/</u>

D. Ryan Miller, NC Building Performance Association

### Attachment A

### To: NC Energy Policy Council

### From: RTI International (RTI), on behalf of the RTI, Duke University and East Carolina University Biogas Opportunities and Impacts Analysis Research Team<sup>1</sup>

#### Date: August 8, 2020

#### Re: Comments to the Draft 2020 EPC Biennial Report

In the 2018 report, the NC Energy Policy Council (EPC) recognized North Carolina's considerable biogas resource potential and discussed the benefits of its use in terms of providing a renewable energy resource, providing economic and environmental benefits and mitigating greenhouse gas (GHG) emissions. It then recognized that despite this considerable potential, the state's biogas resources and the options for their use are not adequately understood, which, in turn, impedes the appropriate development of biogas resources and can hamper policy makers in the implementation of effective measures to support the appropriate and maximum development of biogas resources in ways that enhance beneficial economic, environmental and community outcomes related to biogas development.

To address this information gap and help the state in better integrating biogas resources into its energy and climate strategies while maximizing and/or mitigating the economic and, ultimately, "promote and develop North Carolina's bioenergy resources and deployment"<sup>2</sup>, environmental and community benefits and impacts of biogas development, the EPC made a series of recommendations in its 2018 Biennial Report designed to establish an accurate assessment of the state's full biogas resource potential (in other words, an up-to-date biogas resource inventory) considering currently available end uses for biogas (including fueling public transportation fleets); based on the identification of end uses and the technological and economic factors associated with achieving those end uses, a determination of the state's realistic biogas production potential; and identification of the environmental, economic and community consequences associated with biogas development by end use. In turn, the EPC sought recommendations for maximizing biogas use, all of which was to be incorporated into the EPC's 2020 report and recommendations.<sup>3</sup>

<sup>1</sup> RTI wishes to acknowledge the generous support of Duke Energy in funding this analysis.

<sup>2</sup> EPC 2018 Biennial Report. Note that although the term "bioenergy" includes all energy derived from organic materials, regardless of production method or feedstock, this analysis focuses only on biomethane, which is derived from the anaerobic digestion of organic materials, including but not limited to a variety of organic waste materials.

<sup>3</sup> The recommendations included:

1. Developing a bioenergy resource inventory and economic impact analysis; establish goals for the capture and refining of biogas into renewable natural gas for distribution; and goals for incorporation of biogas-derived natural gas into the State's transportation fuels program for State fleets and public transportation.

These comments include a report of the results of the tasks completed thus far in fulfillment of the EPC's 2018 recommendations and a description of the work still underway, the results of which are expected to be published this October after appropriate peer review.<sup>4</sup> These comments therefore include only those portions of the analysis that have been thoroughly scrutinized by the full research team as well as appropriate stakeholders and peer reviewers.

### I. Determining North Carolina's Total Biogas Potential<sup>5</sup>

Regarding the bioenergy resources of the state related to biogas, findings thus far include:

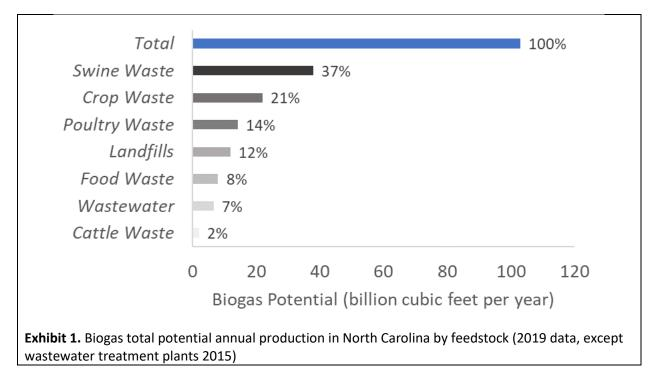
- The total biogas generation potential in North Carolina is approximately 105 billion cubic feet per year, with a total heating value of 63 trillion BTU and a power capacity of 2.1 GW.
- The total associated emissions reduction potential in equivalent CO<sub>2</sub> from using biogas for North Carolina is estimated at 5.2 million metric tons carbon dioxide equivalents (MMTCO<sub>2</sub>e) annually.
- Biogas using animal waste as feedstock accounts for 53% of the total biogas potential in North Carolina (see **Exhibit 1**), with swine waste making up the largest animal waste feedstock resource.
- The five counties with the highest biogas potential are Sampson, Duplin, Bladen, Wayne, and Robeson (see **Exhibit 2**), where most of the pork production occurs.

With respect to biomethane sources, feedstocks can be broken down into seven source categories, as depicted below in **Exhibit 1**. **Exhibit 1** underscores that biomethane produced from swine waste feedstocks is by far the largest source category, followed by crop waste and waste from poultry operations.

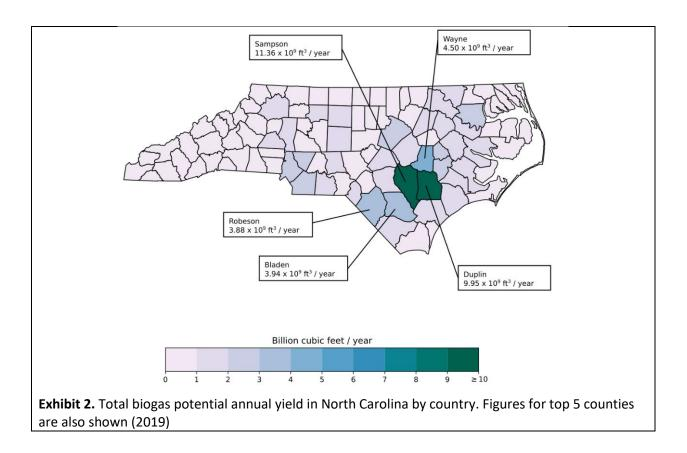
- 2. Conducting [an] economic impact analysis including analyses of environmental and community benefits and impacts, for the beneficial and optimum utilization of the State's bioenergy resources.
- 3. Creating a bioenergy resource inventory for North Carolina based on input from industry, regulatory, and academic sources that are current and specific to North Carolina.
- 4. Completing and summarizing the results of this work in the 2020 Biennial report of this Council.

<sup>4</sup> See Footnote 2 of the 2020 Draft EPC Biennial Report. Pursuant to the EPC's 2018 recommendations stated in Footnote 3, the research team will provide a complete report of its findings on or before October 31, 2020, which it will submit to the EPC for publication and consideration in its future activities and recommendations and which it will submit to the Department of Environmental Quality in its role in supporting the EPC and with respect to its role related to setting the state's clean energy plan, which anticipates relying on the final biogas analysis in setting the state's clean energy policy related to biogas. Note that disruptions resulting from the COVID-19 pandemic have delayed execution of portions of the analysis, particularly completion of the economic, environmental and community impacts analysis.

<sup>5</sup> This data will be made visible to the public.



Mapping North Carolina's total biomethane potential shows a concentration of biogas potential in five Coastal Plain counties, including Sampson and Duplin with the highest biomethane potential, followed by Bladen, Wayne, and Robeson Counties (see **Exhibit 2**). Mapping biogas potential by county reinforces swine waste's lead in biomethane production potential, as the five counties match the counties with the highest pork production, which collectively are home to the majority of North Carolina's 2,100+ swine farms. As part of the forthcoming economic, environmental and community impacts analysis, the team will consider the feedstock/biogas production potential of each of North Carolina's counties and feedstock potential by local distribution company (LDC) territory which the team expects will aid in the development of statewide policy to encourage biogas development, such as a renewable natural gas (RNG) standard or low carbon fuel standard, as recommended by the EPC in the draft 2020 biennial report.

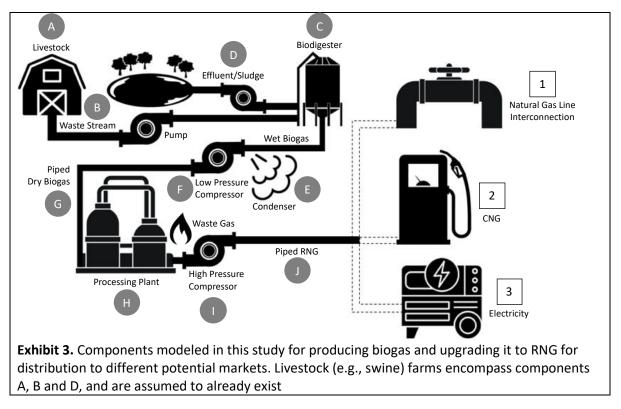


## II. Modeling the Technological and Economic Feasibility of Developing North Carolina's Biogas Resources

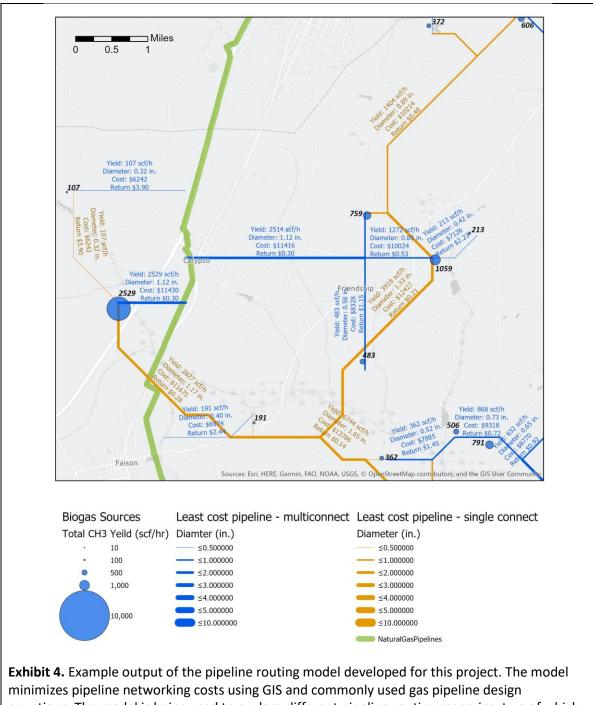
To determine the technological and economic feasibility of biogas development, which will help in ascertaining the state's actual biogas production potential and aid policy makers in identifying effective measures to help North Carolina meet its biogas potential, the team has undertaken the development of an iterative economic and geospatial model for analyzing different biogas production, distribution and market scenarios. The model takes into account the many variables that influence biogas production and makes it possible to adjust specific variables, such as equipment costs, payments and/or mandates and infrastructure configurations, to predict how such adjustments will influence overall production.

The accomplishments to date regarding development and application of the iterative economic and geospatial model are listed below. Note that the model thus far has been applied to swine waste feedstocks. Once satisfactorily applied to swine waste feedstocks, the model will be applied to other feedstock categories.

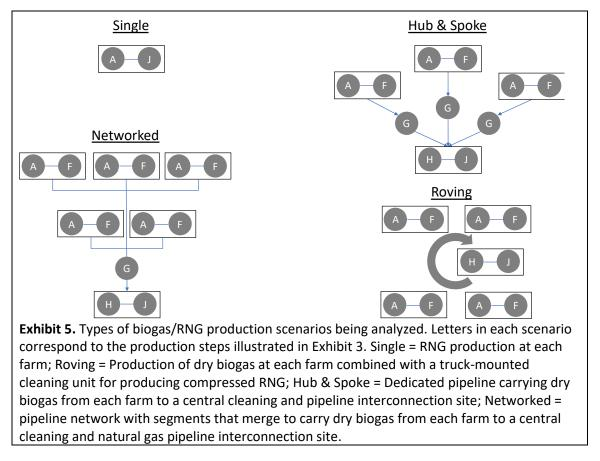
 We have developed updated capital cost (CAPEX) and operating cost (OPEX) curves for a number of the major system components used to generate biogas and upgrade it into marketable RNG, based on generally accepted systems used in North Carolina for the capture of biogas and production of RNG. The updated cost curves are for six different types of anaerobic digesters (ADs) (Exhibit 3C), dewatering units (Exhibit 3E), five different types of cleaning technologies that remove carbon dioxide and other impurities in upgrading the biogas to RNG (Exhibit 3H), and low- and high-pressure compressors (Exhibits 3F & 3I) for (respectively) piping the biogas to collection sites and compressing it for either injection into existing natural gas transmission/distribution pipelines or for transport via compressed natural gas (CNG) tanker trucks.



2. We have also developed a new pipeline routing model for analyzing different pipeline buildout scenarios. The model operates in two stages. The first stage uses geographic information systems (GIS) to find the least cost path for a single pipeline or a network of pipelines connecting one or more farms, respectively, to a biogas processing site located some distance away (Exhibit 4). The routing algorithm accounts for different cost multipliers in constructing a pipeline across specific types of terrain (e.g., flat vs. hilly, and open land vs. populated areas). The second stage of the model then sizes the pipeline, or the segments of a pipeline network based on the discharge and pressure of the biogas being moved through each segment. This stage of the model also applies a CAPEX and OPEX cost curve to estimate the cost to build each pipeline segment (Exhibit 4). These costs can then be summed to yield the overall cost of a pipeline network.



minimizes pipeline networking costs using GIS and commonly used gas pipeline design equations. The model is being used to explore different pipeline routing scenarios, two of which are illustrated here: (1) All swine farms shown (blue circles) are networked (tan lines) to a single interconnection site with an existing natural gas pipeline through the area (green line), and (2) farms are broken into smaller networks that link to the natural gas pipeline at multiple interconnection sites (blue lines) 3. We have modularized our modeling of the biogas components and integrated these with the two-stage pipeline model to simulate and analyze different biogas and RNG production scenarios in North Carolina. Specific examples of the scenarios we are exploring are schematized in Exhibit 5. They range from modeling RNG production onsite at each farm to networking farms in different configurations so that we can identify economic tradeoffs between the configurations. For example, one comparison we are working on now is the cost effectiveness of dewatering the biogas at each farm before piping it under higher pressure to a central cleaning facility versus piping the biogas while it is still wet under lower pressures to the facility where it would be dewatered before cleaning. The former case allows for the use of smaller diameter, lower cost pipelines but requires a costly dewatering unit at each farm, while in the latter case, there would be only one dewatering unit per multiple farms, but the pipelines from these farms would need to be larger diameter and thus higher cost.



Preliminary results from our analysis indicates that producing RNG at all individual farms is not an economically viable strategy. Results for the single scenario, i.e., production of RNG at each farm followed by compression to >3,000 psi for offsite transport in tanker trucks, are summarized in the stacked marginal supply curves shown in **Exhibit 6**. This scenario can have several applications including the use of RNG as a transportation fuel in the form of compressed

natural gas (CNG) for State fleets and public transportation.<sup>6</sup> In **Exhibit 6**, the x-axis is the *cumulative biogas potential* from NC swine farms, and the y-axis is the levelized cost of energy (LCOE) for each RNG system component included in the scenario. These components are ambient-temperature in-ground covered AD, dewatering unit, cleaning unit, and high-pressure compressor. The component LCOEs are calculated following the approach of Lazard<sup>7</sup> and using the following financial assumptions: a debt-to-equity ratio for the project CAPEX of 60%:40% at a debt rate of 5% and an equity rate of 15%, a project lifetime of 20 years, a combined Federal and State tax rate of 28%, and a 5-year modified accelerated cost reduction depreciation schedule. The component LCOEs are calculated for each swine farm. RNG production from the farms are then ordered into a running sum from lowest to highest LCOE.

The blue box included in the plot to the right spans two end-member RNG production amounts. The right side of box is the maximum annual amount of energy in the animal waste from all the NC swine farms. This amount is based on laboratory measurements of the methane content in the waste. Consequently, the amount represents the total annual methane resource potential of the swine industry in the state, ~24 million MMBtu/y. The left side of the box is amount of this resource potential that is technically recoverable from the waste using the ambient-temperature in-ground covered AD technology, ~7 million MMBtu/y or about 30% of the resource potential.

The stacked marginal supply curves plot to the left of the blue box because they represent the amount of economically recoverable methane at a given LCOE. The stack consists of the marginal supply curves for each component in the RNG scenario in the order that the components would be arranged, so the curve for the AD cover is first and the curve for the high-pressure compressor is last. Each curve is added to the previous curve to show combined LCOE at any stage in the assembly of the overall RNG system. Gaps between the curves then equal the LCOE for each system component. Note that the biggest cost components are the dewatering unit and the cleaning unit. At any production level, these units represent 36% and 58% of the total LCOE, respectively, or together almost 95% of the cost of an onsite RNG system.

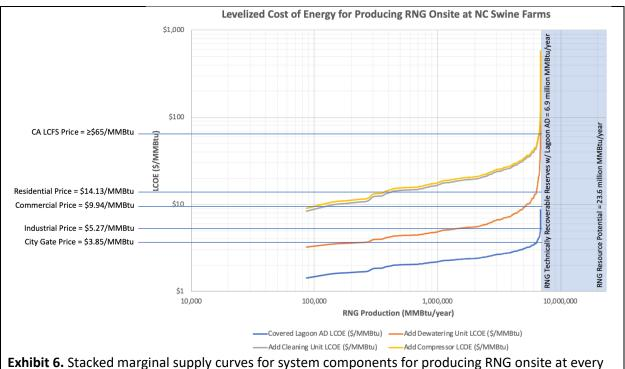
For the most part, the estimated onsite compressed RNG LCOEs are not cost competitive with current natural gas prices in North Carolina. For example, although the plot indicates that up to 425,000 MMBtu/y can be produced from swine farms at a LCOE less than what home owners paid for natural gas in April 2020 (see Residential Price, Fig. 6), the RNG LCOE does not include delivery costs while the residential price does. Furthermore, that amount of RNG would be produced from just the 12 largest swine farms in NC. For the remaining 2,028 farms, onsite LCOE would be too expensive to invest in. If, however, RNG can be injected into the State's natural gas pipeline and credits for this injection sold to a regulated entity to comply with the

<sup>6</sup> See Recommendation #2 in the EPC 2018 Biennial Report.

<sup>7</sup> See slide 13 in <u>https://www.lazard.com/media/451086/lazards-levelized-cost-of-energy-version-130-vf.pdf</u>

California Low Carbon Fuel Standard mandate, then, assuming a 10% profit margin, we estimate that it would be economic for 1,547 NC swine farms to produce RNG onsite.

In many respects, the results highlighted in **Exhibit 6** represent the highest cost scenario for RNG production in the State. By networking farms and directing their biogas production to centrally located cleaning station sites where the biogas can be upgraded into RNG, compressed and directly injected into existing gas pipelines, economies of scale would be achieved that could significantly reduce the overall LCOE for RNG, though with some amount offset due to the added cost of the pipeline network. Determining what these cost reductions might be is what we are working on now. However, even at this point, it is clear that if the State were to help subsidize either the overall cost of RNG production, or even just a component of it, such as the cost to interconnect with an existing natural gas pipeline, the economics and potential growth of RNG production in the state would receive a significant boost.



**Exhibit 6.** Stacked marginal supply curves for system components for producing RNG onsite at every NC swine farm and compressing it to > 3000 psi for transport offsite in CNG tanker trucks. Farm production calculated from allowable animal counts for each farm based on its regulated activity (e.g., farrow-to-wean, feeder-to-finish, etc.). State natural gas prices demarcated along the left side of the figure are from the United States Energy Information Administration for April 2020,<sup>8</sup> while the California Low Carbon Fuel Standard price is for the week of July 20-26, 2020.<sup>9</sup> See text for further details.

<sup>&</sup>lt;sup>8</sup> Retrieved from <u>https://www.eia.gov/dnav/ng/ng\_pri\_sum\_dcu\_SNC\_m.htm</u>

<sup>&</sup>lt;sup>9</sup> Retrieved from <u>https://ww3.arb.ca.gov/fuels/lcfs/credit/lrtweeklycreditreports.htm</u>

To make realistic predictions of what the state could expect to produce for the various feedstock categories identified in the inventory, beyond swine waste, and what payments and incentives would be needed to induce further production, the team will compare production costs to available payments for biogas, as described above and also including payments for electricity pursuant to North Carolina's Renewable Energy and Energy Efficiency Portfolio Standard, payments for carbon reductions associated with the biogas produced, either folded into the price of the biogas or RNG, as is the case with the California Low Carbon Fuel Standard (via a carbon intensity score) or available as a separate payment for carbon offsets, payments pursuant to the federal Renewable Fuel Standard program, and/or payments for use as a transportation fuel (see EPC 2018 Bioenergy Recommendation #2). The team will also consider other uses for biogas beyond energy-related uses.

Led by East Carolina University, the team will complete its economic, environmental and community impact analysis to determine the effects of the various biogas production options identified by the model and overall analysis. Finally, the results of the various components of the analysis will be used to identify goals related to biogas development, such as for the capture and refining of biogas into RNG for distribution, the use of biogas as a renewable transportation fuel for state fleets and/or for public transportation use, and on-site uses for biogas where distribution is not feasible.

### III. Value of the Biogas Analysis

Fully understanding North Carolina's biomethane potential, the options for its use and the economic, environmental and community effects related to its development is extremely important, particularly considering the significant amount of biogas the state could produce and the mitigating effects biogas development could have on the state's greenhouse gas emissions and renewable energy goals. With such information, state policy makers can appreciate how biomethane fits into the state's energy and climate planning processes as well as supports those goals and how to match biogas to its best and highest uses. Furthermore, knowing where biomethane feedstocks are located, how much, which types and the ability to develop them, also helps policymakers, feedstock producers, developers and those entities that will be relied upon to process and transport the gas (including, but not limited to, local distribution companies) and the entities responsible for regulating them, leads to better longterm planning and more efficient results. In addition, accurate information related to biogas development costs can help feedstock owners understand whether biogas development is a realistic option and, if so, what development will entail. Finally, knowledge about the effects of biogas development on communities, the environment and the economy can address uncertainties about the efficacy of biogas development and aid in abating any potential risks, which in turn paves the way for more effective and harmonious resource use.

The research team appreciates the opportunity to comment to the draft 2020 biennial report and looks forward to submitting its full biogas report by the end of October 2020.

### Southern Environmental Law Center

Telephone 919-967-1450

601 WEST ROSEMARY STREET, SUITE 220 CHAPEL HILL, NC 27516-2356 Facsimile 919-929-9421

August 7, 2020

Via E-Mail

North Carolina Energy Policy Council 217 West Jones Street Raleigh, NC 27603 <u>SEO.publiccomments@ncdenr.gov</u>

## **RE:** Comments on the North Carolina Energy Policy Council's draft 2020 Biennial Report

Dear North Carolina Energy Policy Council Members:

The Southern Environmental Law Center submits these comments on behalf of the Rural Empowerment Association for Community Help ("REACH"), Center for Biological Diversity, Coastal Carolina Riverwatch, Crystal Coast Waterkeeper, Food & Water Watch, North Carolina Conservation Network, North Carolina Environmental Justice Network, Sound Rivers, Inc., Waterkeeper Alliance, Winyah Rivers Alliance, and White Oak-New Riverkeeper Alliance regarding the North Carolina Energy Policy Council's ("EPC" or "Council") draft 2020 Biennial Report ("the Draft Report"). The undersigned write to express deep concern regarding the Draft Report's recommendations related to swine-waste derived biogas development in North Carolina. We urge the Council to revisit these recommendations and commit to fully studying the impacts that swine waste-to-energy biogas ("biogas") development and distribution would have on the environment and public health of communities in North Carolina prior to pursuing policies that would accelerate biogas development.<sup>1</sup>

<sup>&</sup>lt;sup>1</sup> The Southern Environmental Law Center and several of the undersigned groups submitted comments expressing concern regarding the inclusion of biogas in North Carolina's draft Clean Energy Plan on July 30, 2019 (Attachment

As an initial matter, the Draft Report puts the cart before the horse, recommending the adoption of policies that accelerate biogas development before fully considering the costs *and* benefits of such an undertaking.<sup>2</sup> In particular, the Draft Report assumes the existence of and recommends quantifying environmental and economic benefits associated with biogas development, but fails to recommend further research into or consideration of the serious and well-documented environmental and public health impacts associated with proposed biogas development in North Carolina.

As described in detail below, the Draft Report fails to take into account three important considerations:

- the devastating impacts to the State's air and water resources and human health associated with biogas development and the extent to which these costs are disproportionately borne by communities of color and low-wealth communities;
- the dubious climate benefits associated with biogas compared to true clean energy resources; and
- how accelerating biogas development would impact commitments by the hog industry to transition towards less damaging waste management practices.

Biogas development has potential to exacerbate existing environmental and public health impacts associated with the hog industry and generate additional, independent water and air quality impacts. The Council must not support policies that accelerate development of biogas

<sup>1).</sup> Many of the undersigned groups also authored a 2018 Biogas Position Statement taking the position that all swine-derived biogas operations must adopt environmentally superior technologies (Attachment 2).

<sup>&</sup>lt;sup>2</sup> ENERGY POLICY COUNCIL 2020 BIENNIAL REPORT: DRAFT FOR PUBLIC COMMENT 13 (July 2020) [hereinafter "Draft Report"] ("The following actions are recommended to further and more comprehensively develop the State's biogas resource potential").

A-80

without fully and accurately analyzing the significant economic, social, and environmental costs of doing so.

### I. <u>Any environmental benefits from biogas production and distribution are</u> <u>outweighed by significant environmental and public health impacts</u>

The Draft Report discusses at length the "potential environmental benefits" of biogas production, but altogether fails to consider potential environmental costs.<sup>3</sup> The Draft Report's sole mention of negative environmental and public health impacts comes in a footnote, where stakeholders' concerns about air and water pollution are summarily dismissed with a vague reference to "add-on treatment technologies" that could be used to mitigate these impacts.<sup>4</sup> Given the serious and well-documented environmental and public health impacts caused by swine-derived biogas development and the lagoon and sprayfield system on which it relies, and the fact that these impacts disproportionately affect communities of color and low wealth communities, the Draft Report's failure to meaningfully consider the costs of biogas development is unjustifiable.

## A. The lagoon and sprayfield system imposes significant environmental and public health impacts on North Carolina communities

Biogas is produced at industrial hog operations by installing covers—most commonly anaerobic digesters—over existing hog waste lagoons.<sup>5</sup> In North Carolina, these lagoons are part of the outdated and environmentally unsustainable lagoon and sprayfield system used for animal waste management. Under this system, hog feces and urine are stored in often unlined and openair pits and the liquid waste is subsequently sprayed onto nearby cropland. This waste

<sup>&</sup>lt;sup>3</sup> See Draft Report at 14, 27-30.

 $<sup>^{4}</sup>$  *Id.* at 28, n. 16.

<sup>&</sup>lt;sup>5</sup> See, e.g., AgSTAR: Livestock Anaerobic Digester Database, EPA (Jan. 2019), <u>https://www.epa.gov/agstar/</u> <u>livestock-anaerobic-digester-database</u> (noting that of the 10 voluntarily reported biogas projects in North Carolina, six use covered lagoon technology).

management system pollutes the State's waterways, air, and the ecosystems that rely on them; harms the public health of communities that live nearby or downstream of industrial hog operations; and creates noxious odors that impact the livelihoods of people living near these operations, with a disproportionate impact on Native Americans, Latinx, and Black Americans.<sup>6</sup>

Liquid swine waste can intrude into groundwater via cracks in lined lagoons, or by seeping directly through lagoons.<sup>7</sup> When wastewater from hog waste lagoons is sprayed on fields, over-application or improper irrigation techniques can result in nutrient-laden swine waste discharging directly into nearby streams and rivers.<sup>8</sup> Once hog waste infiltrates surface or groundwater, the large amounts of nitrogen and phosphorus contained in the waste can wreak ecological havoc and cause harmful algal blooms; fish kills; acidification of soils and aquatic ecosystems; heavy metal accumulation in sediments, aquatic life, and plant and animal tissue; excessive salt buildup; eutrophication of rivers and estuaries; and consequent species and ecological community changes.<sup>9</sup>

The human health impacts of the lagoon and sprayfield waste management system are similarly devastating. A 2018 study published in the *North Carolina Medical Journal* found that

<sup>6</sup> Letter from Lilian Dorka, Director of External Civil Rights Compliance with U.S. Envtl. Protection Agency, to William Ross, Acting Secretary of N.C. DEQ (Jan. 12, 2017), <u>https://www.epa.gov/sites/production/files/2018-05/documents/letter\_of\_concern\_to\_william\_g\_ross\_nc\_deq\_re\_admin\_complaint\_11r-14-r4\_.pdf</u> (expressing "deep concern about the possibility that African Americans, Latinos, and Native Americans have been subjected to discrimination as the result of NC DEQ's" permitting system for industrial hog operations) [hereinafter "Letter from Lilian Dorka"); *See* ROBBIN MARKS, NAT. RES. DEF. COUNCIL, CESSPOOLS OF SHAME: HOW FACTORY FARM LAGOONS AND SPRAYFIELDS THREATEN ENVIRONMENTAL AND PUBLIC HEALTH 33 (2001), <u>https://www.nrdc.org/sites/default/files/cesspools.pdf</u>; *see also* Steve Wing et al., *Environmental Injustice in North Carolina's Hog Industry*, 108 ENVTL. HEALTH PERSP. 225, 225 (2000) (noting that this is a particular problem in eastern North Carolina, where a high water table allows for easy groundwater intrusion). In fact, just a couple months ago 3.5 million gallons of hog waste spilled from a hog lagoon in Sampson County. Lisa Sorg, *Partial hog lagoons breach spills 3 million gallons of feces, urine in Sampson County*, N.C. POLICY WATCH (June 15, 2020) http://pulse.ncpolicywatch.org/2020/06/15/partial-hog-lagoon-breach-spills-3-million-gallons-of-feces-urine-in-sampson-county/.

<sup>&</sup>lt;sup>7</sup> See MARKS, supra note 7, at 28; see also Wing, supra note 6.

<sup>&</sup>lt;sup>8</sup> MARKS, *supra* note 7, at 28.

<sup>&</sup>lt;sup>9</sup> Id.

residents who live near industrial hog operations in eastern North Carolina that use the lagoon and sprayfield system have higher death rates from causes such as anemia, kidney disease, tuberculosis, and low birth weight than residents who live further away from such operations.<sup>10</sup> Researchers noted that these impacts are not a result of multiple demographic, behavioral, or socioeconomic factors present, but rather are "due to the additional impact of multiple industrial hog facilities located in this area."<sup>11</sup> Other research found that the same heavy metal and salt accumulation that affects wildlife can cause cancer, hair loss, liver dysfunction, and anemia in humans.<sup>12</sup> Ammonia emissions from lagoons cause eye irritation and are partially responsible for noxious smell.<sup>13</sup> Gaseous hydrogen sulfide also causes eye irritation, in addition to irritation of the nose and throat, as well as loss of consciousness, seizures, and even death.<sup>14</sup> Airborne particulate matter and swine waste effluent are also associated with a host of respiratory ailments.<sup>15</sup> Near constant exposure to pollution and odors are linked to mental health impacts, such as greater levels of self-reported depression and anxiety among residents living near these facilities.<sup>16</sup>

 <sup>&</sup>lt;sup>10</sup> Julia Kravchenko et al., Mortality and Health Outcomes in North Carolina Communities Located in Close Proximity to Hog Concentrated Animal Feeding Operations, 79 N.C. MED. J. 278, 278 (2018).
 <sup>11</sup> Id. at 286.

<sup>&</sup>lt;sup>12</sup> MARKS, *supra* note 7, at 32–33.

<sup>&</sup>lt;sup>13</sup> *Id.* at 18. As mentioned below, there is evidence that the anaerobic digestion required to produce biogas increases output of ammonia from waste lagoons.

<sup>&</sup>lt;sup>14</sup> *Id*.

<sup>&</sup>lt;sup>15</sup> See, e.g., Peter S. Thorne, Environmental Health Impacts of Concentrated Animal Feeding Operations: Anticipating Hazards--Searching for Solutions, 115(2) ENVTL. HEALTH PERSP. 296, 296–97 (2007).

<sup>&</sup>lt;sup>16</sup> Susan S. Schiffman et al., *The Effect of Environmental Odors Emanating from Commercial Swine Operations on the Mood of Nearby Residents*, 37(4) BRAIN RES. BULL. 369, 371 (1995). Communities located near hog operations also experience social and economic burdens. In a Letter of Concern sent to North Carolina's Department of Environmental Quality in 2017, the United States Environmental Protection Agency ("EPA") noted lost opportunities for recreation in and around nearby ponds streams; a "loss of community" as young people leave their blighted hometowns and do not and return; and the lost enjoyment of outdoor gatherings and celebrations as people are increasingly forced to move their lives indoors to avoid overwhelming, nauseating odors from nearby hog operations. Letter from Lilian Dorka, *supra* note 6.

## **B.** Swine-waste derived biogas development will exacerbate the lagoon and sprayfield system's environmental and public health impacts

Biogas development will only exacerbate the environmental and public health issues discussed above. Biogas is produced from animal waste lagoons through the process of anaerobic digestion, which causes methane to build up under a lagoon cover.<sup>17</sup> Hog waste lagoon covers cause the liquid manure stored in a covered facility to have 3.5 times more nitrogen compared to manure slurry in an open lagoon.<sup>18</sup> This means that *less* liquid waste from a covered lagoon is needed to fertilize crops relative to an uncovered lagoon.<sup>19</sup> When a covered lagoon's contents are subsequently sprayed onto fields, the risk of over-application of nitrogen is heightened, increasing the risk of excess pollution in nearby surface waters and groundwater. Furthermore, the risks posed by leakage from both lined and unlined lagoons increase as the waste within the lagoons becomes increasingly concentrated by anaerobic digestion.

At best, capping hog waste lagoons for biogas production may marginally reduce the odors which stem from hog waste lagoons. However, none of the other air quality impacts of the lagoon and sprayfield system would be mitigated by capping lagoons. Confinement barns, where swine are raised, will continue to emit airborne contaminants, including gases, odors and microorganisms stemming from manure decomposition even when lagoons are capped with

<sup>&</sup>lt;sup>17</sup> Anaerobic Digestion and its Applications, U.S. ENVTL. PROTECTION AGENCY (Oct. 2015),

https://www.americanbiogascouncil.org/pdf/AD%20and%20Applications-finalcls.pdf; How Does Anaerobic Digestion Work?, U.S. ENVTL. PROTECTION AGENCY, AGSTAR, <u>https://www.epa.gov/agstar/how-does-anaerobic-digestion-work</u>.

<sup>&</sup>lt;sup>18</sup> S.G. LUPIS, N. EMBERTSON & J.G. DAVIS, COLORADO STATE UNIVERSITY EXTENSION, BEST MANAGEMENT PRACTICES FOR REDUCING AMMONIA EMISSIONS, <u>https://extension.colostate.edu/topic-areas/agriculture/best-management-practices-for-reducing-ammonia-emissions-lagoon-covers-1-631b/.</u>

<sup>&</sup>lt;sup>19</sup> Joe H. Harrison et al., *Transformation and Agronomic Use of Nutrients from Digester Effluent*, EXTENSION.ORG (May 17, 2013), <u>http://articles.extension.org/pages/67900/transformation-and-agronomic-use-of-nutrients-from-digester-effluent</u>.

anaerobic digesters.<sup>20</sup> Odors from the land application of swine waste will also continue to pose the same risks to human health when lagoons are covered.

Without the inclusion of additional technology—such as advanced denitrification systems or barn scrapers, for example—covering hog waste lagoons does not improve, and will in fact exacerbate and entrench the lagoon and sprayfield system's devastating environmental and public health impacts.

## C. Biogas upgrading and transport infrastructure negatively impacts air and water quality

Biogas infrastructure poses distinct risks to air and water quality above and beyond those generated by the hog industry's waste management practices. Both biogas upgrading facilities, which process the methane from individual hog operations, and individual hog operations emit significant quantities of SO2,<sup>21</sup> a precursor to the formation of fine particulate matter, or PM2.5.<sup>22</sup> PM2.5 can be harmful to children, people with asthma,<sup>23</sup> and those with compromised respiratory systems.<sup>24</sup> These impacts are especially alarming in this age of widespread respiratory illness. Research shows that people who live for years in counties with high levels of fine particulate matter pollution are more likely to experience respiratory health problems, and more likely to die from COVID-19, than people who live in regions with even slightly reduced

<sup>&</sup>lt;sup>20</sup> See, e.g., Kristen James et. al., Characterizing Ammonia Emissions From a Commercial Mechanically Ventilated Swine Finishing Facility and an Anaerobic Waste Lagoon in North Carolina, 3 ATMOSPHERIC POLLUTION RESEARCH 279, 283–84 (2012).

<sup>&</sup>lt;sup>21</sup> See, e.g., BF Grady Rd. Revised Air Quality Permit Application, App. B at 5 ("Form B") (Feb. 26, 2020) (detailing the facility's expected and potential emissions of criteria air pollutants).

<sup>&</sup>lt;sup>22</sup> "Sulfur Dioxide Basics," EPA, <u>https://www.epa.gov/so2-pollution/sulfur-dioxide-basics#effects</u>.

<sup>&</sup>lt;sup>23</sup> See S. Envtl. Law Ctr., Comments on Draft Air Quality Permit Number 10644R00 for Align Renewable Natural Gas, LLC Grady Road Upgrading Facility, at 30 (June 16, 2020) [on file with SELC].

<sup>&</sup>lt;sup>24</sup> CARRIE HRIBAR, NAT'L ASSOC. OF LOCAL BDS. OF HEALTH, UNDERSTANDING CONCENTRATED ANIMAL FEEDING OPERATIONS AND THEIR IMPACT ON COMMUNITIES 6 (2010) ("There is consistent evidence suggesting that factory farms increase asthma in neighboring communities.").

A-85

PM2.5 emissions.<sup>25</sup> Furthermore, biogas development is North Carolina would be located in predominantly communities of color, potentially further compromising air quality for populations that are already vulnerable to respiratory disease.<sup>26</sup>

In addition, pipelines used to transport raw biogas and processed natural gas may have significant local water quality impacts. Biogas development projects require the construction of miles of pipeline to transport biogas from individual hog facilities to upgrading facilities and from upgrading facilities to existing natural gas distribution networks.<sup>27</sup> These pipelines will necessarily cross streams and headwater areas. Stream crossings and impacts to streambanks and upland areas from pipeline and access road construction can cause substantial erosion and sedimentation, increase turbidity, and harm aquatic life.<sup>28</sup> Natural gas pipeline construction and operation may also compromise important wetland functions, lead to contamination of waterways due to petroleum product spills, alter ground and surfacewater flow, and cause exposed rocks to leach acid or metals into waterways.<sup>29</sup>

https://www.sciencedirect.com/science/article/pii/S1047279720301769?via%3Dihub.

<sup>&</sup>lt;sup>25</sup> Air Pollution Linked With Higher COVID-19 Death Rates, HARV. T.H. CHAN SCH. OF PUB. HEALTH (updated May 5, 2020), https://www.hsph.harvard.edu/news/hsph-in-the-news/air-pollution-linked-with-higher-covid-19-deathrates/. This concern is underscored by the fact that Duplin and Sampson Counties have COVID-19 infection rates that are far higher than the North Carolina average. Duplin County's rate is 206.5 per 10,000 people and Sampson County's rate is 122.6 per 10,000. For frame of reference, Mecklenberg County, which has been considered the epicenter of the disease in North Carolina, has an infection rate of only 65.9 per 10,000 people. Adam Wagner and David Raynor, "The White House is worried about COVID-19 in these North Carolina counties," THE NEWS & OBSERVER (Raleigh) (June 10, 2020), https://www.newsobserver.com/news/coronavirus/article243421351.html. <sup>26</sup> See Gregorio A. Millett et al., Assessing differential impacts of COIVD-19 on black communities, Annals of Epidemiology, 37-44 (July 2020)

<sup>&</sup>lt;sup>27</sup> See, e.g. Order Approving Participation in Pilot Program with Conditions, N.C. Utilities Comm., Dkt. No. G-9, Sub 764 at 2 (Apr. 3, 2020) (explaining that the Align RNG Grady Road biogas project would require 30 miles of gathering pipeline to interconnect each participating hog operation to the centralized gas upgrading facility). <sup>28</sup> Meghan Betcher et al, PIPELINE IMPACTS TO WATER QUALITY: DOCUMENTED IMPACTS AND RECOMMENDATIONS FOR IMPROVEMENTS 1-3 (Aug. 21, 2019) https://www.tu.org/wp-content/uploads/2019/10/Pipeline-Water-Quality-Impacts-FINAL-8-21-2019.pdf. <sup>29</sup> Id.

A-86

The Draft Report does not consider any of these additional ways in which biogas development would adversely impact the environment and public health of communities in North Carolina.

### II. Swine-waste based biogas development is not a climate change solution

Climate change is a pressing issue which requires a rapid transition to zero-emission energy.<sup>30</sup> Biogas development, however, produces potent greenhouse gasses ("GHGs"), further entrenches agricultural practices that are a significant driver of climate change, and is substantially more expensive and less scalable than true clean energy resources. Therefore, contrary to the Draft Report's suggestion,<sup>31</sup> swine-derived biogas development cannot be relied on to reduce North Carolina's GHG emissions.

The Draft Report acknowledges that biogas is predominately made up of methane,<sup>32</sup> a potent GHG that contributes significantly to climate change.<sup>33</sup> Covered animal waste lagoons may produce methane at a higher rate than uncovered lagoons.<sup>34</sup> Up to 3.1% of methane buildup under these covers is lost to the atmosphere, severely limiting, if not eliminating, biogas's supposed climate benefits.<sup>35</sup> Furthermore, adding a cover to a waste lagoon may increase the

 $^{32}$  *Id*.

<sup>&</sup>lt;sup>30</sup> See IPCC Special Report: Global Warming at 1.5 C, 12 (Oct. 2018) <u>https://www.ipcc.ch/sr15/</u> (discussing range of dates by which net zero carbon emissions must be achieved to limit global temperature rise to 1.5 degrees Celsius).

<sup>&</sup>lt;sup>31</sup> Draft Report at 27.

<sup>&</sup>lt;sup>33</sup> EPA, Overview of Greenhouse Gases; EARTHJUSTICE & SIERRA CLUB, RHETORIC VS. REALITY: THE MYTH OF 'RENEWABLE NATURAL GAS' FOR BUILDING DECARBONIZATION 5 (July 2020) [hereinafter "Building Decarbonization Report].

<sup>&</sup>lt;sup>34</sup> See DARMAWAN PRASODJO ET AL., NICHOLAS INST. OR ENVTL. POLICY SOLUTIONS, A SPATIAL-ECONOMIC OPTIMIZATION STUDY OF SWINE WASTE-DERIVED BIOGAS INFRASTRUCTURE DESIGN IN NORTH CAROLINA A-34 (2013).

<sup>&</sup>lt;sup>35</sup> See, e.g., Thomas K. Flesch, Raymond L. Desjardins, & Devon Worth, *Fugitive Methane Emissions from an Agricultural Biodigester*, 35 BIOMASS & BIOENERGY 3927, 3927 (2011). This figure only captures leakage from anaerobic digesters alone, and does not include any additional leakage associated with the transport and storage of biogas.; *see* William H. Schlesinger, "Natural Gas or Coal: It's All About the Leak Rate," NATURE.ORG (June 24, 2016), <u>https://blog.nature.org/science/2016/06/24/natural-gas-coal-leak-rate-energy-climate/</u> (explaining that "any leakage rate above about 1 percent of gross production negates the advantages of [using methane versus coal] with

**A-87** 

amount of methane being produced and then leaks some percentage of that greater amount of methane into the atmosphere, contributing to climate change.<sup>36</sup> Methane leaks occur throughout the natural gas supply chain, which suffers a total leakage rate of 2.3%.<sup>37</sup> Researchers have found that regulators and the natural gas industry consistently underestimate or under-measure the methane leakage rate.<sup>38</sup>

Moreover, the Draft Report's claim that biogas is "particularly important for controlling greenhouse gas (GHG) emissions and meeting carbon reduction goals because its capture avoids the release of GHGs that would otherwise occur during the breakdown of organic waste and other organic matter" is misleading.<sup>39</sup> Emissions from industrial hog farms at their present scale are not inevitable or indispensable—different waste management practices could potentially eliminate or mitigate the emissions produced by current industry practices.<sup>40</sup> For example, operators could maintain herds at more manageable levels, avoid producing waste in excess of agronomic rates for nearby crops, maintain pasture-based operations, or use dry handling of animal waste. All of these approaches could avoid methane emissions in the first instance. The Draft Report's assumption that current, emissions-heavy waste-management practices will remain, potentially produce *more* methane by capping existing lagoons, and then be credited for somewhat mitigating their destructive practices through GHG capture is not a climate solution.

<sup>40</sup> *Id*.

respect to mitigating climate change" primarily due to the higher global warming potential of methane.). Ammonia (NH3) emissions also increase during the process of anaerobic digestion. Michael A. Holly et al., *Greenhouse Gas and Ammonia Emissions From Digested and Separated Dairy Manure During Storage and After Land Application*, 239 AGRIC., ECOSYSTEMS, & ENVT. 410, 418 (2017). "[anaerobic digestion] could also significantly increase NH3 emissions from manure ...").

<sup>&</sup>lt;sup>36</sup> See PRASODJO, supra note 34, at A-33-34.

<sup>&</sup>lt;sup>37</sup> Building Decarbonization Report, *supra* note 33, at 5.

<sup>&</sup>lt;sup>38</sup> *Id*.

<sup>&</sup>lt;sup>39</sup> Id.

Finally, biogas development is not competitive with true clean energy resources in terms of potential to reduce emissions or scalability. Even according to the natural gas industry, just 13% of total natural gas demand could be met by renewable natural gas.<sup>41</sup> Biogas is prohibitively expensive for home use compared to both other sources of natural gas.<sup>42</sup> Livestock-derived biogas is up to four times as expensive as landfill biogas and as much as twenty times more expensive than shale gas.<sup>43</sup> Thus, any development of natural gas infrastructure subsidizes and further entrenches reliance on environmentally destructive fracked natural gas.<sup>44</sup> Research indicates that moving away from fuel combustion and towards widespread electrification of buildings-powered by true clean energy resources like solar and wind—is a far more cost-effective and long-term climate solution.<sup>45</sup> While the Draft Report evaluates the carbon intensity of various energy fuels, it never compares the effectiveness, from an emissions reduction perspective, of biogas relative to solar or wind energy.<sup>46</sup> Before endorsing biogas development, the Council should consider whether greater investment in solar and wind energy would more effectively and efficiently meet the State's carbon reduction goals.

#### III. Any state policies supporting biogas development must be contingent upon the adoption of Environmentally Superior Technologies ("ESTs")

Any policies the EPC recommends to accelerate development of biogas must not

exacerbate, and certainly not add, to the environmental and public health impacts caused by the

<sup>&</sup>lt;sup>41</sup> See AM. GAS. FOUND., RENEWABLE SOURCES OF NATURAL GAS: SUPPLY AND EMISSIONS REDUCTION ASSESSMENT 2 (Dec. 2019). The report describes a "high resource" scenario as producing 3,780 trillion Btu annually. Misleadingly, it expresses this as a percentage of U.S. residential natural gas demand, which has averaged 4,846 Btu over the last 10 years. But EPA estimates total U.S. natural gas consumption at approximately 31,000 Btu as of 2018. "Natural Gas Explained," U.S. ENERGY INFO. ADMIN. https://www.eia.gov/energyexplained/naturalgas/use-of-natural-gas.php. <sup>42</sup> Building Decarbonization Report, *supra* note 33, at 13.

<sup>&</sup>lt;sup>43</sup> See id. (noting approximate shale gas costs of \$2/Btu, landfill gas costs of \$10–20/Btu, and dairy biogas costs of \$40/Btu).

<sup>&</sup>lt;sup>44</sup> *Id.* at 18-24.

<sup>&</sup>lt;sup>45</sup> Id.; see Goskin Kavlak et al., Evaluating the Causes of Cost Reduction in Photovoltaic Modules, 123 ENERGY POL'Y 700, 708.

<sup>&</sup>lt;sup>46</sup> Draft Report at 29.

hog industry.<sup>47</sup> Therefore, any incentives for biogas development must be contingent upon adoption of ESTs-waste management technologies that eliminate, or at least substantially mitigate, the environmental and public health burdens that the lagoon and sprayfield system disproportionately imposes on communities of color and low-wealth communities.<sup>48</sup>

Furthermore, policies related to biogas development must not compromise the binding commitments Smithfield Foods, Inc. ("Smithfield") has already made to eliminate its reliance on primitive lagoon and sprayfield waste management practices.<sup>49</sup> Smithfield-owned facilities would be significant contributors to North Carolina's biogas footprint,<sup>50</sup> but Smithfield has yet to satisfy the terms of the 2000 Smithfield Agreement in which it promised to adopt cleaner waste management technologies—Environmentally Superior Technologies ("ESTs").<sup>51</sup> Allowing Smithfield and its subsidiaries to alter their waste management practices to accommodate biogas production without adopting cleaner waste management technologies—and in fact worsening air and water impacts—would undermine the Smithfield Agreement and exacerbate the environmental and public health impacts the Agreement was intended to address.

Requiring biogas operations to adopt ESTs could make biogas production less harmful to the environment and to communities. For example, barn-scraper technology used by Smithfield in other states could reduce reliance on the lagoon and sprayfield system, decrease odor, and

<sup>&</sup>lt;sup>47</sup> See supra Part I.

<sup>&</sup>lt;sup>48</sup> See supra note 1, Community Biogas Position Statement.

<sup>&</sup>lt;sup>49</sup> See Agreement between the Atty. Gen. of N. Carolina and Smithfield Foods, Inc., and Subsidiaries, at 5–6 (July 25, 2020) (binding Smithfield to "propose[] measures for closure of the lagoons on Company-owned Farms") [hereinafter "Smithfield Agreement"].

<sup>&</sup>lt;sup>50</sup> John Downey, How Dominion Energy, Smithfield Foods plan to make NC a leader in renewable natural gas, CHARLOTTE BUS. J. (Dec. 2, 2019) https://www.bizjournals.com/charlotte/news/2019/12/02/how-dominion-energysmithfield-foods-plan-to-make.html. <sup>51</sup> Smithfield Agreement, *supra* note 49, at 7–12.

A-90

increase the quality of biogas produced.<sup>52</sup> The State of Missouri required Smithfield to install barn scrapers in all of its Class A barns in the state by 2012.<sup>53</sup> Since barn scraper technology was installed on Smithfield's Missouri barns, the state's hog population has continued to grow, demonstrating that widespread adoption of this technology is not only possible, but potentially economically feasible.<sup>54</sup> Smithfield itself has since described scrapers as key to its biogas operations in Missouri.<sup>55</sup> Though the barn scraper technology has not been considered or adopted as an EST under the Smithfield Agreement, its successful widespread adoption in Missouri is instructive. Barn scrapers have already been installed at Storms Farms, a hog operation in North Carolina, which has cut its lagoon footprint from six lagoons to just one after installing barn scrapers.<sup>56</sup>

To be clear, Smithfield—not its contract farmers or North Carolina taxpayers—are responsible for financing the adoption of ESTs for hog operations being retrofitted for biogas production. Smithfield—not its contract farmers—agreed to adopt ESTs in 2000.<sup>57</sup> Smithfield must not be allowed to pass the costs of complying with its contractual commitments onto the people of North Carolina.

<sup>53</sup> "Missouri Farm Advances Next Generation Technology," NAT'L HOG FARMER (Jan. 13, 2011), https://www.nationalhogfarmer.com/environmental-stewardship/missouri-farm-advances-next-generation-0113.

<sup>&</sup>lt;sup>52</sup> TENG TEEH LIM & DAVID B. PARKER, AN AUTOMATED SCRAPER SYSTEM FOR SWINE CONFINEMENT FACILITIES 1 (October 2011); *see also* Melissa Dewey Brumback, "Turning Manure into Megawatts," Construction Law in North Carolina (Dec. 17, 2014), <u>https://constructionlawnc.com/2014/12/17/manure-into-megawatts/</u>; SMITHFIELD FOODS, INC., ANNUAL REPORT 29 (2012), <u>https://www.smithfieldfoods.com/pdf/past-reports/smithfield-integrated-report-2012.pdf</u> ("Our new barn scraper technology produces hog manure highly suitable for conversion to energy due to its reduced water content, making our farms attractive partners for energy developers.").

<sup>&</sup>lt;sup>54</sup> Christopher Walljasper, Large animal feeding operations on the rise, MIDWEST CENTER FOR REPORTING (June 7, 2018) https://investigatemidwest.org/2018/06/07/large-animal-feeding-operations-on-the-rise/.

<sup>&</sup>lt;sup>55</sup> See "Missouri Farm Advances Next Generation Technology", supra note 53.

<sup>&</sup>lt;sup>56</sup> Scott Bigelow, "Farm finds power in hogs," Bladen Journal/Civitas Media (April 28, 2017), https://www.bladenjournal.com/news/11803/farm-finds-power-in-hogs.

<sup>&</sup>lt;sup>57</sup> Smithfield Agreement, *supra* note 44, at 3 (differentiating between Smithfield—a party to the Agreement—and Company-owned Farms and Contract Farms, which Smithfield controls).

### IV. Conclusion

The undersigned appreciate this opportunity to provide comments on the draft Biennial Report. The North Carolina Legislature is the "trustee for future generations," responsible for "assur[ing] that an environment of high quality will be maintained for the health and well-being of all."<sup>58</sup> With this responsibility in mind, and because biogas development would further entrench industry practices that harm the environment and public health of North Carolinians while failing to make significant progress towards addressing the climate crisis, we urge the Council to reconsider its recommendations regarding biogas development and fully evaluate the economic, environmental, and social costs of biogas development.

Sincerely,

Beakily E. Hiedebrand

Blakely Hildebrand Staff Attorney

Main Hill

Maia Hutt Associate Attorney

Southern Environmental Law Center

Submitted on behalf of:

Devon Hall, Executive Director, Rural Empowerment Association for Community Help Hannah Connor, Senior Attorney, Center for Biological Diversity Lisa Rider, Executive Director, Coastal Carolina Riverwatch Larry Baldwin, Waterkeeper, Crystal Coast Waterkeeper Krissy Kasserman, Factory Farm Organizing Manager, Food & Water Watch Sherri White-Williamson, Environmental Justice Policy Director, North Carolina Conservation Network Acadia Cadogan, Communications Manager, North Carolina Environmental Justice Network Jillian Howell, Pamlico Tar-Riverkeeper, Sound Rivers Matthew Starr, Upper Neuse Riverkeeper, Sound Rivers Katy Hunt, Lower Neuse Riverkeeper, Sound Rivers Will Hendrick, Senior Attorney, Waterkeeper Alliance Christine Ellis, Executive Director, Winyah Rivers Alliance Larry Baldwin, Advocacy Director, White Oak-New Riverkeeper Alliance

<sup>&</sup>lt;sup>58</sup> State Environmental Policy Act § 3, N.C. GEN. STAT. § 113A-3.

### Southern Environmental Law Center

Telephone 919-967-1450

601 WEST ROSEMARY STREET, SUITE 220 CHAPEL HILL, NC 27516-2356 Facsimile 919-929-9421

July 30, 2019

Via email Sushma Masemore Deputy Assistant Secretary for Environment & State Energy Director N.C. Department of Environmental Quality 217 West Jones Street Raleigh, NC 27603 seo.publiccomments@ncdenr.gov

## Re: Comments Regarding the Inclusion of Swine Waste-to-Energy in the State Clean Energy Plan

Dear Ms. Masemore,

The undersigned organizations offer these comments to the N.C. Department of Environmental Quality ("DEQ" or "agency") opposing the inclusion of biogas<sup>1</sup> that is the product of swine waste-to-energy projects that fail to meet environmental performance criteria<sup>2</sup> necessary to address longstanding environmental, public health, and racial equity concerns about swine waste management in the N.C. Clean Energy Plan ("CEP" or "the Plan"). Thank you for the opportunity to offer these public comments.

DEQ has articulated a vision for an energy system that is "clean, equitable, modern, resilient, and efficient; in addition to being safe, affordable, and reliable."<sup>3</sup> In describing specific components of the CEP, DEQ suggested that renewable biogas—which inaccurately describes,

Charlottesville • Chapel Hill • Atlanta • Asheville • Birmingham • Charleston • Nashville • Richmond • Washington, DC

<sup>&</sup>lt;sup>1</sup> Biomethane is also under consideration for inclusion in the CEP. For the purposes of this letter, "biogas" refers to both biogas and biomethane and is specific to swine waste-to-energy.

<sup>&</sup>lt;sup>2</sup> State law currently prohibits the construction of new industrial swine operations or the modification of existing industrial swine operations unless the new or modified operations meet environmental performance standards. *See* N.C. Gen. Stat. § 143-215.10I(b). These standards require operations to eliminate the following: discharges of waste to surface water through direct discharges or through groundwater, atmospheric emission of ammonia, emissions of odors, the release of disease causing vectors and pathogens, and nutrient and heavy metal contamination of soil and groundwater. *Id.* Anaerobic digesters on their own do not meet these environmental performance standards. *See, e.g.*, Dr. C.M. Williams, Presentation: Technology Options for Capturing Greenhouse Gases and Destroying Pathogens in the AFO/CAFO Waste Stream (Oct. 27-28, 2016) https://ehs.duke.edu/2016/wp-content/uploads/sites/3/2016/09/Williams.pdf (describing several technologies that meet the environmental performance standards and noting that anaerobic digestion, on its own, does not meet the performance standards).

<sup>&</sup>lt;sup>3</sup> N.C. Dep't of Envt'l Quality, North Carolina Clean Energy Plan Workshop 5 Presentation at 9 (June 26, 2019) https://files.nc.gov/ncdeq/climate-change/clean-energy-plan/CEP-Combined-Workshop-5-powerpoint.pdf (listing the vision, pathway, and definition of clean energy).

but may be interpreted to include swine waste-to-energy—may be part of the CEP if it is a "lower carbon alternative" that is recovered with "environmentally sustainable management practices."<sup>4</sup> Biogas does not fit within the State's articulated vision for the CEP because it is neither clean nor equitable nor resilient. Moreover, biogas is not a "lower carbon alternative" that is recovered with "environmentally sustainable management practices." To the contrary, the most widely-used biogas technology relies on the primitive lagoon and sprayfield waste management system at industrial hog operations, which has a devastating impact on the environment and public health for communities living nearby and downstream from industrial hog operations. In this letter, we highlight ways in which biogas production is inconsistent with DEQ's vision for the CEP and detail the ways in which it intensifies environmental harms.

Indeed, while we appreciate Governor Cooper's efforts to respond to the challenges presented by climate change, we urge the State to address these challenges by encouraging investment in clean energy technology that addresses—rather than exacerbates—environmental and public health harms. Growth in biogas production has the potential to further entrench the use of the outdated lagoon and sprayfield system as a mainstay of North Carolina agriculture—a system that exacerbates environmental, civil rights and public health harms. For all of the reasons discussed below, the State should exclude biogas from the CEP where inadequate environmental protections are in place to address the myriad problems identified with the lagoon and sprayfield system.

### I. The Lagoon and Sprayfield System Harms Communities and the Environment

The lagoon and sprayfield waste management system is a system whereby hog feces and urine are stored in often unlined pits and the liquid waste is subsequently sprayed onto nearby cropland. This waste management system pollutes our streams, waterways, and the ecosystems that rely on them; harms the public health of communities that live nearby or downstream of industrial hog operations; and creates noxious odors that impact the livelihoods of people living near these operations, with a disproportionate racial impact on Native Americans, Latinx, and African Americans.<sup>5</sup> The primary means of producing biogas at industrial hog operations is the installation of anaerobic digesters over hog waste lagoons.<sup>6</sup>

<sup>&</sup>lt;sup>4</sup> N.C. Dep't of Envt'l Quality, Clean Energy Plan Stakeholder Workshop 5 Overview of Clean Energy Plan Vision and Guiding Structure video, https://deq.nc.gov/energy-climate/climate-change/nc-climate-change-interagency-council/climate-change-clean-energy-12 (last visited July 25, 2019) [hereinafter CEP Workshop 5 video).

<sup>&</sup>lt;sup>5</sup> Letter from Lilian Dorka, Director of External Civil Rights Compliance with U.S. Envt'l Protection Agency, to William Ross, Acting Secretary of N.C. DEQ (Jan. 12, 2017), https://www.epa.gov/sites/production/files/2018-

<sup>05/</sup>documents/letter\_of\_concern\_to\_william\_g\_ross\_nc\_deq\_re\_admin\_complaint\_11r-14-r4\_.pdf (expressing "deep concern about the possibility that African Americans, Latinos, and Native Americans

The lagoon and sprayfield waste management system fails to meet statutory environmental performance standards required for all new or modified industrial hog operations in the State; these performance standards require facilities to eliminate air and water pollution, noxious odors, and other harmful impacts of this waste management system.<sup>7</sup> Liquid swine waste can intrude into groundwater via cracks in lined lagoons, or by seeping directly through unlined lagoons.<sup>8</sup> When lagoon wastewater is sprayed on agricultural fields, over-application or improper techniques can result in nutrient-laden swine waste discharging directly into nearby streams and rivers.<sup>9</sup> Once hog waste infiltrates surface or groundwater, the large amounts of nitrogen and phosphorus contained in the waste can wreak ecological havoc and cause harmful algal blooms; fish kills; acidification of soils and aquatic ecosystems; heavy metal accumulation in sediments, aquatic life, and plant and animal tissue; excessive salt buildup; eutrophication of rivers and estuaries; and consequent species and ecological community changes.<sup>10</sup>

The human impacts of the lagoon and sprayfield waste management system are similarly devastating. A 2018 study published in the North Carolina Medical Journal found that residents who live near industrial hog operations that use the lagoon and sprayfield system have higher death rates from causes such as anemia, kidney disease, tuberculosis and low birth weight than residents who live further away from such operations.<sup>11</sup> The study also found higher rates of low birth weight and infant hospitalization among residents who live near industrial hog operations.<sup>12</sup> Duke researchers noted that these impacts are not the cause of multiple demographic, behavioral, or socioeconomic factors present, but rather are "due to the additional impact of multiple industrial hog facilities located in this area."<sup>13</sup> Other research found that the same heavy metal and salt accumulation that affects wildlife can cause cancer, hair loss, liver dysfunction, and anemia.<sup>14</sup> Ammonia emissions from lagoons cause eye irritation and are partially responsible for

<sup>7</sup> See N.C. Gen. Stat. § 143-215.10I(b).

<sup>9</sup> Marks, *supra* note 8, at 29.

have been subjected to discrimination as a result of the NC DEQ's" permitting system for industrial hog operations).

<sup>&</sup>lt;sup>6</sup> See, e.g., AgSTAR: Livestock Anaerobic Digester Database, EPA (Jan. 2019), https://www.epa.gov/ agstar/livestock-anaerobic-digester-database (noting that of the 10 voluntarily reported biogas projects in North Carolina, six use covered lagoon technology).

<sup>&</sup>lt;sup>8</sup> See Robbin Marks, Cesspools of Shame: How Factory Farm Lagoons and Sprayfields Threaten Environmental and Public Health, NAT. RESOURCE DEF. COUNCIL 33 (2001),

https://www.nrdc.org/sites/default/files/cesspools.pdf.; *see also* Steve Wing, *Environmental Injustice in North Carolina's Hog Industry*, 108 ENV'T HEALTH PERSP. 225, 225 (2000). (noting that this is a particular problem in eastern North Carolina, where a high water table allows for easy groundwater intrusion).

 $<sup>^{10}</sup>$  *Id*.

<sup>&</sup>lt;sup>11</sup> Julia Kravchenko et al., Mortality and Health Outcomes in North Carolina Communities Located in Close Proximity to Hog Concentrated Animal Feeding Operations, 79 N.C. MED. J. 278 (2018). <sup>12</sup> Id.

 $<sup>^{13}</sup>$  *Id*.

<sup>&</sup>lt;sup>14</sup> Marks, *supra* note 8, at 32–33.

noxious smell.<sup>15</sup> Gaseous hydrogen sulfide also causes eye irritation, in addition to irritation of the nose and throat, as well as loss of consciousness, seizures, and even death.<sup>16</sup> Airborne particulate matter and swine waste effluent are associated with respiratory ailments.<sup>17</sup> Near constant exposure to pollution and odors are linked to mental health impacts, such as greater levels of self-reported depression and anxiety among residents living near these facilities.<sup>18</sup> As this dizzying (and uncomprehensive) list of ecological and human impacts indicates, swine waste lagoons and sprayfield techniques are inherently unsustainable.

#### II. **Biogas Does Not Fit DEQ's Vision for a Clean Energy Future**

DEQ's comments at the fifth CEP Stakeholder Workshop indicated that biogas will be considered a "lower carbon alternative" to traditional generation resources "when recovered via environmentally sustainable management practices," which are practices that "minimize environmental harm and creates (sic) a lower carbon [alternative]."<sup>19</sup> However, biogas production should not be conflated with sustainable environmental management practices. To the contrary, biogas production is *counter* to such practices. While biogas production may reduce methane emissions from industrial hog operations, this alone does not render the technology sustainable or clean.

Research has yielded several pertinent insights about swine waste biogas that render it ineligible for inclusion in the CEP. Biogas production does not reduce the volume or management of manure or waste that is created and stored,<sup>20</sup> and thereby, cannot remedy many of the harms associated with lagoon and sprayfield practices discussed above. Biogas production has also been found to increase ammonia emissions by 46 percent compared to conventional farms without biogas production technologies.<sup>21</sup>

The climate benefits from capping hog waste lagoons are far from certain. While it is true that biogas systems do capture methane – a greenhouse gas that has 86 times the global

A-96

 $<sup>^{15}</sup>_{16}$  *Id.* at 18.  $^{16}$  *Id.* 

<sup>&</sup>lt;sup>17</sup> See, e.g., Peter S. Thorne, Environmental Health Impacts of Concentrated Animal Feeding Operations: Anticipating Hazards--Searching for Solutions, 115(2) ENV'T HEALTH PERSP. 296, 296–97 (2007). <sup>18</sup> Susan S. Schiffman et al., The Effect of Environmental Odors Emanating from Commercial Swine

Operations on the Mood of Nearby Residents, 37(4) BRAIN RES. BULL. 369 (1995).

<sup>&</sup>lt;sup>19</sup> CEP Workshop 5 video, *supra* note 4.We assume that the designation of "lower carbon alternative" is inclusive of alternatives that lower other potent greenhouse gas emissions, such as methane and nitrous oxide.

<sup>&</sup>lt;sup>20</sup> See Anaerobic Digestion: Biogas Production and Odor Reduction, PENN. ST. EXTENSION, https:// extension.psu.edu/anaerobic-digestion-biogas-production-and-odor-reduction (last visited July 29, 2018) ("Anaerobic digestion does not reduce the volume or nutrient value of manure. If dilution water is added to the system, the volume of material to handle is increased.").

<sup>&</sup>lt;sup>21</sup> L.A. Harper et al., The Effect of Biofuel Production on Swine Farm Methane and Ammonia Emissions, 39(6) J. ENV'T QUALITY 1984, 1984 (2010).

warming potential of carbon dioxide on a 20 year timescale–methane leakage involved the transport, storage, and distribution of biogas using existing infrastructure may diminish climate benefits from capping hog waste lagoons.<sup>22</sup> Scientists also disagree about whether biogas technology can reduce the nitrous oxide emissions (N<sub>2</sub>O) associated with swine waste storage and application to soil. Even more potent than methane, N<sub>2</sub>O has approximately 300 times the global warming potential of  $CO_{2}$ ,<sup>23</sup> and is produced naturally by bacteria found in animal manure. Some studies have indicated that the anaerobic digestion process reduces N<sub>2</sub>O emissions compared to pre-digested waste when applied as a soil amendment,<sup>24</sup> while others showed increases in N<sub>2</sub>O releases when applied to crops.<sup>25</sup> Whether N<sub>2</sub>O emissions are reduced or increased may depend on the ability of crops to uptake nitrogen, and many models that predict N<sub>2</sub>O emissions will be reduced by digestion presume that waste is applied at agronomic rates.<sup>26</sup> This is a discouraging prospect given that nitrogen overloading on agricultural lands is a well-recognized and growing ecological problem.<sup>27</sup>

Further, biogas production will exacerbate an already dire water pollution problem in rivers and streams in eastern North Carolina, which are overloaded with pollution from industrial

<sup>&</sup>lt;sup>22</sup> Experts studying natural gas and coal have pointed out that natural gas infrastructure is at risk for significant leakage; directed biogas may rely on the same infrastructure for transport, storage, and distribution. *See, e.g.*, William H. Schlesinger, *Natural Gas or Coal: It's All About the Leak Rate*, NATURE.ORG (June 24, 2016) https://blog.nature.org/science/2016/06/24/natural-gas-coal-leak-rate-energy-climate/ (noting that ""any leakage rate above 1 percent of gross production negates the advantages of natural gas with respect to mitigating climate change" primarily due to the high global warming potential of methane); *see also* Thomas K. Flesch, Raymond L. Desjardins, & Devon Worth, *Fugitive Methane Emissions from an Agricultural Biodigester*, 35 BIOMASS & BIOENERGY 3927, 3927 (2011).

<sup>&</sup>lt;sup>23</sup> Greenhouse Gas Emissions: Overview of Greenhouse Gases, EPA,

https://www.epa.gov/ghgemissions/overview-greenhouse-gases (last visited July 29, 2019). <sup>24</sup> See A. Vallejo et al., *Nitrogen Oxides Emission from Soils Bearing a Potato Crop as Influenced by Fertilization with Treated Pig Slurries and Composts*, 38 SOIL BIOLOGY AND BIOCHEMISTRY 2782, 2782 (2006); *see also* H. P. COLLINS ET AL., APPLICATION OF AD DAIRY MANURE EFFLUENTS TO FIELDS AND ASSOCIATED IMPACTS (CSANR Res. Rep. 2010 – 001) (noting a 50 percent N<sub>2</sub>O reduction in digested material after one year that tapered off dramatically the following year).

<sup>&</sup>lt;sup>25</sup> See S. Wulf, M. Maeting & J. Clemens, Application Technique and Slurry Co-Fermentation Effects on Ammonia, Nitrous Oxide, and Methane Emissions after Spreading: II. Greenhouse Gas Emissions, 31 J. ENV'T QUALITY 1795, 1795 (2002) (measuring higher nitrous emissions in digested material on grasslands, while observing the opposite on arable land); see also B. Amon, V. Kryvoruchko, et al., Methane, Nitrous Oxide and Ammonia Emissions During Storage and After Application of Dairy Cattle Slurry and Influence of Slurry Treatment, 112 AGRIC., ECOSYSTEMS & ENV'T 153, 153 (2006) (finding higher nitrous emissions from digested dairy manure compared to undigested manure).

<sup>&</sup>lt;sup>26</sup> A. LEIP ET AL., EVALUATION OF THE LIVESTOCK SECTOR'S CONTRIBUTION TO THE EU GREENHOUSE GAS EMISSIONS (GGELS) –FINAL REPORT 100-01 (Eur. Commission, Joint Res. Ctr. 2010).

<sup>&</sup>lt;sup>27</sup> See, e.g., Laura Lynch, *Farms, Factories, and a Dangerous Nitrogen Overload*, PRI.ORG, Jan. 26, 2012, https://www.pri.org/stories/2012-01-26/farms-factories-and-dangerous-nitrogen-overload.

hog operations. Anaerobic digestion makes nutrients more readily available for plants,<sup>28</sup> meaning that less liquid waste is needed to adequately fertilize crops. Thus, the risk of over-application and runoff of nutrient-laden wastewater is substantial.<sup>29</sup>

The installation of anaerobic digesters over hog waste lagoons does not address the significant risk of pollution from industrial hog operations during major rain events, which are becoming more frequent and intense because of climate change. The lagoon and sprayfield system is extremely vulnerable to flooding during major rain events, which was evident during Hurricane Matthew in 2016 and Hurricane Florence in 2018, during which dozens of hog waste lagoons were inundated, overflowed, or breached.<sup>30</sup> Covered lagoons are just as vulnerable to inundation as uncovered lagoons, and sprayfields remain equally susceptible to flooding during major storm events. DEQ has committed to promoting resiliency as it charts a clean energy future for the State, and including biogas technology as part of the CEP is inconsistent with this stated goal.<sup>31</sup>

### III. Conclusion

For almost three decades, swine lagoons and sprayfields have been a tremendous threat to the health and wellbeing of our environment and North Carolina's most vulnerable communities. Over 20 years ago, a Blue Ribbon Commission declared that the reliance on this system threatens North Carolina's waterways and should be discontinued.<sup>32</sup> Unless combined with a move away from lagoons and sprayfields, expanded biogas production offers at best very few remedies or mitigating effects, and at worst, the potential to exacerbate the harms described above. Biogas production is ill-suited to minimizing environmental damages without any accompanying

 <sup>&</sup>lt;sup>28</sup> Joe H. Harrison et al., *Transformation and Agronomic Use of Nutrients from Digester Effluent*, EXTENSION.ORG (May 17, 2013), http://articles.extension.org/pages/67900/transformation-and-agronomic-use-of-nutrients-from-digester-effluent.
 <sup>29</sup> Over-application of nutrients may go unnoticed for years, as soil samples are only required once every

<sup>&</sup>lt;sup>29</sup> Over-application of nutrients may go unnoticed for years, as soil samples are only required once every three years and groundwater sampling is only required under limited circumstances. *See* N.C. Gen. Stat. 143.215.10C(3)(6); *see also* Swine Waste Management System General Permit (2019), https://files.nc.gov/ncdeq/Water%20Resources/General-Permit---Swine-2019.pdf.

<sup>&</sup>lt;sup>30</sup> See e.g., Kendra Pierre-Louis, Lagoons of Pig Waste Are Overflowing After Florence. Yes, That's as Nasty as It Sounds, NY TIMES (Sept. 19, 2018) https://www.nytimes.com/2018/09/19/climate/florence-hog-farms.html (noting that at the time of writing, 110 hog waste lagoons had released or were imminently going to release hog waste into rivers and streams in eastern North Carolina).

<sup>&</sup>lt;sup>31</sup> In an effort to mitigate the impacts of systems vulnerable to the effects of climate change, the State has invested in a buyout program to remove lagoons from the 100-year floodplain. DEQ should not contradict the policy objective of that program by inviting additional investment in facilities that pose an elevated risk to water quality.

<sup>&</sup>lt;sup>32</sup> Blue Ribbon Study Commission on Agricultural Waste, *Report to the 1995 General Assembly of N.C. 1996 Regular Session* 29 (May 16, 1996), <u>https://ncleg.net/Library/studies/1996/st10736.pdf</u> (emphasis added).

requirements for the use of environmentally superior technologies. Yet, nothing in the current regulatory framework for biogas production requires such a transition.

For these reasons, swine waste biogas should not be counted among North Carolina's clean energy options or among the low greenhouse gas alternatives. The undersigned respectfully request that DEQ exclude biogas that is the product of swine waste-to-energy projects that fail to meet environmental performance criteria from the CEP. We are particularly concerned that biogas projects will compound the burden already disproportionately borne by people of color, who are statistically more likely to reside near permitted swine operations.

Thank you for consideration of these comments. We look forward to reviewing the draft Clean Energy Plan in the coming weeks and submitting additional comments at that time. Should you have any questions or wish to discuss these comments further, please do not hesitate to contact me at 919-967-1450 or <u>bhildebrand@selcnc.org</u>.

Sincerely,

Beakuly E. Hiedelmand

Blakely E. Hildebrand Staff Attorney Southern Environmental Law Center

North Carolina Environmental Justice Network Rural Empowerment Association for Community Help (REACH) Waterkeeper Alliance Winyah Rivers Foundation Cape Fear River Watch Sound Rivers, Inc. Coastal Carolina Riverwatch Crystal Coast Waterkeeper White Oak Riverkeeper Alliance Center for Biological Diversity North Carolina Conservation Network Yadkin Riverkeeper, Inc. Lawyers Committee for Civil Rights Under Law - Regional Office Natural Resources Defense Council

CC:

Michael Regan, Secretary, N.C. Department of Environmental Quality

Rural Empowerment Association for Community Help (REACH) \* NC Environmental Justice Network \* Waterkeeper Alliance \* Crystal Coast Waterkeeper \* Coastal Carolina Riverwatch \* Winyah Rivers Foundation \* White Oak-New Riverkeeper Alliance \* Southern Environmental Law Center \* NC Conservation Network

### **Biogas Position Statement:**

We stand for the health, well-being and fair treatment of our communities. We have waited more than two decades for the promised end to the lagoon and sprayfield system of swine waste management and will wait no more. All swine operations-- including biogas projects that rely on swine waste-- must transition to environmentally superior technologies.

### Background: Animal Waste Management in North Carolina

When searching for an animal waste management solution, it is important to remember the problem one hopes to solve. In North Carolina, the country's second-largest producer of pork, community residents and environmental advocates have long demanded solutions to the problem of outdated animal waste management technology. This problem arose as a direct consequence of the consolidation and concentration of pork production in the state, especially over the final two decades of the 20th century. In 1982, there were more than <u>11,000</u> swine farms in North Carolina. By 1998, that number had dropped below 3,000. Yet, over the same time period, North Carolina swine production increased and accounted for 95% of the increase in swine production nationally. Farmers had traditionally applied waste to land to fertilize crops; now there is too little land and the amount of waste far exceeds what is needed as fertilizer.

The increased concentration of hog farms across eastern North Carolina has myriad adverse environmental and public health impacts, including but not limited to harmful algal blooms, fish kills, and eutrophication of rivers and estuaries; respiratory ailments; excessive noxious odors; and eye, nose, and throat irritation.

Unfortunately, waste management technology has not advanced at the rapid pace of the industry's evolution. Instead, pork producers continue to rely on the outdated lagoon and sprayfield system. Swine waste is flushed from confinement structures into unlined earthen pits and then sprayed, using what amounts to industrial sprinklers, onto nearby cropland.

In 1995, a lagoon breach allowed <u>25 million gallons</u> of hog waste to spill into the New River. The following year, an additional, 1.8 million gallon hog waste spill was triggered by Hurricane Bertha; and in 1999, Hurricane Floyd descended on eastern North Carolina, causing at least five swine waste lagoons to burst and flooding an additional forty-seven.

It did not take long for the threats to public health and natural resources posed by this archaic system to motivate a response from state government. Then-Governor Jim Hunt created a Blue Ribbon Commission to study the effect of agricultural waste management on air and water quality and propose solutions. In 1996, the Commission produced a <u>report</u> with a host of regulatory, policy, research, and legislative recommendations as well as the observation that "[i]n the intermediate to long run, *exclusive reliance upon lagoon technology as the permitted method of animal waste disposal is not prudent.*" The Commission encouraged the State to incentivize the "evaluation of new and innovative animal waste management technologies."

The N.C. General Assembly also responded. First, it moved to keep the problem from worsening. In 1997, the legislature <u>enacted a moratorium</u> on the use of the lagoon and sprayfield system at any new or expanded hog operation. The same bill directed the Department of Agriculture to "develop a plan to phase out" lagoons and sprayfields. This functional moratorium, initially limited in duration, was made permanent in 2007. At the same time, the N.C. General Assembly created the Methane Capture Pilot <u>Program</u>.

In 2000, the Attorney General and Smithfield Foods, the largest pork producer in the world, signed the Smithfield Agreement, under which Smithfield committed to funding research for developing new technologies for waste management and promised to implement new technologies at its facilities in North Carolina.

Under the moratorium, new or expanding swine facilities were required to employ waste management technology to address what were by then well-recognized failings of the lagoon and sprayfield system. These environmentally superior technologies (ESTs) were defined as those that would

(1) Eliminate the discharge of animal waste to surface water and groundwater through direct discharge, seepage, or runoff;

(2) Substantially eliminate the atmospheric emission of ammonia;

(3) Substantially eliminate the emission of odor that is detectable beyond the boundaries of the parcel or tract of land on which the swine farm is located;

(4) Substantially eliminate the release of disease-transmitting vectors and airborne pathogens; and

(5) Substantially eliminate nutrient and heavy metal contamination of soil and groundwater.

Since 2007, multiple environmentally superior technologies have been tested on North Carolina swine farms and <u>proven capable</u> of meeting these standards. But the swine industry has refused to install this advanced technology, even when heavily subsidized by North Carolina taxpayers, as through the now-defunct <u>Lagoon Conversion Program</u>.

### Background: North Carolina's Renewable Energy Portfolio Standard

At the same time, the legislature was trying to clean up hog farms, it was also busy trying to solve the problem of the State's over-reliance on coal-fired power plants. In August 2007, the North Carolina General Assembly enacted the Renewable Energy Portfolio Standard (<u>REPS</u>), which requires, among other provisions, that 0.2% of the state's electricity come from swine waste. The legislature provided a long-term compliance schedule to meet this requirement: 0.07% by 2018-2019, 0.14% by 2020-2021, 0.20% by 2022 and thereafter. The N.C. Utilities Commission has delayed these deadlines six times.

In North Carolina, anaerobic digesters remain the predominant technology used for the production of biogas derived from swine waste. An anaerobic digester is simply a lagoon covered with an impermeable layer of material to create the requisite anaerobic conditions. An anaerobic digester requires no change to the existing lagoon and sprayfield system and is therefore relatively inexpensive to implement and manage. However, compared to more advanced technology, anaerobic digesters have relatively inefficient energy generation. Anaerobic digesters can curb, but not eliminate, noxious odors, and lead to some climate benefits. Anaerobic digesters may also produce methane at higher rates than uncovered swine waste lagoons, and any methane leakage from digestion, transport, and storage might rapidly diminish any associated climate benefits. Moreover, the use of anaerobic digesters may lead to increases in ammonia and nitrous oxide emissions on hog farms.

### Background: Technological Differences for WTE and ESTs

Decision-makers should not conflate waste-to-energy technology with environmentally superior technologies. The renewable energy law was designed to diversify the sources of energy in the state, utilize local energy resources, encourage investment in renewable energy and energy efficiency, and generally improve air quality. N.C. Gen. Stat. § 62-2(10). REPS, at its core, was not intended to address environmental and public health harms associated with industrial hog farming. Instead, it focused on problems from another industry altogether. Consider the following Venn Diagram:

	We support	
Waste-To-	waste-to-energy	Environmentally
	projects only if	-
Energy	they meet the	Superior
Technology	performance	Technology
	demands of	Technology
	environmentally	
	superior	
	technology and	
	benefit the host	
	communities	

As depicted, waste-to-energy technology and environmentally superior technology are not mutually exclusive, but neither are they necessarily congruent. Smithfield, the dominant pork producer in the State, recently announced plans to convert <u>82% of its</u> <u>finishing farms</u> to biogas production, with no assurance that EST standards will be met. Increasingly, the industry is focused on 'directed biogas' projects, in which methane gas is captured on-site, then moved through in-ground pipes to a central location for conditioning and injection into natural gas pipelines for distribution.

We have four primary concerns about the emerging development of WTE projects that do not achieve EST performance standards:

# 1. Biogas production that does not meet environmentally superior technology standards fails to address threats to local communities and natural resources.

As explained above, biogas production does not address problems stemming from the continued use of the lagoon and sprayfield system. We acknowledge the value of greenhouse reduction *may* result from the capture and destruction of methane and note that the most common technology does not result in net climate benefits.

Similarly, WTE technology alone fails to address odors emanating from swine production facilities. At best, odors stemming from lagoon off-gassing may be reduced; but swine operations emit numerous airborne contaminants including gases, odor, dust, and microorganisms from manure decomposition in confinement houses and during land application. Odor and other pollution from confinement houses and sprayfields are not addressed by methane capture technologies.

Biogas technology does not address the public health and environmental harms inherent in industrial-scale hog farming because it relies on the lagoon and sprayfield system that creates these harms. For this reason, we can support only those projects that reduce adverse impacts and qualify as ESTs.

## 2. WTE technology that fails to meet the EST standards may make impacts of the lagoon and sprayfield system worse.

Although covering lagoons to capture methane may reduce lagoon odor, covers may ultimately exacerbate adverse effects by increasing the nitrogen content in the effluent. Without a nitrification/denitrification component, biogas technologies increase the likelihood of nutrient contamination of soil and groundwater as well as the atmospheric emission of ammonia.

Communities are best served by requiring environmentally superior technologies on all hog farms in the State. Requiring industry to meet those standards would curb the industry's practice of externalizing waste management costs to the already vulnerable and disproportionately non-white communities living closest to swine operations. These costs include but are not limited to health impacts, loss of property value, and impacts on local environmental quality.

## 3. Distribution of biogas will impose additional disproportionate burdens on communities of color.

Swine operations are already <u>disproportionately located</u> in communities of color. Residents currently complain about pollution stemming from the shipment of hogs to/from the farm. If waste is trucked through communities to provide feedstock for digesters, these burdens will escalate.

It is more likely, however, that a vast network of in-ground pipelines will be necessary to distribute biogas. For instance, to transmit gas from five farms to the Optima KV project required <u>almost 8 miles</u> (42,000 feet) of in-ground piping, even though the facility was constructed in an area of highly concentrated swine operations. Concerns about the pipeline distribution network include potential leakage or rupture that would add to existing pollution issues in already overburdened communities.

Because the collection of biogas will impose a suite of new harms on these existing communities, there really is no reason for residents to welcome WTE unless an accompanying transition to EST reduces the heavy burdens they already experience.

## 4. Decisions to permit WTE projects currently fail to consider community input/impacts.

Communities most impacted by WTE projects are not part of the permitting process for WTE facilities. Involving the local community in the decision-making process for WTE projects is critical, as is evaluating the additional cumulative adverse impacts of swine production caused by WTE projects that fail to employ ESTs. To date, proponents of WTE have focused on REPS compliance and economic benefits of WTE and ignored the burdens industrial swine operations on local communities.

Although N.C. Department of Environmental Quality ("DEQ") issues "innovative waste management" permits authorizing WTE projects, the permitting process often excludes important features and allows for public input only at the discretion of the Director of the Division of Water Resources. DEQ should commit to hold public hearings and seek community input as a default for WTE projects.

In addition, in keeping with basic principles of environmental justice, DEQ must commit to weighing communities' cumulative burdens when permitting WTE. Prior to permitting WTE projects, DEQ should conduct an equity analysis to consider the degree to which issuing the permit would compound or ameliorate existing impacts in communities. Where WTE projects include EST components, this analysis would likely support permit issuance given the requisite pollution reduction. We note that DEQ recently created an <u>Environmental Justice and Equity Advisory Board</u> to offer guidance to the Secretary, and we believe that Board should advise DEQ on how to address these concerns.

### 5. Biogas projects must be designed to benefit communities.

Communities near swine operations have suffered for years due to the externalization of waste management costs. As explained above, WTE projects that do not employ ESTs will continue to impose similar costs on surrounding communities. We encourage developers and utilities to implement strategies that equitably distribute economic benefits to local communities. For instance, local energy distribution through microgrids may enable provision of electricity generated from the waste in a community to help power that same community. Ultimately, however, we cannot lose sight of the primary goal of implementing ESTs to better manage swine waste. No financial or energy-related benefit is sufficient to overcome our opposition to WTE projects that fail to employ environmentally superior technology.

### Conclusion

More than a decade before the enactment of REPS spurred investment in waste-toenergy technology, North Carolina's communities and the environment were suffering the impacts of industrial-scale hog farming. Though many see the volume of animal waste in North Carolina as an untapped fuel source, without better management, that waste will continue to jeopardize our natural resources and communities. We support technological improvements that enable pork production without harming North Carolinians. We oppose all projects that fail to address the harms this industry causes to our health, quality of life and environment. Therefore, we oppose biogas projects that fail to meet environmentally superior technology standards, and support projects that not only comply with those standards but also confer an economic benefit to the impacted communities.