

CMDP Lab Training for LDS Users

November 14, 2018

Miranda Kay Harper
Total Coliform, Groundwater, and Nitrate/Nitrite Rules Team Leader
Public Water Supply Section



CMDP Lab Training

Meeting number (access code): 647 546 225

To set up webinar Audio use one of the following options:

Listen via computer speakers

Or

Listen via phone: +1-415-655-0003 US TOLL

All participants will be muted for the duration of the presentation. Please use the chat box to ask questions or request assistance.

Date: November 14, 2018

Presenter: Miranda K. Harper, RTCR, GWR and Nitrate/Nitrite Rules Team Leader

Public Water Supply Section



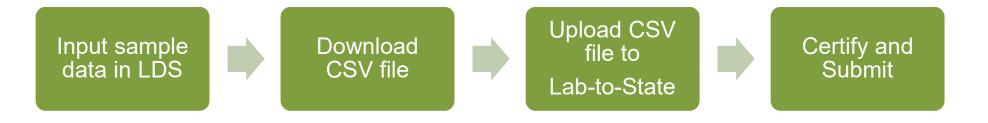
What is CMDP?

- CMDP: Compliance Monitoring Data Portal
- Created by EPA to facilitate the electronic reporting of compliance samples
- Intended Users:
 - Private Laboratory Users
 - State Primacy Agency Users
 - Water System Users*



^{*}Not yet implemented

Current Process for LDS Users



New Process w/ CMDP



Benefits of CMDP for LDS Users

- Sample data sent directly to CMDP
- Eliminates having to download file, find, and upload
- All samples in ready status can be sent without checking the boxes using 'CMDP all RDY' (Selected samples can still be sent using 'CMDP Selected')





Benefits of CMDP Cont.

 Edit checks in CMDP provide error messages for correcting mistakes in sample file before attempting to upload the sample (sample files with critical error cannot be accepted)

XML Submittal Validation Error Details					
Category	Validation Category	Sample Identifier	Error Description		
Chem/Radionuclides Critical		{"wsld":"NC4392112","jobId":"6942","sampleCategory":"Chem/Radionuclides","facilityName":"chem_sample1","sampleCd":"37731_170807_01891","collectionDate":"2017-08-01"} {"facSamplingPointId":"Invalid Facility Sampling Point Id.","facilityId":"Invalid Facility Id."}			

 Sample status in CMDP clearly shows when the file has been received by the State

New Job using files	TCRSample_EDIT .xml	NC	Accepted by State
New Job using files	ChemSamples3.xml	NC	Submitted
New Job using files	ChemSamples4.xml	NC	Draft with Preparer
MyTestGroup		NC	Draft with Preparer
New Job using files	ChemSamples4.xml	NC	Draft with Certifier



"Accepted by State" Status

- An "Accepted by State" status code indicates that a certified XML file has been received by the State.
- In two cases, individual samples in the file may still be rejected when the file is received and shows as being "Accepted".
 - 1) Laboratory is not certified for the method used to analyze the sample
 - 2) TCR schedule is not set up properly
- If samples are rejected due to TCR schedule not being set up properly, the lab will be notified and will not be penalized for any late reporting that resulted from the sample rejection.

Important Changes

- User will not receive an email regarding the migration status of the uploaded sample. Laboratory will receive a report if the record is rejected in the two cases previously explained.
- Sample IDs: User cannot reuse same sample ID if sample needs to be corrected and re-uploaded. If sample needs to be resubmitted, add an extension to original sample ID (Ex: original sample ID: PWS_12345, new sample ID: PWS_12345A)
- Users cannot upload multiple composite samples from LDS to CMDP all at once. User should select one composite sample at a time and use the upload selected option.
- Composite sample Lab Log IDs must not exceed 20 characters

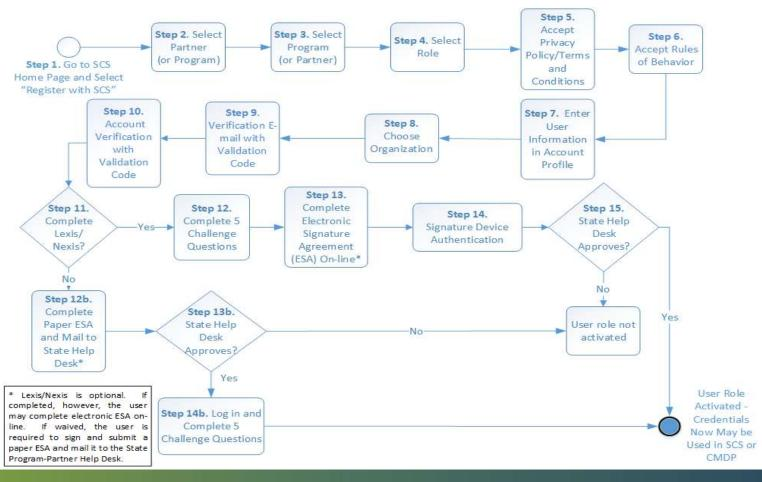


Transitioning to CMDP

- Users will need to create a SCS (Shared CROMERR Services) account. (CROMERR: "Cross-Media Electronic Reporting Rule")
 - Users will create a username and password to login to CMDP
 - Follow the steps in the Role Registration Guide
 - Deadline: November 30, 2018
- NC Lab Data Submittal will be updated to version 2.0 to push data to CMDP. Users will no longer use Lab-to-State to certify samples submissions.
 - Transition date: January 1, 2019
- Repeat samples must be uploaded using the same application as the original sample.

Creating a SCS Account

Open Registration begins at https://encromerr.epa.gov





Available CMDP User Roles

1) Private laboratory <u>Administrator</u>

- Have rights to prepare, review, and certify samples
- Recommend at least 2 for each lab
- State administrator must approve the account before it can be activated
- Must be established before certifiers, reviewers, and preparers can complete registration

2) Private lab Certifier

- Have rights to prepare, review, and certify samples.
- Must be sponsored by a laboratory administrator to create an account

3) Private lab Reviewer

- Have rights to prepare and review samples. Cannot certify and submit.
- Must be sponsored by a laboratory administrator to create an account

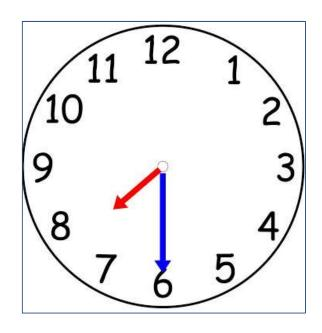
4) Private lab Preparer

- Have rights to prepare sample files. Cannot review, certify, and submit.
- Must be sponsored by a laboratory administrator to create an account

On-line Lexis/Nexis Identity Assurance

- Private Lab Administrator roles include the ability to electronically sign and submit Sample Jobs in the CMDP.
- In order to comply with the CROMERR's legal requirements, there are additional registration steps for this role.
- These steps include:
 - On-line Lexis/Nexis Identity Assurance
 - On-line Electronic Signature Agreement or paper Electronic Signature Agreement
 - Challenge Questions and Answers
 - Signature Device Authentication process
- Users should complete the on-line electronic signature agreement, if possible. If issues are encountered during this step, contact Eric Chai or Miranda Harper for information on how to complete the paper Electronic Signature Agreement.

Wait Time for Final Upload



Samples that are certified in CMDP will be uploaded to the SDWIS State Database every 30 minutes



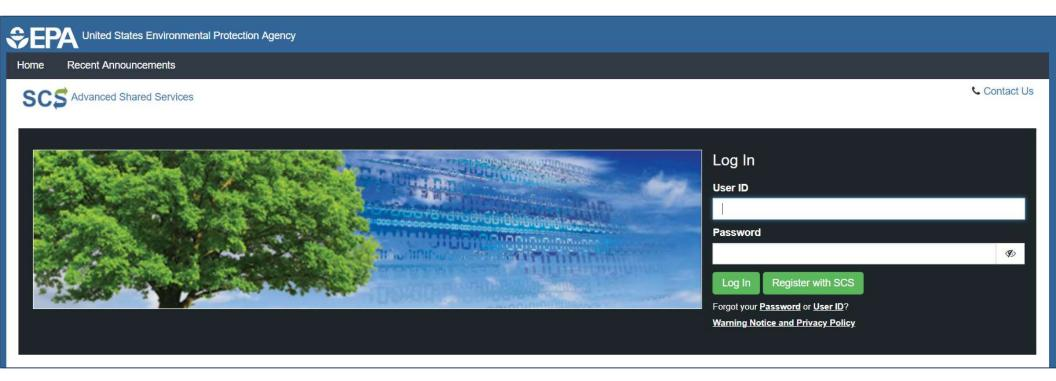
SCS Account Password

- User's password must be changed every <u>90 days</u>!
- The three security questions selected during the SCS account creation can be used in case the user forgets password





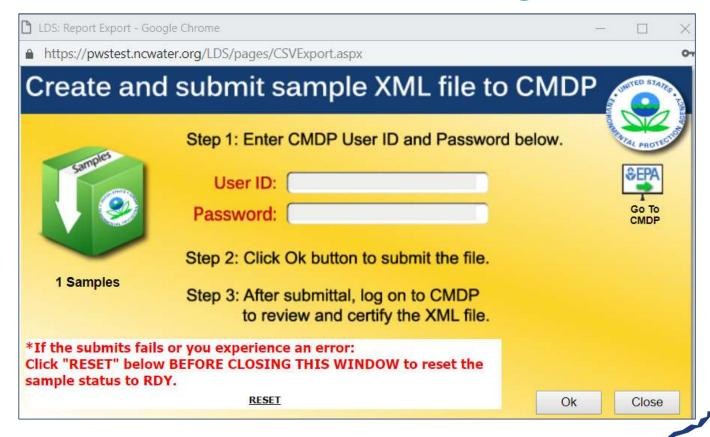
Demo Password Reset - SCS



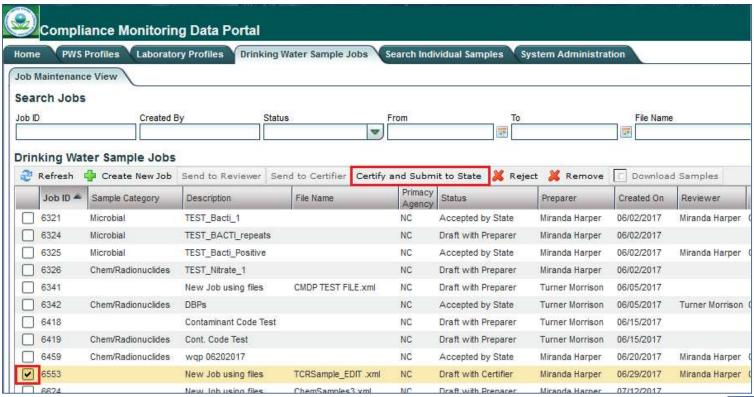
https://encromerr.epa.gov/



Demo LDS and CMDP Integration



Demo Review and Certify File





Demo Sample Lookup Tool

https://pws.ncwater.org/WSReports





https://pwstest.ncwater.org/WSReports

Date Reminders

- Transition Date: January 1, 2019
- Lab-to-State accounts deactivated: February 1, 2019
- Voluntary Transition: <u>December 1, 2018</u>



Training Materials

https://deq.nc.gov/about/divisions/water-resources/drinking-water/drinking-water-laboratories

- Recording of Today's Training Webinar
- Handout of Today's PowerPoint
- CMDP Sample Upload and Certification Instructions
- CMDP Role Registration Guide
- CMDP User Manual



Contact Information

- Eric Chai
 - (919) 707-9146
 - eric.chai@ncdenr.gov
- Carmalin Walter
 - (919) 707-9085
 - carmalin.walter@ncdenr.gov
- Miranda Harper
 - (919) 707-9092
 - miranda.harper@ncdenr.gov



Questions



