Welcome to Today's Webinar

50001 Ready! A Tool to Pursue an Energy Management System

October 10, 2019 10:00 am – Noon EDT

Presenter in Partnership with Advanced Energy

Brought to You By











Today's Agenda

- Welcome, Logistics and Polls
- Introductions
- Presentation
- Resources
- Q&A Session



Webinar Housekeeping & Questions

- Technical Difficulties:
- If You Lose Audio:
- Resource Slides and Recording:
- <u>How to Ask Questions</u>: Use the Question Box to ask questions to be answered at the end.
- Poll Questions:

Featured Presenter

Mike Stowe, P.E. Advanced Energy



Bio Highlights:

- Senior Energy Engineer with Advanced Energy in Raleigh, NC.
- Has over 30 years experience in manufacturing with roles as a production manager, maintenance manager and plant engineer.
- Worked with many industrial processes and all types of plant facility systems.
- Industrial energy efficiency expert, consultant and trainer.
- Holds ISO 50001 certifications and is a DOE recognized instructor for 50001 related topics.



Thursday, October 10, 2019 10:00 a.m. - 12:00 noon A <u>50001 Ready</u> Overview Webinar

Topics and Learning Objectives

- Why Strategic Energy management (SEM)?
 - The SEM Continuum
- Why 50001 Ready?
 - The business case



- Overview of the 50001 Ready Navigator Tool
 - The Commitment
 - The 25 tasks
 - What resources are available?
 - What are the outcomes?
 - References
 - Key contacts
- Let's get started
 - The cohort model
 - Next steps



Why SEM? - The Continuum



Increasing Commitment and Complexity


SEP ISO 50001 **Energy** Management **System** - 50001 Ready-- Better Plants-**Starting to Show Improvement Basic Energy Management** The Foundation **Increasing Number of Participants**

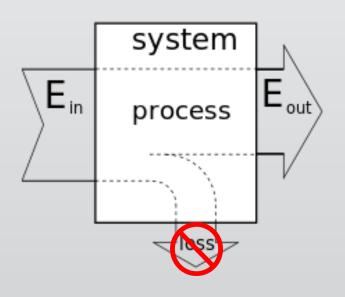


Why SEM?

33.63 Quadrillion BTUs

- Make more with less
 - Lean Principles
- Reduce energy intensity
 - LESS MMBTU/ton
 - LESS MMBTU/linear yard
 - LESS MMBTU/widget

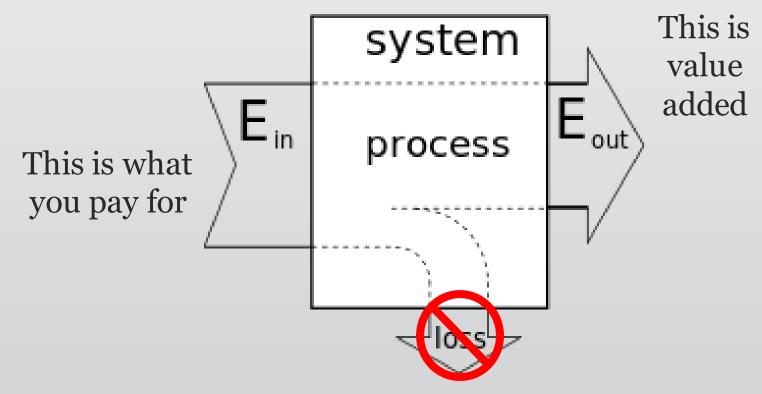




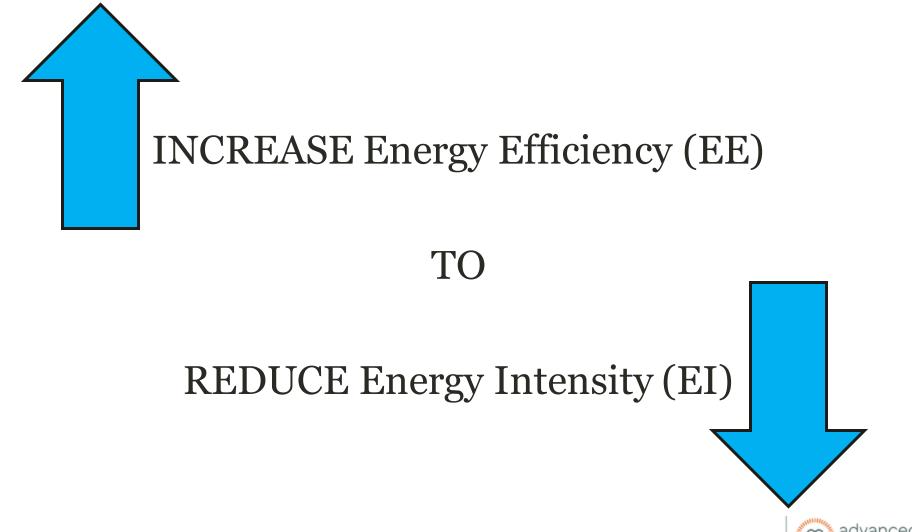


Why SEM? - Energy Efficiency

Make MORE with LESS:



Why SEM? – EE & EI



11

Why SEM? - Transformation

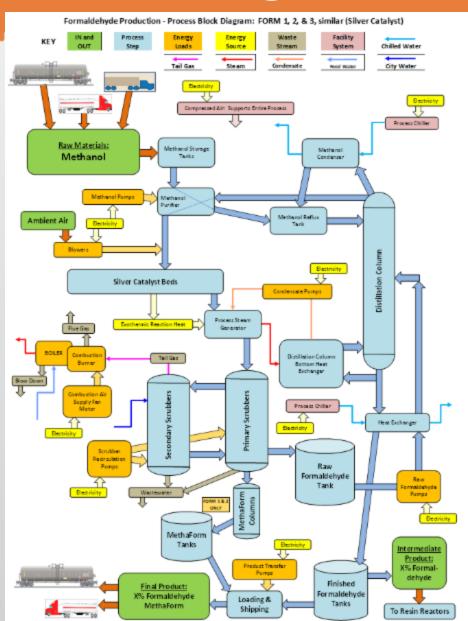
Transformation



Why SEM? - Process Block Diagram

Using the process block diagram:

- Energy sources
- Significant energy users
- Process versus Facility Support
- Intermittent loads
- Operational parameters



Why SEM? - Non-Energy Benefits

Non-Energy Benefits of Energy Projects

- Increase plant productivity
- Improve product quality
- Reduce scrap
- Break a process bottleneck
- Reduce overtime
- Improve worker comfort
- Increase available floor space
- Improve work flow
- Reduce emissions
- Improve safety









Why SEM? - Continual Improvement

Get on the Plant Floor

Follow Up

Understand the Processes

Recommend Energy Solutions **TRANSFORMATION**


Step by Step Analysis



Why 50001 Ready? - Background



 <u>50001 Ready</u> is a recognition program based on the ISO 50001 Standard







Why 50001 Ready? – A System

Active Partner Referral | Advanced Energy



cancel referral



- or -



- or -

Welcome to the 50001 Ready Navigator!

The 50001 Ready Navigator is an online application that provides step-by-step guidance for implementing and maintaining an energy management system in conformance with the ISO 50001 Energy Management System Standard. Join the 23,000+ facilities worldwide benefiting from an energy management system!

Explore the Navigator

About the Navigator





Create an Account or Log-in to Get Started

EMAIL ADDRESS

ENTER PASSWORD

Log In

Forgot password?

Why 50001 Ready? – Proven Results

- Companies with a formal SEM system have better energy performance improvement:
 - Schneider Electric
 - 19% average improvement with SEM
 - Versus 11.5% without
 - -3M
 - 10.5% average improvement with SEM
 - Versus 6.5% without



Energy & Cost Savings Over Time

50001 Ready will help formalize you SEM

Why 50001 Ready? – Key Items

- Continual Improvement similar to Lean, Kaizen, 6 Sigma
- Company Culture Impact Involve everyone in energy
- Commitment Leadership driven, resources provided
- Data Driven Collection & analysis of energy performance info
- Performance Driven Actual improvement is proven
- Adds Value Incorporates energy decisions into all operations



Why 50001 Ready? – A Pathway



- 1. Complete the 25 Tasks
- 2. Self-attest to completion
- 3. Report energy performance
- 4. Receive DOE recognition

- 1. 3rd Party Audit
- 2. Receive certification from the certification body
- 3. A prerequisite to SEP

- 1. Rigorous proven savings
- 2. 3rd Party Audit
- 3. 3rd party verified savings
- 4. Received certification from the certification body

50001 Ready is part of a Pathway toward ISO 50001 Certification and (if desired) Validated Energy Savings in SEP



What is the Commitment?



- STRONG management commitment is essential
 - Allow time for energy team participation
 - Allow time for EnMS development
 - Provide resources needed to succeed





- Provide resources for travel to trainings, as needed
- Provide capital funding for energy improvement
- Communicate energy policy and its importance
- Provide resources for internal auditing
- Conduct meaningful management reviews



50001 Ready:

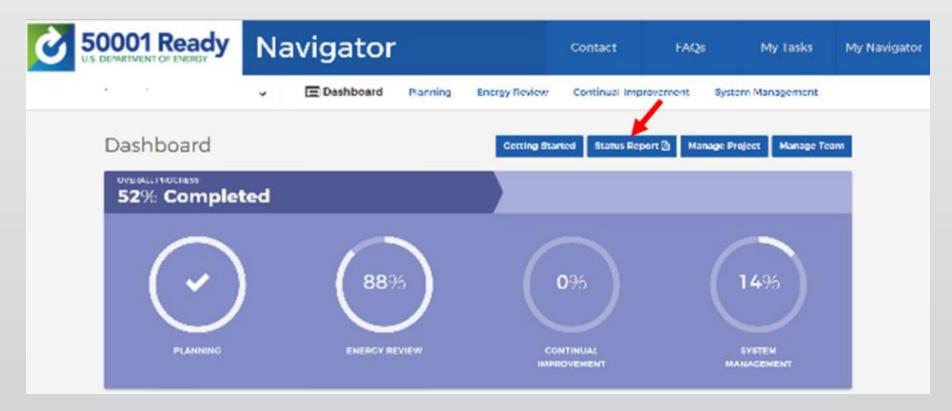
- 1. Recognition for self-attesting to implementation of an EnMS based on the structure of ISO 50001
- 2. No certification required from third parties
- 3. Open source software tools, designed to be adopted by implementers
- 4. Suite of resources to support continual improvement in institutional, commercial and industrial facilities
- 5. Able to support 'enterprise' or multi-facility use



• Must measure energy performance for <u>50001</u> <u>Ready</u> recognition



• <u>50001 Ready</u> is an online, web-based 25 task process for energy management



Overview of 50001 Ready – The 25 Tasks

Navigator Categories

Planning

- 1. Scope and Boundaries
- 2. Energy Policy
- 3. Management Commitment
- 4. Energy Team
- 5. Legal Requirements

Energy Review

- 6. Data Collection
- 7. Data Analysis
- 8. Performance Indicators (EnPIs)
- 9. Significant Energy Uses (SEUs)
- 10. Relevant Variables
- 11. Baselines, Objectives and Targets
- 12. Improvement Opportunities
- 13. Improvement Projects

Continual Improvement

- 14. Monitoring
- 15. Measurement
- 16. Operational Controls
- 17. Corrective Actions
- 18. Energy
 Consideration
 in Design

System Management

- 19. Documentation and Records
- 20. Communications
- 21. Training
- 22. Procurement
- 23. Internal Audit
- 24. Calculate Energy Savings
- 25. Management Review

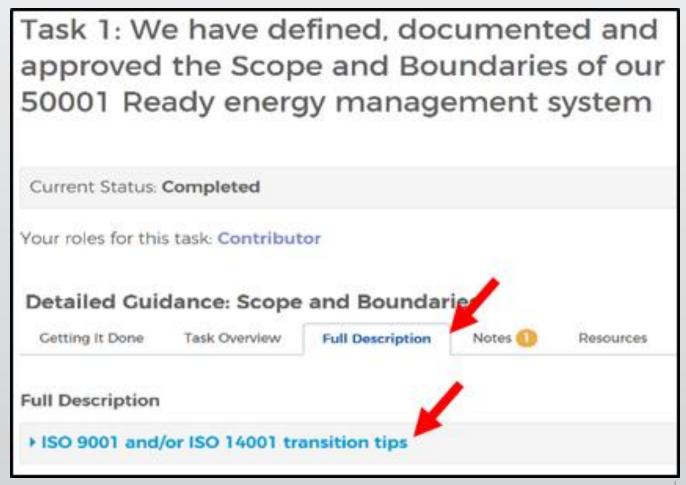
Legend: Plan Do Check Act



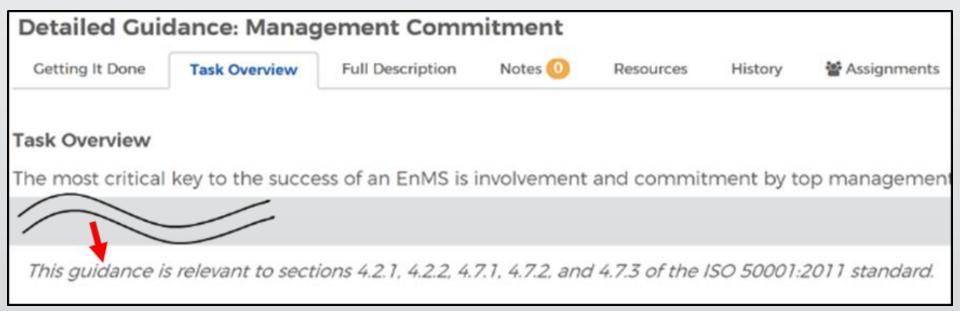
- Previous experience with other ISO management systems is definitely a plus:
 - ISO 9001 for Quality
 - ISO 14001 for Environmental
 - OSHAS 18001, now ISO 45001: for Occupational Health and Safety



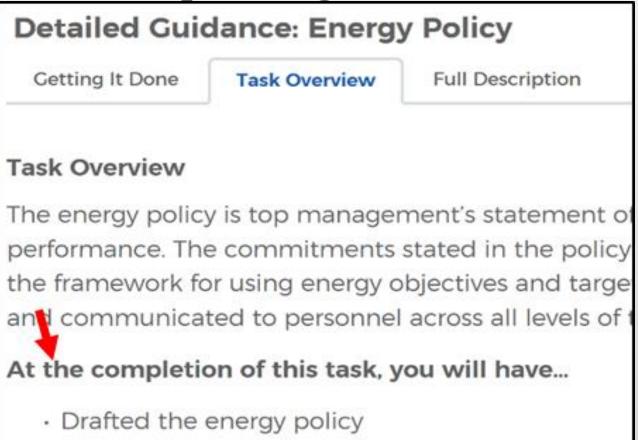
Leverage experience with ISO 9001 and ISO 14001



Use the cross-reference to ISO 50001

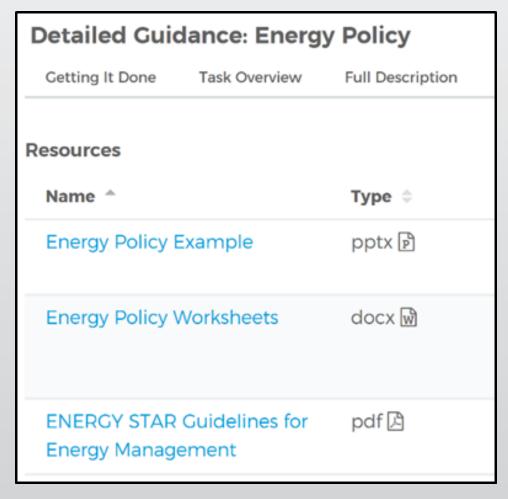


Use the task completion guidance



Approved the energy policy

Use the downloads



• Use the EnMS Documentation Guidance Table

REFERENCES		DOCUMENTS		RECORDS	
ISO 50001- 2011 Reference	Associated 50001 Ready Navigator Task #	What must be documented?	Notes/Comments	What must be recorded?	Comments/Notes
6 4.1 b) 5 4.2.1 d) 6 4.5.4.1 a)	Task 1 Task 19 See also <u>Energy</u> <u>Manual</u> <u>Guidelines</u>	EnMS scope and boundaries	Setting scope and boundaries is a top management responsibility. Consider documenting EnMS scope and boundaries within an Energy Manual. Or, the scope and boundaries statement can be a standalone document.		

- To paraphrase, <u>50001 Ready</u> puts the Plan, Do, Check, Act process into simple, clear steps:
 - Say what you will do (PLAN)
 - Do what you said (DO)
 - Verify that you did it (CHECK)
 - Review and improve it (ACT)





Active Partner Referral | Advanced Energy

more information

cancel referral



- or -



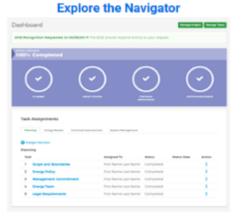
- Or -

Welcome to the 50001 Ready Navigator!

The 50001 Ready Navigator is an online application that provides step-by-step guidance for implementing and maintaining an energy management system in conformance with the ISO 50001 Energy Management System Standard. Join the 23,000+ facilities worldwide benefiting from an energy management system!

About the Navigator





Create an Account or
Log-in to Get Started


EMAIL ADDRESS

ENTER PASSWORD

Log In

Forgot password?

Energy Footprint Tool



Easily track and analyze:

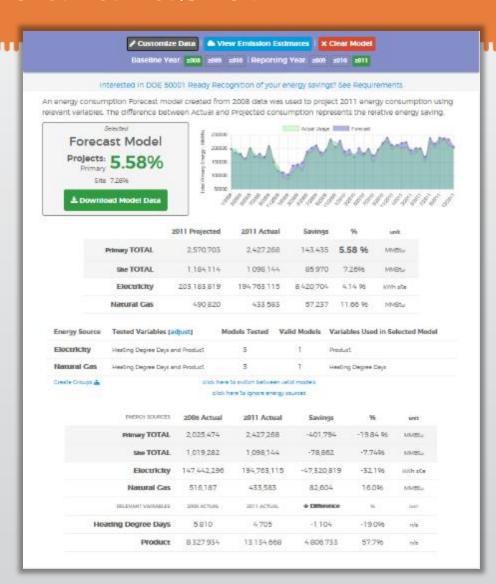
- Energy consumption Electricity, natural gas, etc.
- Relevant variables
 Production levels, degree days, operating hours, occupancy rates, etc.
- Energy Uses
- Calculates energy-related greenhouse gas emissions
- Easily exports to DOE EnPI Tool



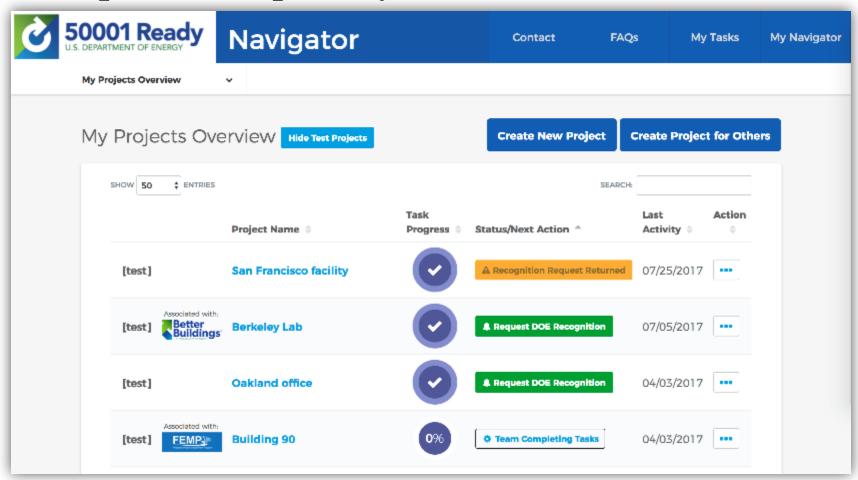
EnPI Lite

Navigator's companion online tool for facility-level energy performance

- Enter or upload energy use data and relevant variables
- Top-down regression analysis calculates energy change from baseline year
- Accepts input from DOE Energy Footprint tool and ENERGY STAR Portfolio Manager
- The EnPI Lite Output file is one option for reporting energy performance for DOE recognition



Multiple Site Capability



What resources are available?

- 50001 Ready Program
 - https://www.energy.gov/eere/amo/50001-ready-program
- 50001 Ready Navigator
 - https://navigator.lbl.gov/
- EnPI Lite Tool
 - https://enpilite.lbl.gov/
- Energy Footprint Tool
 - https://www.energy.gov/eere/amo/downloads/energyfootprint-tool
- 50001 Ready at Better Building
 - https://betterbuildingssolutioncenter.energy.gov/betterplants/software-tools

What resources are available?

Key Contacts at DOE

Pete Langlois

50001 Ready Program
U.S. Department of Energy
Pete.Langlois@ee.doe.gov
(202) 586-0984

Bruce Lung

Better Buildings/Better Plants U.S. Department of Energy Robert.Lung@ee.doe.gov (202) 586-4411









What are the Outcomes?



- Gain an understanding of ISO 50001
- Use the <u>50001 Ready</u> navigator tool to complete the 25 tasks
- Gain DOE recognition for self-attesting to completion
- Increase energy performance improvement!
- Improve overall plant operations



What are the Outcomes?

STEP 1

Start Implementation of ISO 50001 principles

Use the 50001 Ready Navigator Online Tool

✓ The Navigator walks you through the process of implementing an energy management system and prepares you to be 50001 Ready.

STEP 2 Analysis of energy reductions

Adopt Valid Tool to Present Energy Performance

- ✓ DOE offers the EnPI Lite calculator for 50001 Ready.
- ✓ EPA's Portfolio Manager can also be used
- ✓ Other tools can be approved by DOE

STEP 3 File for 50001 Ready recognition

Submit information to DOE for Review

- Self-attestation of completion of Navigator, executed by team leader <u>and</u> executive
- ✓ Submit energy performance data



DOE Recognizes 50001 Ready Completion



What is a Cohort Anyway?



COHORT: /'kohôrt/

- An ancient Roman military unit, comprising six centuries, equal to one tenth of a legion
- 2) A group of people banded together or treated as a group

NISSAN	Smyrna, TN	17.7%
HARBEC	Ontario, NY	16.5%
	Whitakers, NC	12.6%
Coca Cola	Dunedin, FL	12.2%
GENERAL DYNAMICS	Scranton, PA	11.9%
SRIDGESTONE Your Journey, Our Passion	Wilson, NC	15.1% / 10 yrs
* OLAM	Gilroy, CA	9.8%
MedImmune A member of the AstraZeneca Group	Gaithersburg, MD	8.5%
CURTISS WRIGHT	Cheswick, PA	7.6%
A PARTIE OF THE	Carlisle, PA	5.7%

What is a Cohort Anyway?

- Five to seven companies with similar SEM goals and experience levels
- Ideally, non-competing companies
- Willing to openly share info and best practices
- STRONG management commitment is essential
 - Allow time for participation
 - Allow time for homework
 - Provide resources needed to succeed
 - Provide resources for travel to trainings





What is a Cohort Anyway?

- Previous experience with other ISO management systems is definitely a plus:
 - ISO 9001 for Quality
 - ISO 14001 for Environmental
 - OSHAS 18001, now ISO 45001: for Occupational Health and Safety



- What participants will RECEIVE:
 - Kick-off cohort webinar to include:
 - Cohort introductions
 - The business case for SEM
 - Who, what, where, why and when of the program
 - Initial homework assignments
 - A list of things to download, review, and data to gather for the face-to-face training event
 - Review of roles and responsibilities
 - Goals and desired outcomes

- What participants will RECEIVE (continued):
 - Face-to-Face training event (1 to 2 days, TBD)
 - Review the fundamentals of ISO 50001 and the Plan, Do, Check, Act (PDCA) model
 - Demonstration of the basics of the <u>50001 Ready</u> navigator
 - Review the available tools associated with the <u>50001 Ready</u> navigator
 - Work through selected tasks within the <u>50001</u> <u>Ready</u> navigator

- What participants will RECEIVE (continued):
 - Homework assignments and review
 - Monthly check in calls with each company
 - One on one
 - Quarterly full cohort check in calls with every company, combined



- What participants are expected to PROVIDE:
 - Attendance at all events
 - Proper preparation for all events
 - Proper completion of homework
 - Set up a <u>50001 Ready</u> account
 - Download the tools
 - Play with the tools
 - Gather data
 - Monthly consumption for ALL site energy sources
 - Monthly production data (pounds, gallons, widgets, etc.)



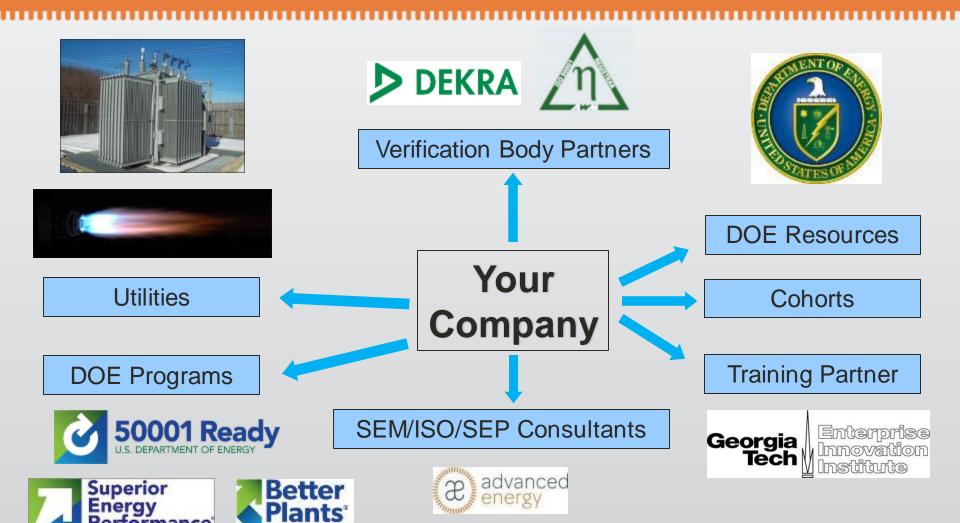


Summary: 50001 Ready

- Worth the effort
- An alternative
- Help for the weary
- A heavy lift needs leverage
- The right tools
- Step-by-Step
- Proven improvement
- Dashboard tracking
- Great resources
- Self Attesting
- Lots of FREE support



50001 Ready – Let's Get Started



Next Steps

- If you are interested in more information on SEM and 50001 Ready, *please contact us*
- If you are interested in participating in a 50001 Ready cohort, *please contact us*

 We would love to form a cohort in North Carolina for implementation of 50001 Ready



Survey Says.....

 4 out of 5 energy consultants surveyed* recommend



 To prevent this from happening to your Energy Team



^{*}No actual survey was taken. This is just used to make a point.

Please Contact Us



Terry Albrecht (828) 251-7475 talbrecht@wrpnc.org



Michael Stowe (919) 857-9043 mstowe@advancedenergy.org

Environmental Stewardship Initiative

- DEQ recognition program
- Promotes and encourages superior environmental performance
- Voluntary program; no cost
- Going beyond compliance while conserving natural resources and resulting in economic benefits
- Approximately 200 member sites
- Networking and training benefits



www.ncesi.org

2017 ESI MEMBERS REPORTED RESULTS				
REDUCTIONS	Air Emissions	1,694	Tons	
	Greenhouse Gas Emissions*	2,546	Metric Tons CO2e	
	Hazardous waste	105	Tons	
	Landfilled waste	350,911	Tons	
	Energy	1,093,033	mmBtu	
	Water Use	1,038,806,743	Gallons	
	Material Consumption	356	Tons	
	Wastewater Pollutants	6,783.38	Tons	
	Wastewater Volume	490,620,971	Gallons	
REUSE	Biomass Recovery**	95,625	Tons	
	Total Recycled Volume	97,774	Tons	
~	TOTAL COST SAVINGS \$ 8,178,746			

For more information contact: Angela Barger, (919) 707-8126 Angela.Barger@ncdenr.gov



^{*}Indirect not reported in energy reductions

^{**}Category created for compost/mulch related goals

ESI Members Whaeco

















Corporation











FREUDENBERG





UCHIYAMA AMERICA INC.





































BURT'S BEES

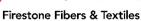




JOHN DEERE

StanleyBlack&Decker







GRIFOLS

















Waste Reduction Partners

- Innovative partnership between NCDEQ and the Land of Sky Regional Council
- Non-regulatory
- Typically no cost
- Assist facilities improve environmental and energy management through efficiency techniques that save money
- Provides consulting services using 40 retired engineers and scientists
- Conducts on-site assessments and provides cost saving strategies and resources
- Client cost savings since the year 2000: \$137 Million
- Client energy saving since 2000: 5.66 Trillion BTUs





For Services Contact: Terry Albrecht, (828) 251-7475 talbrecht@wrpnc.org

www.wastereductionpartners.org

Questions & Answers



Michael Stowe
(919) 857-9043 {desk}
(919) 904-0279 {cell}
mstowe@advancedenergy.org
www.advancedenergy.org





909 Capability Drive, Suite 2100 Raleigh, NC 27606



More to Follow......

Thanks for Attending

Watch for a follow-up e-mail with a link to the event recording

