FISHERY MANAGEMENT PLAN UPDATE SUMMER FLOUNDER AUGUST 2023

STATUS OF THE FISHERY MANAGEMENT PLAN

Fishery Management Plan History

Original FMP Adoption:	1982 – ASMFC	
	1988 – MAFMC	
Amendments:	Amendment 1	1991
	Amendment 2	1993
	Amendment 3	1993
	Amendment 4	1993
	Amendment 5	1993
	Amendment 6	1994
	Amendment 7	1995
	Amendment 10	1997
	Amendment 11	1998
	Amendment 12	1999
	Framework 1	2001
	Framework 2	2001
	Addendum III	2001
	Addendum IV	2001
	Framework 5	2004
	Addendum VIII	2004
	Addendum XIV	2004
	Addendum XV	2004
	Addendum XVI	2005
	Addendum XVII	2005
	Framework 6	2006
	Addendum XVIII	2006
	Framework 7	2007
	Addendum XIX	2007
	Amendment 16	2007
	Amendment 15	2011
	Amendment 19	2013
	(Recreational Accountability An	· · · ·
	Addendum XXV	2014
	Amendment 17	2015
	Addendum XXVI	2015
	Amendment 18	2015
	Addendum XXVII	2016
	Addendum XXVIII	2017
	Amendment 20	2017

Framework 10 Framework 11 Framework 13	2017 2018 2018
Addendum XXXI	2018
Addendum XXXII	2018
Framework 14	2019
Framework 15	2020
Amendment 21	2020
Framework 16	2020
Amendment 22	2022
Framework 17 & Addendum XXXIV	2022/2023

Comprehensive Review: 2023

Because of their presence in, and movement between state waters (0-3 miles) and federal waters (3-200 miles), the Mid-Atlantic Fishery Management Council (MAFMC) manages summer flounder (*Paralichthys dentatus*) cooperatively with the Atlantic States Marine Fisheries Commission (ASMFC). The two management entities work in conjunction with the National Marine Fisheries Service (NMFS) as the federal implementation and enforcement entity.

Specific details for each Amendment include:

Amendment 1 established an overfishing definition for summer flounder.

Amendment 2 established rebuilding schedule, commercial quotas, recreational harvest limits, size limits, gear restrictions, permits, and reporting requirements for summer flounder; created the summer flounder monitoring committee.

Amendment 3 revised the exempted fishery line for summer flounder; increased the large mesh net threshold for summer flounder; established otter trawl retention requirements for large mesh use in the summer flounder fishery.

Amendment 4 revised state-specific shares for summer flounder commercial quota allocation.

Amendment 5 allowed states to combine or transfer summer flounder commercial quota.

Amendment 6 set criteria for allowance of multiple nets on board commercial vessels for summer flounder; established deadline for publishing catch limits; established commercial management measures for summer flounder.

Amendment 7 revised the fishing mortality rate reduction schedule for summer flounder.

Amendment 10 modified commercial minimum mesh requirements; continued commercial vessel moratorium permit; prohibited transfer of summer flounder at sea; established a special permit for the summer flounder party/charter sector.

Amendment 11 modified certain provisions related to vessel replacement and upgrading, permit history transfer, splitting, and permit renewal regulations.

Amendment 12 revised Summer Flounder, Scup, and Black Sea Bass FMP to comply with the Sustainable Fisheries Act and established a framework adjustment process; established quota setaside for research for summer flounder, scup and black sea bass; established state-specific conservation equivalence measures; allowed the rollover of the winter scup quota; revised the start date for the scup summer quota period; established a system to transfer scup at sea.

Framework 1 established quota set-aside for research for summer flounder, scup and black sea bass.

Framework 2 established state-specific conservation equivalency measures for the recreational summer flounder fishery.

Addendum III established recreational fishing specifications for 2001 for summer flounder and scup.

Addendum IV provided that upon the recommendation of the relevant monitoring committee and joint consideration with the Mid-Atlantic Fishery Management Council, the ASMFC's Summer Flounder, Scup, and Black Sea Bass Management Board will decide the state regulations rather than forward a recommendation to the National Marine Fisheries Science Center; made states responsible for implementing the ASMFC's Summer Flounder, Scup, and Black Sea Bass Management Boards decisions on regulations.

Framework 5 established multi-year specification setting of the quotas for summer flounder, scup, and black sea bass.

Addendum VIII established a program wherein any state which exceeds its recreational harvest limit for summer flounder in 2003 and beyond will receive a reduction from its future recreational harvest limits.

Addendum XIV implemented a system of conservation equivalency for the recreational fishery of summer flounder to achieve the annual recreational harvest limit.

Addendum XV established an allocation program for the increase in commercial total allowable landings in the summer flounder fishery for 2005 and 2006 only.

Addendum XVI provided a species-specific mechanism of ensuring that a state meets its obligations under the plan in a way that minimizes the probability that a state's delay in complying does not adversely affect other states fisheries or conservation of the resource.

Addendum XVII established a program wherein the ASMFC Management Board has the ability to sub-divide the recreational summer flounder coast-wide allocations into voluntary regions.

Framework 6 established region-specific conservation equivalency measures for summer flounder.

Addendum XVIII stabilized fishing rules as close to those that existed in 2005, in part, to minimize the drastic reductions facing three states.

Framework 7 built flexibility into process to define and update status determination criteria for summer flounder, scup, and black sea bass.

Addendum XIX continued the state-by-state black sea bass commercial management measures, without a sunset clause; broadened the descriptions of stock status determination criteria contained within the Summer Flounder, Scup, and Black Sea Bass FMP to allow greater flexibility in those definitions, while maintaining objective and measurable status determination criteria for identifying when stocks or stock complexes covered by the fishery management plan are overfished.

Amendment 16 standardized bycatch reporting methodology.

Amendment 15 established annual catch limits and accountability measures.

Amendment 19 modified the accountability measures for the MAFMC recreational fisheries.

Addendum XXV established regional management for the 2014 recreational black sea bass and summer flounder fishery.

Amendment 17 implemented standardized bycatch reporting methodology.

Addendum XXVI established alternate regional management for the 2015 recreational summer flounder fishery.

Amendment 18 eliminated the requirement for vessel owners to submit "did not fish" reports for the months or weeks when their vessel was not fishing; removed some of the restrictions for upgrading vessels listed on federal fishing permits.

Addendum XXVII continued regional management of the recreational summer flounder fishery extended ad hoc regional management of the black sea bass recreational fishery for the 2016 and 2017 fishing year and addressed the discrepancies in recreational summer flounder management measures within Delaware Bay.

Addendum XXVIII initiated an addendum to consider adaptive management, including regional approaches, for the 2017 summer flounder recreational fishery.

Amendment 20 implemented management measures to prevent the development of new, and the expansion of existing, commercial fisheries on certain forage species in the Mid-Atlantic.

Framework 10 implemented a requirement for vessels that hold party/charter permits for Councilmanaged species to submit vessel trip reports electronically (eVTRS) while on a trip carrying passengers for hire.

Framework 11 established a process for setting constant multi-year Acceptable Biological Catch (ABC) limits for Council-managed fisheries, clarified that the Atlantic Bluefish, Tilefish, and Atlantic Mackerel, Squid, and Butterfish FMPs will now automatically incorporate the best available scientific information in calculating ABCs (as all other Mid-Atlantic management plans

do) rather than requiring a separate management action to adopt them, clarified the process for setting ABCs for each of the four types of ABC control rules.

Framework 13 modified the accountability measures required for overages not caused by directed landings (i.e., discards) in the summer flounder, scup, and black sea bass fisheries.

Addendum XXXI established conservation equivalency for black sea bass and transit provisions in federal waters around Block Island, Rhode Island for recreational and commercial fishermen which allows permitted fishermen to pass through federal waters legally.

Addendum XXXII established a specifications process instead of an addendum process to implement recreational management measures more quickly for summer flounder and black sea bass.

Framework 14 gives the Council the option to waive the federal recreational black sea bass measures in favor of state measures through conservation equivalency; implements a transit zone for commercial and recreational summer flounder, scup, and black sea bass fisheries in Block Island Sound; and allows for the use of a maximum size limit in the recreational summer flounder and black sea bass fisheries.

Framework 15 established a requirement for commercial vessels with federal permits for all species managed by the Mid-Atlantic and New England Councils to submit vessel trip reports electronically within 48 hours after entering port at the conclusion of a trip.

Amendment 21 modified the summer flounder commercial state quota allocation system and FMP goals and objectives.

Framework 16 modified MAFMC's ABC control rule and risk policy. The revised risk policy is intended to reduce the probability of overfishing as stock size falls below the target biomass while allowing for increased risk and greater economic benefit under stock biomass conditions. This action also removed the typical/atypical species distinction currently included in the risk policy.

Amendment 22 revised the commercial and recreational sector allocations for all three species.

Framework 17/Addendum XXXIV Recreational Harvest Control Rule established a new process for setting recreational bag, size, and season limits (i.e., recreational measures) for summer flounder, scup, black sea bass, and bluefish. This action also modified the recreational accountability measures for these species.

Specific details for each amendment under development include:

Summer Flounder, Scup, and Black Sea Bass Commercial/Recreational Allocation Amendment was jointly approved in December 2021 and selected preferred alternatives for each species. In 2022 the amendment was sent for submission to NMFS. For summer flounder, this amendment allocates 55% of the acceptable biological catch (ABC) to the commercial annual catch limit and 45% to the recreational annual catch limit.

The Recreational Harvest Control Rule Framework/Addenda has been submitted to NOAA for review, approval, and implementation. The Addenda proposed different approaches for setting recreational measures. These differences have implications for how often measures would change and the magnitude of those changes. This Addenda will not implement any specific bag, size, or season limits but will modify the specification process for setting specific measures. The Council and Policy Board approved a range of alternatives, the selected management option is referred as the "Percent Change Approach". This management option will be in place with an agreement to continue development of several other options for possible implementation by 2026. Under this selected approach, it will be determined whether recreational measures should be restricted, liberalized, or remain unchanged for the next two years. For further information on the Harvest Control Rule, refer to asmfc.org.

To ensure compliance with interstate requirements, North Carolina also manages this species under the North Carolina Fishery Management Plan for Interjurisdictional Fisheries (IJ FMP). The goal of the IJ FMP is to adopt fishery management plans, consistent with N.C. law, approved by the MAFMC, South Atlantic Fishery Management Council, or the ASMFC by reference and implement corresponding fishery regulations in North Carolina to provide compliance or compatibility with approved fishery management plans and amendments, now and in the future. These plans were established under the Magnuson-Stevens Fishery Conservation and Management Act (federal council plans) and the Atlantic Coastal Fisheries Cooperative Management Act (ASMFC plans) with the goal, like the Fisheries Reform Act of 1997 to "ensure long-term viability" of these fisheries (NCDMF 2022).

Management Unit

U.S. waters in the western Atlantic Ocean from the southern border of North Carolina northward to the U.S.-Canadian border.

Goal and Objectives

Amendment 21 in 2020 approved the proposed revised FMP Goals and Objectives for Summer Flounder and are as follows:

- Goal 1: Ensure the biological sustainability of the summer flounder resource in order to maintain a sustainable summer flounder fishery.
 - Objective 1.1: Prevent overfishing and achieve and maintain sustainable spawning stock biomass levels that promote optimum yield in the fishery.
- Goal 2: Support and enhance the development and implementation of effective management measures.
 - Objective 2.1: Maintain and enhance effective partnership and coordination among the Council, Commission, Federal partners, and member states.
 - Objective 2.2: Promote understanding, compliance, and the effective enforcement of regulations.

- Objective 2.3: Promote monitoring, data collection, and the development of ecosystembased science that support and enhance effective management of the summer flounder resource.
- Goal 3: Optimize economic and social benefits from the utilization of the summer flounder resource, balancing the needs and priorities of different user groups to achieve the greatest overall benefit to the nation.
 - Objective 3.1: Provide reasonable access to the fishery throughout the management unit. Fishery allocations and other management measures should balance responsiveness to changing social, economic, and ecological conditions with historic and current importance to various user groups and communities.

DESCRIPTION OF THE STOCK

Biological Profile

Summer flounder are estuarine-dependent members of the left eyed flounder family (*Paralichthyidae*) that also includes southern flounder (*Paralichthys lethostigma*) and gulf flounder (*Paralichthys albigutta*), all of which occur in North Carolina waters. Summer flounder are found in both inshore and offshore waters from Nova Scotia, Canada to Florida but are most abundant from Cape Cod, Massachusetts to Cape Fear, North Carolina. Spawning typically occurs at age 2 to 3 during the months of November to March as they move offshore. Juveniles move inshore to coastal and estuarine areas for about one year and later begin to join adults offshore. Summer flounder typically mature by age 1 with females maturing at 11 inches total length and males maturing at 10 inches total length. Summer flounder have a maximum age of 19 years. They like to burrow into sandy substrates and ambush prey such as small fish, crabs, shrimp, squid and worms (Packer 1999).

Stock Status

The 2021 management track stock assessment indicates that summer flounder is not overfished nor experiencing overfishing.

Stock Assessment

The 2018 summer flounder benchmark stock assessment estimated fishing mortality rates and stock sizes using a statistical catch-at-age model calculated by using the Age Structured Assessment Program. It also included revised National Oceanic and Atmospheric Administration (NOAA) Marine Recreational Information Program estimates of recreational landings and discards that contributed to increased biomass estimates. The benchmark stock assessment indicated that the stock was not overfished, and that overfishing was not occurring in 2017 relative to the new biological reference points established in the 2018 benchmark stock assessment. Fishing mortality estimates increased since 2007 and below average recruitment persisted from 2011 to 2017. Spawning stock biomass was above the new threshold biomass reference point in 2017. Higher biomass projections resulted in a 49% increase in the commercial quota and recreational harvest limit beginning in 2019. The 2021 management track assessment was an update of the 2018 benchmark assessment and indicated that the spawning stock biomass (SSB) was at approximately

86% of the SSB target, fishing mortality was below the threshold, and recruitment still remains below average. The stock assessment report can be found on the summer flounder page on the ASMFC website for further information.

DESCRIPTION OF THE FISHERY

Current Regulations

Commercial: There is a 14-inch total length minimum size limit in Atlantic Ocean waters and a 15-inch total length minimum size limit in internal coastal waters as well as harvest seasons and minimum mesh size requirements for the flounder trawl fishery. Trip limits replaced harvest limits to provide additional opportunities to land the quota, which are established by proclamation [see most recent North Carolina Division of Marine Fisheries (DMF) proclamation on commercial summer flounder fishery]. A bycatch trip limit of 100 pounds is in place for shrimp trawls during closed flounder trawl harvest periods. A license to land flounder from the Atlantic Ocean is required to land more than 100 pounds per trip.

Recreational: Season closures are currently in effect for North Carolina. The recreational closure affects all flounder species in North Carolina and was implemented in accordance with Amendment 3 to the North Carolina Southern Flounder Fishery Management Plan. The 2023 season is currently tentative and will likely occur in September for two weeks for internal and ocean waters of the state. During the open season, a 15-inch total length minimum size limit and 1-fish creel limit will be in effect.

Commercial Fishery

All landings reported as caught in the Atlantic Ocean are considered to be summer flounder by the North Carolina Trip Ticket Program. Since 2019, summer flounder have only been allowed to be harvested by trawls from the Atlantic Ocean (Figure 1). Although in history's past other gears were also comparable in summer flounder landings coming from the Atlantic Ocean. Commercial state allocations were modified via Amendment 21, which became effective on January 1, 2021. The revised allocation system modifies the state-by-state commercial quota allocations in years when the annual coastwide commercial quota exceeds the specified trigger of 9.55 million pounds. North Carolina has an allocation of 27.4% (baseline quota) and an additional allocation of 12.37% if the 9.55 million pounds of coastwide commercial quota is triggered. In recent years, landings peaked in 2004 and have been generally stable since 2007, aside from 2012 and 2013, when landings were lower than average (Table 1, Figure 2). The low landings in 2012 and 2013 were primarily due to the closure of Oregon Inlet to large vessels (such as trawlers) due to shoaling and the consequent transfer of most of North Carolina's quota allocation to Virginia and other states. Since 2014, more ocean trawl vessels returned to North Carolina to land catches, mainly in the Beaufort and Engelhard ports.

Recreational Fishery

Summer flounder harvest is reported through the NOAA Marine Recreational Information Program (MRIP). Recreational estimates across all years have been updated and are now based on the new MRIP Fishing Effort Survey-based calibrated estimates. For more information on MRIP,

see https://www.fisheries.noaa.gov/topic/recreational-fishing-data. Recreational harvest of summer flounder has varied annually but has seen a decline over the years (Table 1, Figure 2). Some of this decline in landings is likely the result of increases in size limits and the lack of these larger summer flounder being prevalent in this area. The limited harvest opportunities and closed and shortened seasons in accordance with Amendment 2 and 3 to the North Carolina Southern Flounder FMP have also contributed to the decline in landings.

MONITORING PROGRAM DATA

Fishery-Dependent Monitoring

Several DMF sampling programs collect biological data on commercial and recreational fisheries that catch summer flounder. Program 433 (ocean trawl fishery) is the primary program that collects commercial length and age data for harvested summer flounder. Other programs that collect information include: 432 (flounder pound net), 434 (ocean gill net), 435 (beach seine), 461 (estuarine gill net), and 437 (long haul seine). Programs 466 (sea turtle bycatch monitoring) and 570 (commercial shrimp trawl fishery characterization) collect length data on harvested and discarded flounder. Recreational fishery sampling for harvest, releases and lengths occurs through the NOAA Marine Recreational Information Program. Age data from the recreational fishery are collected through the North Carolina Carcass Collection Program.

From 1991 to 2022, annual mean length in the commercial fishery increased from 17 to 20 inches total length (TL) (varying through the years) and the mean number of fish measured from 1991 to 2022 was 18,902 (Table 2). Summer flounder harvested commercially during 2022 ranged from 12 to 32 inches TL with 27% being the mode at 15 inches TL (Figure 3). From 1991 to 2022, summer flounder harvested commercially ranged from 12 to 35 inches TL (Table 2, Figure 4).

As for recreational fishery length data from 1982 to 2022, annual mean lengths increased over time as size limits have been implemented. The number of fish measured from 1982 to 2022 were variable (Table 3). Summer flounder harvested recreationally during 2022 ranged from 14 to 20 inches TL with the mode being 18 inches TL (Figure 3). From 1982 to 2022, summer flounder harvested recreationally ranged from 5 to 29 inches TL (Table 3, Figure 5).

Fishery-Independent Monitoring

Several DMF independent sampling programs collect biological data on summer flounder. However, most surveys do not catch summer flounder regularly enough to provide consistent length, age, or abundance data. The main exception is Program 195 (the Pamlico Sound Trawl Survey), which employs a random stratified survey design in waters of Pamlico Sound and its major river tributaries. Stations are randomly selected from strata based upon depth and geographic location. Randomly selected stations are optimally allocated among the strata based upon all previous sampling in order to provide the most accurate abundance estimates (PSE <20). Tow duration is 20 minutes and use double rigged demersal mongoose trawls (9.1m headrope, 1.0m X 0.6m doors, 2.2-cm bar mesh body, 1.9-cm bar mesh cod end and a 100-mesh tail bag extension). The survey takes place in June and September with the samples collected in June serving as a juvenile abundance index (JAI) for summer flounder in North Carolina. Annual mean lengths ranged from 5 to 8 inches TL during 1987 through 2022 (Table 4). During 2020 and 2021,

sampling was impacted during scheduled sampling months due to staffing issues and the COVID pandemic. During this time, sampling did not occur in 2020 and incomplete sampling in 2021. Data from 1999 is also excluded from the average due to sampling occurring in July instead of June (Figure 6). The summer flounder JAI from the Pamlico Sound Survey is one of the recruitment indices provided for the annual coast-wide stock assessment of summer flounder and was used in the 2018 summer flounder benchmark stock assessment.

To characterize age structure, summer flounder otoliths are primarily collected from the commercial ocean trawl fishery but are also collected from other dependent (recreational) and various independent (scientific surveys) sources throughout the year. While scales were used to determine the age of summer flounder historically, otoliths are now preferred and have been collected exclusively since 2016. In 2022, 468 summer flounder otoliths were aged yielding a range in age from 0 to 16 years. Maximum ages since 2010 were higher than previous years, suggesting expansion of the stock age structure. Modal age ranged from 2 to 7 during 1991 through 2022 (Table 5). The age data suggests that summer flounder grow very quickly during their first year of life with an average TL of 13 inches at age 1. They continue to grow to an average TL of 28 inches by age 14 (Figure 7).

RESEARCH NEEDS

Updated research needs from the 2018 summer flounder benchmark 66th Stock Assessment Workshop are provided below. The research needs listed below start with the most recent. Text in parenthesis indicates known progress made to address these needs.

- Continue to explore changes in the distribution of recruitment. Develop studies, sampling programs, or analyses to better understand how and why these changes are occurring, and the implications to stock productivity (progress unknown at this time).
- The reference points are internally consistent with the current assessment. It may be useful to carry uncertainty estimates through all the components of the assessment, biological reference points, and projections (progress unknown at this time).
- Explore the potential mechanisms for recent slower growth that is observed in both sexes (progress unknown at this time).
- Evaluate uncertainties in biomass to determine potential modifications to OFL CV employed (research is ongoing)
- Evaluate fully the sex- and size distribution of landed and discarded fish, by sex, in the summer flounder fisheries (research is ongoing).
- Incorporate sex-specific differences in size at age into the stock assessment (progress has been made and research is ongoing)
- Determine and evaluate the sources of the over-optimistic stock projections (progress has been made)
- Evaluate the causes of decreased recruitment and changes in recruitment per spawner in recent years (progress has been made)

- Further work examining aspects that create greater realism to the summer flounder assessment (e.g., sexually dimorphic growth, sex-specific F, differences in spatial structure [or distribution by size?] should be conducted. This could include: (a) Simulation studies to determine the critical data and model components that are necessary to provide reliable advice and need to determine how simple a model can be while still providing reliable advice on stock status for management use and should evaluate both simple and most complex model configurations. (b) Development of models incorporating these factors that would create greater realism. (c) These first steps (a or b) can be used to prioritize data collection and determine if additional investment in data streams (e.g., collection of sex at age and sex at length and maturity data from the catch, additional information on spatial structure and movement, etc.) are worthwhile in terms of providing more reliable assessment results. (d) The modeling infrastructure should be simultaneously developed to support these types of modeling approaches (flexibility in model framework, MCMC/bootstrap framework, projection framework) (some progress has been made and research is ongoing).
- Develop an ongoing sampling program for the recreational fishery landings and discards (i.e., collect age, length, sex) to develop appropriate age-length keys for ageing the recreational catch (research is needed).
- Apply standardization techniques to all of the state and academic-run surveys, to be evaluated for potential inclusion in the assessment (progress has been made and research is ongoing).
- Continue efforts to improve understanding of sexually dimorphic mortality and growth patterns. This should include monitoring sex ratios and associated biological information in the fisheries and all ongoing surveys to allow development of sex-structured models in the future (research is ongoing).

MANAGEMENT STRATEGY

An update of the summer flounder stock assessment is completed every two years by NMFS Northeast Fisheries Science Center (NEFSC). Data are analyzed from the previous year based on decisions made for the previous benchmark assessment. Projections based on stock assessments are used to set the coast-wide quota each year. Amendments to the FMP are undertaken as issues arise that require action. The Summer Flounder, Scup and Black Sea Bass Fishery Management Plan (FMP) and amendments use output controls (catch and landings limits) as the primary management tool, with landings divided between the commercial (60 percent) and recreational (40 percent) fisheries. Beginning in 2023, revised allocations will be implemented and transitioning to catch-based allocations with 55 percent being commercial and 45 percent being recreational. The FMP also includes minimum fish sizes, bag limits, seasons, gear restrictions, permit requirements, and other provisions to prevent overfishing and ensure sustainability of the fisheries. Recreational bag and size limits and seasons are determined on a regional basis using conservation equivalency. The commercial quota is divided into state-by-state quotas. North Carolina has several specific management strategies for summer flounder (Table 6).

LITERATURE CITED

- ASMFC (Atlantic States Marine Fisheries Commission). 2018. Fisheries Management, Summer Flounder. http://www.asmfc.org/species/summer-flounder.
- MAFMC (Mid-Atlantic Fishery Management Council). 2018. Fisheries, Summer Flounder, Scup, Black Sea Bass. http://www.mafmc.org/sf-s-bsb/.
- NCDMF (North Carolina Division of Marine Fisheries). 2022. North Carolina Fishery Management Plan for Interjurisdictional Fisheries, 2022 Information Update. North Carolina Division of Marine Fisheries, Morehead City, North Carolina. 19 pp.
- NCDMF. 2022. https://deq.nc.gov/about/divisions/marine-fisheries.
- NEFSC (Northeast Fisheries Science Center). 2019. 66th Northeast Regional Stock Assessment Workshop Assessment Report for summer flounder. US Dept Commer, Northeast Fish Sci Cent Ref Doc. 19-08; 1170 p. Available from: http://www.nefsc.noaa.gov/publications/.
- Packer, D., S. Griesback, P. Berrien, C. Zetlin, D. Johnson, and W Morse. 1999. Summer Flounder, Paralichthys dentatus, Life History and Habitat Characteristics. National Oceanic and Atmospheric Administration. 98 pp.

TABLES

Table 1.	Recreational harvest (number of fish landed and weight in pounds) and releases (number of fish) and
	commercial harvest (weight in pounds) of summer flounder from North Carolina for the period 1982-
	2022.

		Recreationa	1	Commercial	
	Numbers	Numbers	Weight	Weight	Total
Year	Landed	Released	Landed (lb)	Landed (lb)	Weight (lb)
1982	2,263,184	1,240,516	2,028,678	6,499,785	8,528,463
1982	1,522,625	601,360	986,346	7,279,379	8,328,403
1985	1,695,404	736,472	2,025,350	12,792,430	14,817,780
1985	2,012,982	476,231	2,153,031	8,968,385	11,121,416
1985	3,228,832	688,243	3,753,337	6,231,310	9,984,647
1980	530,793	1,096,193	403,096	5,362,322	5,765,418
1987	1,469,995	1,895,950	138,242	6,951,749	7,089,991
1988	559,131	509,719	792,196	4,329,403	5,121,599
1989	1,112,750	2,293,475	1,236,371	2,829,105	4,065,476
1990	567,660	1,398,056	622,637	3,630,629	4,003,470
1991	458,311	1,868,903	562,855	2,613,003	4,233,200 3,175,858
1992	438,311 593,005	2,457,437	716,004	3,120,901	3,836,905
1995	767,804	2,437,437 2,094,265	947,445	3,592,781	3,830,903 4,540,226
1994	241,409	2,094,203 955,117	344,315	4,582,176	4,926,491
1995	486,480	1,243,934	582,987	4,227,052	4,920,491 4,810,039
1990	463,367	1,243,934	597,973	4,227,032	2,099,144
1997	403,307 599,776	2,942,394	780,861	2,983,107	2,099,144 3,763,968
1998			466,028		
2000	357,645 611,081	1,097,385 2,007,411	780,211	2,869,055 3,386,578	3,335,083
2000	424,615	1,836,338	577,139	2,784,741	4,166,789 3,361,880
2001	366,467	1,376,069	435,113	4,129,119	4,564,232
2002	177,360	763,794	273,895	3,572,448	4,304,232 3,846,343
2003	318,632	1,283,788	467,869	5,572,448 4,844,118	5,840,545 5,311,987
2004	202,797	734,860	289,495	4,064,464	4,353,959
2005		977,039			
2008	254,653	1,299,735	326,684 379,387	3,981,413 2,670,110	4,308,097
2007	251,068		132,743		3,049,497
	88,501	939,708		2,406,603	2,539,346
2009	219,321	1,894,409	307,692	2,859,039	3,166,731
2010 2011	245,839	1,486,980	341,310	3,310,992	3,652,302
	186,877	1,009,389	311,573	2,854,122	3,165,695
2012	176,553	1,452,828	287,522	1,090,218 541,542	1,377,740
2013	123,742	1,359,319	196,002		737,544 3,127,044
2014	150,201 99,263	1,478,527 856,849	215,294	2,911,750	
2015	65,494		157,437 110,392	2,878,743	3,036,180 2,181,492
2016	,	664,388	· · · · ·	2,071,100	, ,
2017	91,193 57,012	977,285	147,426	1,572,707	1,720,133
2018	57,913	440,676	92,032 52,872	1,654,569	1,746,601
2019	34,895	467,942	52,872	2,025,401	2,078,273
2020	24,699	705,247	37,935	1,779,861	1,817,796
2021	13,863	1,187,109	27,492	2,093,366	2,120,858
2022	10,591	314,007	22,151	2,190,368	2,212,519
Mean	564,068	1,235,851	612,376	3,708,222	4,320,598

Tota	Maximum	Minimum	Mean	Year
Number	Length	Length	Length	
Measured				
16,275	29	12	17	1990
24,855	31	12	17	1991
14,714	30	12	17	1992
21,317	32	12	17	1993
21,837	32	12	18	1994
18,805	30	12	17	1995
18,004	30	12	17	1996
13,074	30	12	17	1997
21,538	29	12	18	1998
11,976	31	12	19	1999
24,360	30	12	19	2000
19,994	30	12	19	2001
21,790	31	12	18	2002
17,558	32	12	19	2003
20,469	33	12	19	2004
20,660	32	13	19	2005
20,946	33	12	20	2006
26,280	30	12	19	2007
27,914	31	12	20	2008
19,801	31	13	20	2009
23,381	33	12	20	2010
17,202	31	12	19	2011
7,682	33	13	20	2012
6,452	31	13	21	2013
20,982	35	13	20	2014
28,145	35	13	20	2015
24,268	32	12	20	2016
14,281	33	12	20	2017
13,844	32	13	20	2018
18,964	33	13	20	2019
14,768	35	12	20	2020
17,884	32	13	19	2021
13,742	32	13	19	2022

Table 2.Summer flounder length (total length, inches) data from commercial fish house samples in North
Carolina, 1990–2022.

Year	Mean	Minimum	Maximum	Total
	Length	Length	Length	Number
				Measured
1982	13	8	22	562
1983	12	6	19	150
1984	14	5	19	244
1985	14	5	20	274
1986	14	8	23	281
1987	13	7	29	400
1988	13	8	25	717
1989	15	9	22	338
1990	14	6	25	1,285
1991	14	5	20	810
1992	14	8	22	556
1993	14	8	25	979
1994	15	9	39	1,454
1995	15	10	28	484
1996	15	8	23	1,155
1997	15	9	22	998
1998	15	11	23	1,239
1999	15	12	25	544
2000	15	11	25	703
2001	15	12	23	915
2002	15	9	25	566
2003	15	13	21	121
2004	16	11	23	244
2005	16	13	23	193
2006	15	12	21	217
2007	16	13	21	286
2008	16	13	19	88
2009	16	13	20	136
2010	16	12	22	259
2011	16	13	24	213
2012	16	11	24	228
2013	16	14	23	114
2014	16	13	19	137
2015	16	13	20	116
2016	16	13	21	59
2017	16	13	24	129
2018	16	13	20	91
2019	16	13	19	65
2020	16	8	24	38
2021	17	15	19	13
2022	17	15	21	34

Table 3.Summer flounder length (total length, inches) data from NOAA Marine Recreational Information
Program recreational samples in North Carolina, 1982–2022.

Year	Mean	Minimum	Maximum	Total
	Length	Length	Length	Number
				Measured
1987	6	1	19	1,711
1988	7	2	15	493
1989	6	2	14	662
1990	6	3	15	763
1991	6	3	14	359
1992	6	3	16	874
1993	6	3	13	619
1994	7	3 3	13	842
1995	7	3	13	607
1996	5	3	15	1,378
1997	6	3	17	1,044
1998	6	3 3 2	16	794
1999	7	2	14	408
2000	7	3	18	401
2001	6	3 3	17	1,225
2002	6	3	16	985
2003	6	3	16	592
2004	6	2	16	536
2005	5	3	13	710
2006	7	3	15	310
2007	6	3	13	397
2008	6	3	16	1,096
2009	7	3 2	19	596
2010	6	2	15	685
2011	6	3	17	695
2012	7	3	16	644
2013	6	3 3 2 3	14	1,169
2014	6	2	17	596
2015	7	3	17	477
2016	6	3	12	272
2017	6	3	14	559
2018	6	3	12	618
2019	6	3	15	400
2020*	7	4	13	56
2021*	8	3	14	30
2022	8	2	17	319

Table 4.Summer flounder length (total length, inches) data from Program 195 (Pamlico Sound Survey) samples
in North Carolina, 1987–2022.

*Note: Data for 2020 and 2021 not usable due to staffing issues and insufficient sampling during COVID-19.

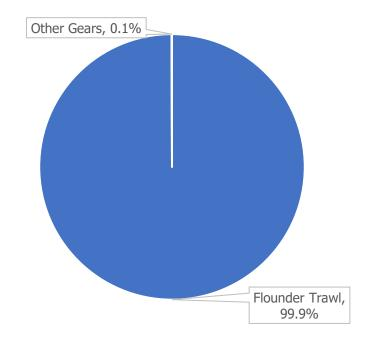
Year	Modal	Minimum	Maximum	Total
i cai	Age	Age	Age	Number
	nge	nge	nge	Aged
1991	2	0	8	635
1992		0	7	359
1993	2 2	0	6	401
1994	2	0	7	552
1995		0	7	535
1996	2 2 2	1	, 9	476
1997	2	0	6	444
1998	2	ů 0	6	476
1999	3	1	8	412
2000	3	1	8	569
2001	4	1	8	499
2002	3	1	8	609
2003	3	1	8	610
2004	3	1	10	553
2005	3	1	11	620
2006	4	1	11	682
2007	3	1	11	697
2008	4	1	11	751
2009	5	1	11	723
2010	3	1	14	783
2011	4	2	12	417
2012	3	1	13	541
2013	4	0	13	610
2014	5	1	16	1,128
2015	6	0	17	890
2016	7	0	18	998
2017	4	0	19	1,179
2018	5	0	19	882
2019	5	0	19	925
2020	4	0	17	761
2021	4	1	12	628
2022	5	0	16	468

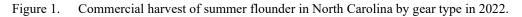
Table 5.Summer flounder age samples collected from both dependent (commercial and recreational fisheries) and
independent (surveys) sources in North Carolina from 1991–2022.

 Table 6.
 Summary of management strategies by North Carolina for summer flounder.

Management Strategy	Outcome	
14-inch total length (Atlantic Ocean waters) and 15-inch total length (internal coastal waters) minimum size limit for the commercial fishery	Size limit accomplished by rule 3M.0503(a)	
Minimum trawl stretched mesh size of ≥ 5 ½-inches (diamond) or ≥ 6 -	Rules 3M.0503(b)	
inches (square) throughout the body, extensions and tailbag required to	3M.0503(f)	
possess more than 100 pounds of flounder May 1 through October 31 or	3M.0503(g)	
more than 200 pounds of flounder November 1 through April 30 (flynets are exempt from minimum trawl mesh requirements)	3M.0503(h)(1-3)	
Owner of a vessel required to possess a Licenses to Land flounder from the Atlantic Ocean and in order for a dealer to purchase or offload ≥ 100 pounds of flounder from the Atlantic Ocean.	Rules 3M.0503(c)(1-4)	
Commercial seasons that allocate 80 percent of the quota to the winter season (starting January 1), a bycatch trip limit of 100 pounds during the closed season and the remaining quota allocated to the fall season	he Rule suspended for 2013 and 2014	
(starting no earlier than November 1)		
Trip limits established for the open seasons	Rule 3M.0503(j) Specific trip limits by Proclamation Authority	
15-inch total length (Atlantic Ocean and internal coastal waters) minimum size and 4 fish creel limit for recreational fishery in all joint and coastal waters	Proclamation FF-4-2017	

FIGURES





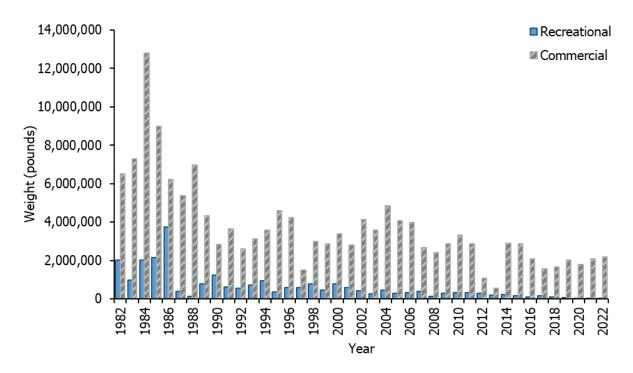


Figure 2. Annual commercial and recreational landings in pounds for summer flounder in North Carolina from 1982–2022.

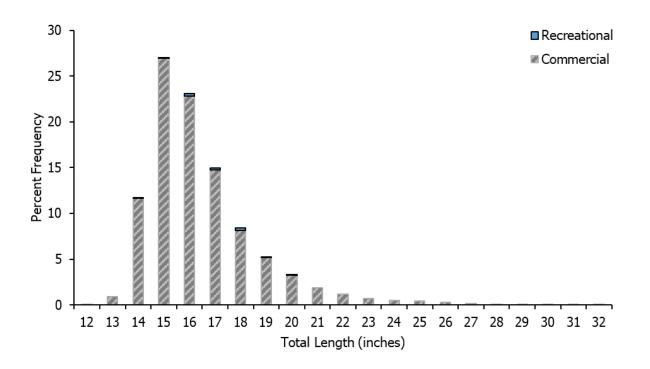


Figure 3. Commercial and recreational length frequency distribution from summer flounder harvested in North Carolina in 2022.

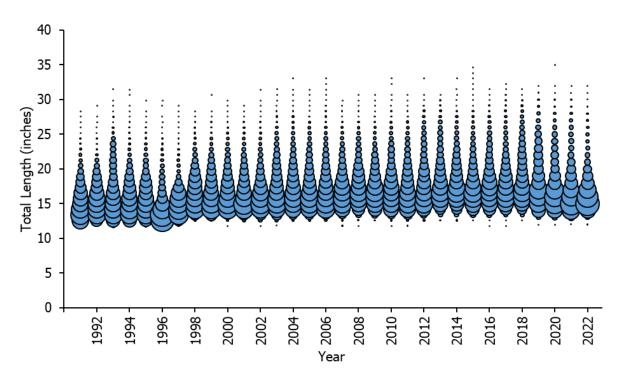


Figure 4. Commercial length frequency (total length, inches), of summer flounder harvested in North Carolina from 1991–2022. Bubbles represent fish at length and the bubble size is proportional to the number of fish at that length.

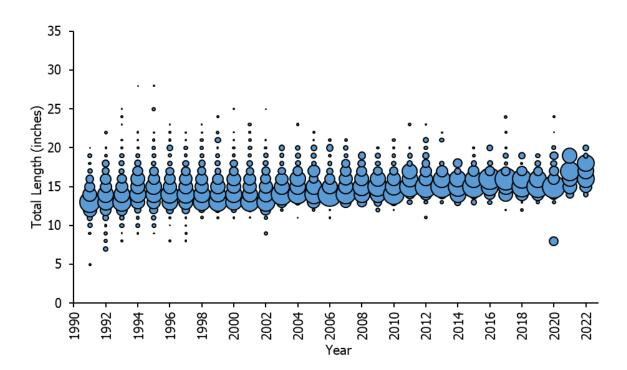


Figure 5. Recreational length frequency (total length, inches), of summer flounder harvested in North Carolina from 1991–2022. Bubbles represent fish at length and the bubble size is proportional to the number of fish at that length.

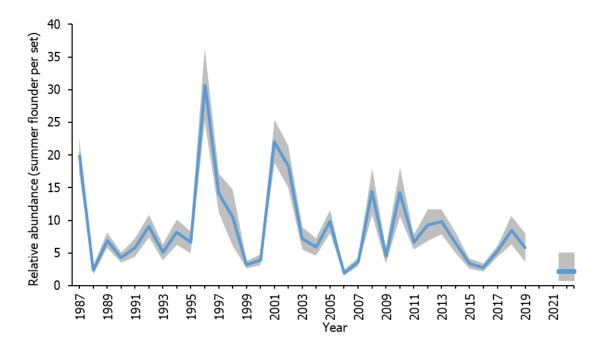


Figure 6. The annual summer flounder juvenile abundance index with standard error shaded in the gray from the North Carolina Program 195 (Pamlico Sound Survey) Survey for the period of 1987–2022. Data from 2020 and 2021 will not be used due to staffing issues and incomplete sampling corresponding with the COVID-19 pandemic.

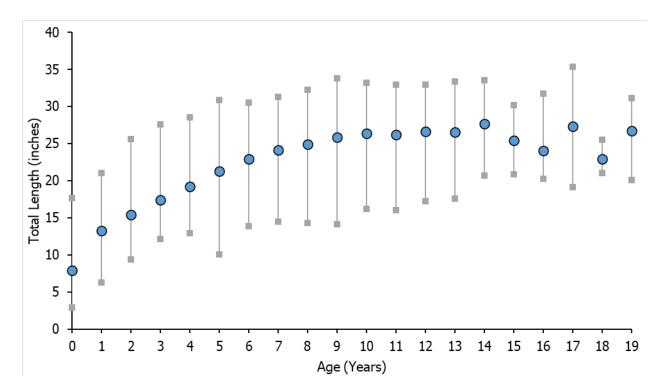


Figure 7. Summer flounder length at age based on age samples collected in North Carolina from 1991–2022. Blue circles represent the mean size at a given age while the gray squares represent the minimum and maximum observed size for each age.