



### **Striped Mullet Fishery Management Plan: Amendment 2**

DEPARTMENT OF ENVIRONMENTAL QUALITY Marine Fisheries

MFC February Business Meeting | Willow Patten, Jeffrey Dobbs | February 22, 2024



# **Presentation Outline**

- Goal and Objectives
- Stock Assessment
- Overview of Issue/Info Papers
- AC Input and Public Comment
- DMF Recommendations
- Striped Mullet Amendment 2 Timeline
- Questions
- MFC Vote on Preferred Management Options

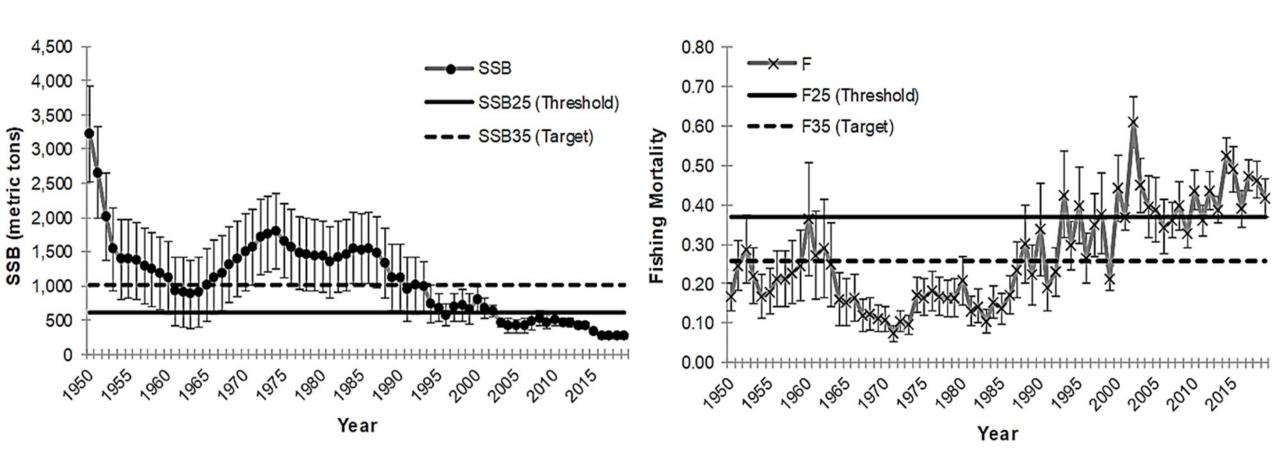
# Goal and Objectives

The goal of Amendment 2 is to manage the striped mullet fishery to achieve a self-sustaining population that provides sustainable harvest using sciencebased decision-making processes. The following objectives will be used to achieve this goal.

### **Objectives:**

- Implement management strategies within North Carolina that sustain and/or restore the striped mullet spawning stock with adequate age structure abundance to maintain recruitment potential and prevent overfishing.
- Promote the restoration, enhancement, and protection of critical habitat and environmental quality in a manner consistent with the Coastal Habitat Protection Plan, to maintain or increase growth, survival, and reproduction of the striped mullet stock.
- Use biological, social, economic, fishery, habitat, and environmental data to effectively monitor and manage the fishery and its ecosystem impacts.
- Advance stewardship of the North Carolina striped mullet stock by promoting practices that minimize bycatch and discard mortality.

### Stock Assessment



Spawning stock biomass (SSB) for the North Carolina striped mullet stock by year, including the target and threshold values used in the 2022 stock assessment.

Fishing Mortality (F) for the North Carolina striped mullet stock by year, including the target and threshold values used in the 2022 stock assessment.

### **Overview of Issue and Information Papers**

# Information Paper

# Issue Papers



Appendix 1: Small Mesh Gill Net Characterization in the North Carolina Striped Mullet Fishery



Appendix 2: Achieving Sustainable Harvest in the North Carolina Striped Mullet Fishery



Appendix 3:

Characterization and Management of the North Carolina Recreational Striped Mullet Fishery

### Appendix 2:

# Achieving Sustainable Harvest in the North Carolina Striped Mullet Fishery

	_	n Years from 2024			
Reduction	Recruitment Assumption	Reach Target	Reach Threshold		
21.3%	Low	Never (0%)	7 (68%)		
	Average	8 (78%)	2 (100%)		
35.4%	Low	Never (0%)	3 (99%)		
	Average	4 (100%)	2 (100%)		

21.3% - 35.4% reduction is projected to bring spawning stock biomass to threshold, even with low recruitment

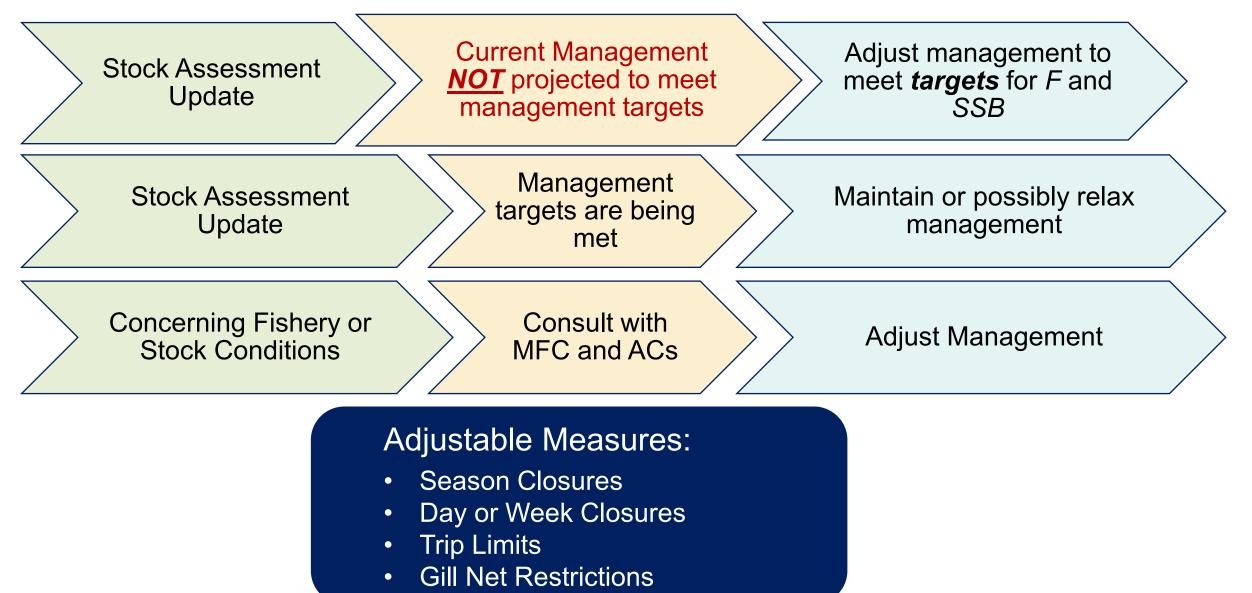
# *Appendix 2: Achieving Sustainable Harvest in the North Carolina Striped Mullet Fishery*

### Topics:

- Size Limits
- Season Closures
- Trip Limits
- Day of Week Closures
- Combinations of Measures
- Stop Net Fishery
- Seasonal Catch Limits (Quotas)
- Area Closures
- Limited Entry
- Adaptive Management




### Appendix 2: Adaptive Management Framework



# Appendix 3: Characterization and Management of the North Carolina Recreational Mullet Fishery

Options maintain traditional uses of the fishery while supporting sustainability objectives

- Individual Bag Limits
- Size-based Bag Limits
- Seasonal Bag Limits
- Vessel Limits
- For-Hire Fishing Bag and Vessel Limits
- Adaptive Management





Current Recreational Bag Limit: 200 Fish

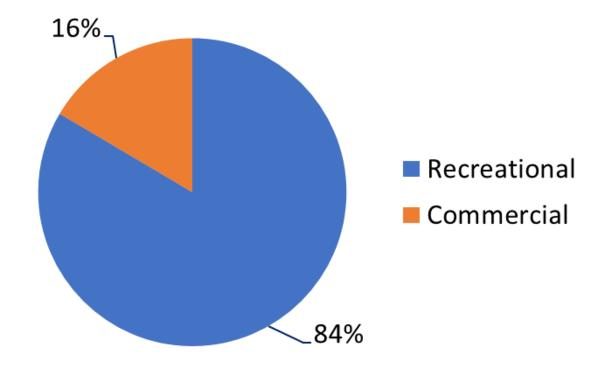
## **Online Public Comment**

### **Respondents**

- 97 responses
- 84% Recreational
- 16% Commercial

### **Overview of Responses**

- Overfishing concern
- Enforcement
- Economic Impact
- Environmental Factors
- Regional Impacts



## AC Recommendations and Public Comment

#### **Northern AC:**

5.a - Saturday-Sunday Closure6.a - No Stop Net Fishery Catch Cap

#### Southern AC:

- 5.n Jan 1-31 and Nov 16-Dec 31 50 lb Trip Limit, Sat-Sun 50 lb, Feb 1-Oct 15 500 lb
- 6.b 30,000 lb Stop Net Fishery Catch Cap
- 1.b 50 Fish Recreational Bag Limit
- 2.b Exception for For Hire Vessel Operations to Possess Bag Limit for Number of Anglers they are Licensed to Carry, Including in Advance of a Trip
- 10 Adaptive Management

#### **Finfish AC:**

- 5.a Saturday-Sunday Closure with No Stop net Fishery Catch Cap
- 1.a Status Quo for Recreational Fishery
- 10 Adaptive Management

### Amendment 2: DMF Commercial Fishery Recommendations

### **Commercial Fishery:**

- 34.9% reduction
- Saturday-Sunday Closure (Jan. 1-Sept. 30) (Table 2.18, 5.n)
- Saturday-Monday Closure (Oct. 1-Dec. 31) (Table 2.18, 5.n)
- Manage stop net fishery with same management measures as rest of fishery (6.a)
- Adaptive Management Framework (10)



### Amendment 2: DMF Recreational Fishery Recommendations

### **Recreational Fishery**

- Recreational individual bag limit of 100 fish (Table 3.7, 1.c)
- Recreational vessel limit of 400 fish (Table 3.7, 1.c)
- Exception for For Hire Vessel Operations to possess a bag limit for the number of anglers fishing up to the 400-fish maximum (including in advance of a trip) (Table 3.7, 2.c)

### Amendment 2 Timeline

- Division holds public scoping period
- Marine Fisheries Commission approve goal and objectives of FMP
- Division drafting FMP
- Division holds workshop to further develop draft FMP with plan advisory committee
- Division updating draft plan
- Marine Fisheries Commission vote to send draft FMP for public and advisory committee review
- Commission advisory committees meet to review draft FMP and receive public comment

Current Step

Marine Fisheries Commission select preferred management options

Next Step

- Department of Environmental Quality Secretary and legislative review draft FMP
- Marine Fisheries Commission vote on final adoption of FMP

• Division and Marine Fisheries Commission implement management strategies

### **MFC** Action Item

# Vote on preferred management options for Amendment 2 to the Striped Mullet Fishery Management Plan

# Questions?

Willow Patten Washington Regional Office 252-948-3884 Willow.Patten@deq.nc.gov Jeffrey Dobbs Central District Office 252-515-5640 Jeffrey.Dobbs@deq.nc.gov

### **MFC** Action Item

# Vote on preferred management measures for Amendment 2 to the Striped Mullet Fishery Management Plan

### **DMF Recommendations**

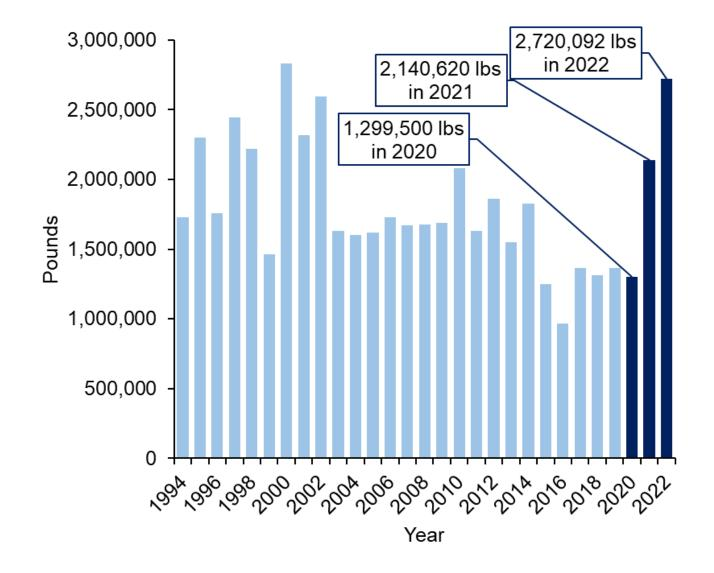
- 5.n: Saturday-Sunday Closure (Jan. 1-Sept. 30), Saturday-Monday Closure (Oct. 1-Dec. 31)
- 6.a: Manage stop net fishery with same management measures as rest of fishery
- 10: Adaptive Management Framework
- 1.c: Recreational individual bag limit of 100 fish and vessel limit of 400 fish
- 2.c: Exception for For Hire Vessel Operations to possess a bag limit for the number of anglers fishing up to the 400-fish maximum (including in advance of a trip)

#### Table 2.11. Percent of harvest by day of week or combination of days, 2019 and 2017-2021.

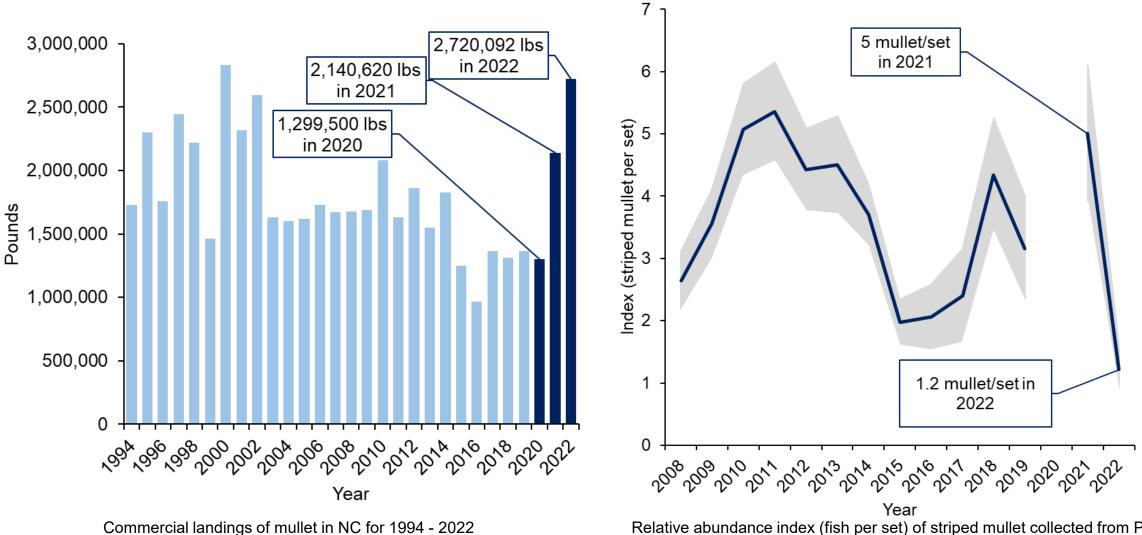
Day(s) of Week	2019 Landings	Landings (%)	2017-2021 Landings	Landings (%)
Sunday	162,709	11.9	780,061	10.4
Monday	209,707	15.4	1,201,290	16.1
Tuesday	247,756	18.2	1,273,991	17.0
Wednesday	190,343	14.0	1,148,997	15.4
Thursday	191,313	14.0	1,038,243	13.9
Friday	173,090	12.7	1,048,743	14.0
Saturday	187,294	13.7	984,763	13.2
Saturday-Sunday	350,003	25.7	1,764,823	23.6
Friday-Sunday	523,093	38.4	2,813,566	37.6
Saturday-Monday	559,710	41.1	2,966,113	39.7
Friday-Monday	732,800	53.8	4,014,856	53.7

Option	Season Closure	Daily Trip Limit (lb.)	Day of Week Closure	% Reduction	% Reduction with 30k Stop Net Cap
5.a*			Sat-Sun	25.7	24.0
5.b	Dec 1-Dec 31	Jan-Sep 1,000; Sat-Sun 50 lb		28.1	26.4
5.c*		Jan-Sep 1,000	Sat-Sun	28.5	26.9
5.d	Dec 1-Dec 31	Jan-Oct 15 1,000; Sat-Sun 50 lb		28.9	27.3
5.e	Nov 12-Dec 31	1,000		29.1	27.5
5.f*		Jan-Oct 15 1,000 lb	Sat-Sun Jan-Oct Sat-Sun; Nov-	29.3	27.7
5.g			Dec Sat-Mon	30.0	28.5
5.h		Jan-Oct 15 and Dec 500; Sat-Sun 50 lb		31.3	29.8
5.i	Dec 1-Dec 31	Jan-Sep 1,000 Jan and Dec 100 lb; Feb-Sep 500 lb;	Sat-Sun	31.8	30.2
5.j		Sat-Sun 50 lb		32.4	30.9
5.k	Dec 1-Dec 31	Jan-Oct 15 1,000	Sat-Sun	32.6	31.1
5.I	Nov 8-Dec 31	1,000 Jan and Dec 50 lb; Sat-Sun 50 lb;		34.6 34.6	33.1
5.m		Feb-Oct 15 500 lb			33.2
5.n⁺			Jan-Sept Sat-Sun; Oct-Dec Sat-Mon	34.9	33.4
5.0		Jan-Oct 15 and Dec 500 Jan1-31 and Nov16-Dec31 50 lb.,	Sat-Sun	35.4	33.9
5.p		Sat-Sun 50 lb, Feb1-Oct15 500lb		36.9	35.5
5.q		Jan and Dec 100 lb; Feb-Sep 500 lb	Sat-Sun	36.5	36.0
5.r	Nov 12-Dec 31	1,000	Sat	38.6	37.2

\*Endorsed by Striped Mullet FMP AC \*DMF Recommendation

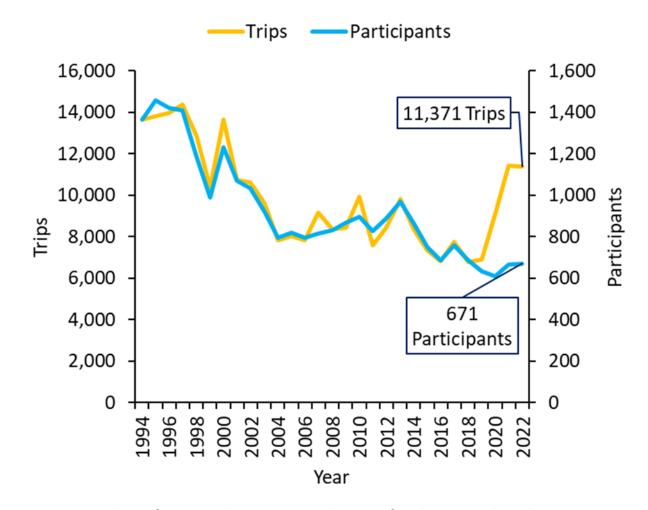


Commercial landings of mullet in NC for 1994 - 2022



Relative abundance index (fish per set) of striped mullet collected from Program 915 in the Pamlico Sound, Pamlico, Pungo, Neuse, and New Rivers from August-December 2008-2022. Gray shading shows ±1 standard error. Sampling was not conducted in 2020.

### Overview of the Commercial Fisheries



Number of trips and participants by year for the striped mullet commercial fishery in NC from 1994 to 2021