Chapter II: COMMERCIAL FISHERY STATISTICS

TABLE OF CONTENTS

PROGRAM NARRATIVE	
LITERATURE CITED	
CONTACTS	II-5

LIST OF TABLES

Table II.1	Commercial landings of finfish and shellfish.	II-6
Table II.2	Annual number of dealers, participants, vessels, and trips for North Carolina	II-10
Table II.3	Commercial landings of select species of finfish and shellfish.	II-11
Table II.4	Number of participants, trips, and vessels for specific species	II-36
Table II.5	Top five species landed by waterbody.	II-46
Table II.6	Commercial oyster landings by year.	II-74
Table II.7	Commercial oyster landings (pounds of meat) by gear.	II-78
Table II.8	Commercial seafood landings by county of landing	II-81
Table II.9	Commercial seafood landings by dealer city	II-90
Table II.10	Commercial seafood landings (pounds and value) by waterbody.	II-120
Table II.11	Annual trips and landings by major finfish fisheries.	II-135
Table II.12	Commercial seafood landings by gear	II-138
Table II.13	Number of participants, trips, and vessels by gear type.	II-153

LIST OF FIGURES

Figure II.1	Commercial landings of finfish and shellfish.	II-8
•	Ex-vessel value of finfish and shellfish landings	
-	Commercial oyster landings and ex-vessel value	
Figure II.4	Commercial oyster landings by gear type	II-80

LIST OF APPENDICES

Appendix II.1	Trip Ticket Waterbody Maps #1	. II-163
Appendix II.2	Trip Ticket Waterbody Maps #2	II-165
Appendix II.3	Trip Ticket Waterbody Maps #3	. II-167

PROGRAM NARRATIVE

This chapter of the document contains commercial fishery landings for North Carolina from 1950 to 2022. From 1950 to 1977, commercial landings in North Carolina were obtained by the National Marine Fisheries Service (NMFS). These data were kindly provided to the North Carolina Division of Marine Fisheries (NCDMF) for inclusion in this document. From 1978 to 1993, data were obtained via a NMFS/NCDMF cooperative statistics program. These two programs depended on surveying dealers for monthly landings and value.

Although these two programs provided invaluable information, there were shortcomings. First, not all licensed dealers were surveyed. Instead, mostly larger, established firms representing a regional cross section of the state were surveyed. These dealers voluntarily supplied the information, although not all dealers surveyed were willing to be involved. Second, these data were not obtained at the trip level. Trip level data allow the analyst to provide fisheries managers with effort data not available at the monthly summary level.

The North Carolina legislature mandated trip level reporting of all commercial fishery landings by licensed dealers to alleviate the shortcomings of the voluntary survey method. The resulting Trip Ticket Program began in 1994. This program requires dealers to complete a trip ticket for each transaction with a fisherman and to submit these reports to the NCDMF on a monthly basis. The program currently allows dealers to submit either paper or electronic trip ticket reports.

Changes in reporting methods over the years are evident in the presentation of the data in this document. If all the data in a particular table were available from 1950 to 2022 then it is presented as such. Zeros are shown when no landings were reported for that year, species, gear, etc. Dashes within a table instead of zeros indicate data were not collected for that year, species, gear, etc. Typically, dashes in the tables were a result of more specific codes created over time to replace generic codes for species, gear, or waterbodies.

In most cases, landings of commercially important species including the gear used and the harvest area are available back to 1972. In other instances, such as oyster landings, data were available as far back as 1887 and are therefore included (Chestnut and Davis 1975). However, some data, primarily involving participation or effort variables, can only be provided back to 1994, the beginning of the Trip Ticket Program.

There are approximately 400 three-digit species codes of finfish and shellfish obtained via trip tickets. Some codes consist of individual species, others as genera, families, or unclassified fish or shellfish. Each code was devised to allow dealers flexibility in how they code certain landings while maintaining as much specificity as possible. The codes are further developed to over 1,300 individual trip ticket codes that contain the species along with the condition, size, and market grade at the time of landing. Since it would have made this document extremely protracted to present data on each species, species were grouped into about 50 groups. Determination of how to develop the groups was based on the relative importance of the species to the NCDMF mission.

For example, data for individual species are presented if there is either a state or council fishery management plan for that species. If a species was determined to be relatively unimportant, it was grouped into "Finfish, Other" or "Shellfish, Other". Data for species grouped as "Other" are available by specific request. All measurements in pounds are converted to whole weight (using conversion factors).

All ex-vessel value data included in this book were obtained by monthly surveys of dealers or from dealers who voluntarily supply price data through the Trip Ticket Program. The NCDMF does not mandate dealers to supply price information. Prices voluntarily supplied are usually on a price per pound basis but may also be price per unit (e.g., per bushel or per number). These data have not been adjusted for inflation.

Some of the data contained in this book are confidential and if so, are hidden and indicated by three asterisks (***). The NCDMF confidentiality policy states that if the data are derived from fewer than three fishermen, vessels, and/or dealers then the data are confidential and cannot be distributed outside the NCDMF. NC General Statute 113-170.3(c) protects the confidentiality of trip ticket data. Confidential data can only be released in a summarized format that does not allow the user to associate landings or purchases to any individual.

There are other important considerations to consider when viewing these data. When a dealer completes a paper trip ticket, there is only one waterbody recorded per trip (see appendices). If the fisherman happens to fish more than one waterbody during a given trip, then the waterbody from which most of the catch is taken is recorded as the waterbody on the trip ticket to which all the catch from that trip is assigned. A fisherman can record up to three gears per trip. However, in some cases, the catch made during that trip is not directly assigned to the gear from which it was caught. During these analyses, all landings from a given trip are reported under the first gear type listed on the trip ticket for that given trip. This gear type may not be the actual gear used to harvest the landings assigned to it. Data supplied in an electronic format are not affected by these limitations. The software allows dealers to record each species with a specific gear used to harvest the catch and the specific waterbody where harvest occurred.

Staff within the Trip Ticket Program constantly strive to provide timely data while ensuring that all data are as accurate as possible. To ensure accuracy, errors that are found during screening and editing stages are addressed and corrected. An unfortunate consequence of ensuring accuracy is that historical data may change. This book contains the most current data available at the time of publication; therefore, these data differ from other published reports from the NCDMF. If you require the most current commercial landings data, have a need for specific data not found in this book, or require clarification, please contact the Trip Ticket Coordinator, License and Statistics Section, Division of Marine Fisheries at 800-682-2632 or via e-mail at Alan.Bianchi@deq.nc.gov. Summary of North Carolina commercial landings data are also available on the NCDMF website at https://www.deq.nc.gov/about/divisions/marine-fisheries/science-and-statistics/fisheries-statistics and via the Atlantic Coastal Cooperative Statistics Program (ACCSP) website at www.ACCSP.org.

LITERATURE CITED

Chestnut, A. F. and Davis, H. S. 1975. Synopsis of Marine Fisheries of North Carolina. Part I. Statistical Information, 1880-1973. Sea Grant Publication UNC-SG-75-12. University of North Carolina Sea Grant, North Carolina State University, Raleigh, North Carolina.

CONTACTS

The commercial Trip Ticket Program and statistics are administered by the North Carolina Division of Marine Fisheries, Morehead City Headquarters Office. For additional information regarding data requests, quota monitoring, or the Trip Ticket Program, please consider the list below.

North Carolina Division of Marine Fisheries Alan Bianchi, Trip Ticket Coordinator 3441 Arendell St P.O. Box 769 Morehead City, NC 28557 800-682-2632 <u>Alan.Bianchi@deq.nc.gov</u>

North Carolina Division of Marine Fisheries Meredith Whitten, Trip Ticket Analyst 3441 Arendell St P.O. Box 769 Morehead City, NC 28557 800-682-2632 <u>Meredith.Whitten@deq.nc.gov</u>

	Finfisl	h	Shell	fish	Tot	al
Year	Pounds	Value	Pounds	Value	Pounds	Value
2022	19,349,911	\$33,831,245	15,702,653	\$34,983,442	35,052,564	\$68,814,687
2021	18,886,044	\$32,406,473	23,485,270	\$57,373,288	42,371,314	\$89,779,761
2020	18,493,768	\$26,824,636	24,485,736	\$50,705,685	42,979,504	\$77,530,321
2019	19,214,068	\$32,349,333	33,886,272	\$54,493,544	53,100,340	\$86,842,878
2018	17,964,889	\$31,591,225	27,801,131	\$46,252,426	45,766,020	\$77,843,650
2017	19,766,688	\$35,689,505	34,657,871	\$61,005,504	54,424,558	\$96,695,009
2016	19,934,250	\$32,755,661	40,061,534	\$61,416,333	59,995,783	\$94,171,994
2015	23,292,687	\$32,393,444	42,676,911	\$62,372,543	65,969,598	\$94,765,987
2014	29,456,169	\$37,033,146	32,519,243	\$57,077,130	61,975,412	\$94,110,276
2013	22,006,731	\$29,824,080	28,220,570	\$49,365,101	50,227,302	\$79,189,181
2012	22,734,334	\$31,016,774	33,956,601	\$41,554,318	56,690,935	\$72,571,092
2011	29,739,093	\$31,278,458	37,762,921	\$39,905,550	67,502,014	\$71,184,008
2010	32,497,821	\$33,371,022	39,504,040	\$46,495,710	72,001,861	\$79,866,731
2009	32,330,247	\$33,983,575	36,633,075	\$43,212,386	68,963,323	\$77,195,960
2008	27,621,065	\$34,419,871	43,579,163	\$52,389,826	71,200,227	\$86,809,698
2007	30,415,458	\$36,192,574	32,459,521	\$46,090,964	62,874,979	\$82,283,538
2006	35,643,190	\$37,669,929	33,100,157	\$32,415,388	68,743,347	\$70,085,317
2005	49,433,481	\$34,895,865	30,195,429	\$29,992,539	79,628,910	\$64,888,404
2004	91,381,709	\$38,904,066	42,725,593	\$40,801,008	134,107,302	\$79,705,074
2003	88,672,089	\$33,742,337	50,751,417	\$53,370,495	139,423,505	\$87,112,832
2002	110,937,770	\$37,266,810	49,236,536	\$57,480,726	160,174,305	\$94,747,536
2001	98,046,600	\$36,085,805	39,118,691	\$52,056,307	137,165,291	\$88,142,112
2000	102,060,290	\$39,593,160	52,159,808	\$68,721,651	154,220,098	\$108,314,811
1999	86,092,743	\$34,774,066	67,648,301	\$64,905,519	153,741,044	\$99,679,585
1998	111,407,313	\$38,616,550	68,823,245	\$62,401,985	180,230,558	\$101,018,535
1997	163,514,248	\$46,295,317	65,051,082	\$62,692,789	228,565,330	\$108,988,106
1996	117,381,139	\$42,806,079	73,741,463	\$62,725,091	191,122,602	\$105,531,170
1995	118,636,223	\$45,657,193	57,128,907	\$63,710,744	175,765,130	\$109,367,937
1994	130,406,672	\$37,327,503	62,505,653	\$53,942,991	192,912,325	\$91,270,493
1993	118,359,356	\$29,660,592	52,338,120	\$34,943,200	170,697,476	\$64,603,792
1992	106,089,955	\$26,359,229	48,339,866	\$31,665,415	154,429,821	\$58,024,644
1991	157,651,237	\$28,648,802	54,989,911	\$38,138,904	212,641,148	\$66,787,706
1990	125,181,567	\$31,388,992	49,811,302	\$39,303,298	174,992,869	\$70,692,290
1989	117,328,601	\$33,449,737	47,868,878	\$40,507,870	165,197,479	\$73,957,607
1988	143,831,049	\$34,243,428	48,862,127	\$43,513,326	192,693,176	\$77,756,754
1987	114,956,317	\$29,698,852	42,367,602	\$36,008,434	157,323,919	\$65,707,286
1986	134,399,216	\$29,183,330	34,482,409	\$34,047,519	168,881,625	\$63,230,849
1985	170,331,478	\$28,986,432	44,542,610	\$35,606,434	214,874,088	\$64,592,866
1984	235,844,829	\$31,214,354	41,324,162	\$26,048,714	277,168,991	\$57,263,068
1983	244,086,111	\$27,752,454	43,646,719	\$29,672,531	287,732,830	\$57,424,985
1982	259,889,675	\$31,974,441	48,078,248	\$31,849,411	307,967,923	\$63,823,852
1981	388,552,891	\$36,280,328	43,452,992	\$21,239,682	432,005,883	\$57,520,010
1980	308,046,031	\$34,725,754	48,146,775	\$34,057,756	356,192,806	\$68,783,510
1979	354,085,423	\$32,829,300	36,386,661	\$25,624,765	390,472,084	\$58,454,065
1978	269,229,292	\$24,388,794	30,312,055	\$16,220,071	299,541,347	\$40,608,865

Table II.1Commercial landings of finfish and shellfish.

	Finf	ïsh	Shel	lfish	Tot	tal
Year	Pounds	Value	Pounds	Value	Pounds	Value
1977	224,865,426	\$16,079,228	19,885,159	\$12,295,207	244,750,585	\$28,374,435
1976	200,023,988	\$14,613,266	20,453,247	\$12,796,018	220,477,235	\$27,409,284
1975	214,517,385	\$12,255,425	17,186,106	\$7,197,252	231,703,491	\$19,452,677
1974	173,240,234	\$10,346,553	22,808,968	\$6,977,884	196,049,202	\$17,324,437
1973	111,866,832	\$8,515,708	18,585,830	\$7,438,924	130,452,662	\$15,954,632
1972	146,847,017	\$5,760,579	21,054,543	\$6,038,260	167,901,560	\$11,798,839
1971	119,235,800	\$4,378,815	24,239,000	\$6,848,447	143,474,800	\$11,227,262
1970	145,176,735	\$4,570,898	28,464,800	\$4,794,947	173,641,535	\$9,365,845
1969	187,577,500	\$5,055,456	31,456,100	\$7,469,965	219,033,600	\$12,525,421
1968	206,881,200	\$4,600,437	25,297,700	\$5,104,104	232,178,900	\$9,704,541
1967	203,166,300	\$4,800,080	21,921,500	\$3,527,727	225,087,800	\$8,327,807
1966	222,881,700	\$5,013,392	28,049,800	\$4,557,549	250,931,500	\$9,570,941
1965	203,410,000	\$5,060,844	30,550,600	\$4,180,510	233,960,600	\$9,241,354
1964	208,757,800	\$4,519,059	29,821,400	\$3,503,993	238,579,200	\$8,023,052
1963	232,964,700	\$4,385,693	23,687,000	\$2,661,207	256,651,700	\$7,046,900
1962	162,851,200	\$3,333,240	19,533,000	\$3,422,087	182,384,200	\$6,755,327
1961	265,871,500	\$4,325,514	20,879,300	\$2,343,004	286,750,800	\$6,668,518
1960	242,377,100	\$3,856,426	22,871,100	\$3,163,453	265,248,200	\$7,019,879
1959	319,564,100	\$5,160,993	23,048,000	\$3,081,492	342,612,100	\$8,242,485
1958	273,633,400	\$5,632,806	16,617,500	\$2,062,802	290,250,900	\$7,695,608
1957	216,130,700	\$4,571,746	21,026,800	\$3,551,680	237,157,500	\$8,123,426
1956	284,547,800	\$5,414,049	16,170,100	\$2,700,842	300,717,900	\$8,114,891
1955	212,335,400	\$3,981,159	20,760,800	\$3,303,177	233,096,200	\$7,284,336
1954	192,951,800	\$4,242,595	20,313,800	\$2,693,839	213,265,600	\$6,936,434
1953	165,303,400	\$3,568,981	27,344,200	\$4,696,411	192,647,600	\$8,265,392
1952	222,565,900	\$4,198,634	17,625,900	\$3,017,367	240,191,800	\$7,216,001
1951	139,058,900	\$3,214,723	18,805,900	\$3,114,348	157,864,800	\$6,329,071
1950	154,880,200	\$3,753,339	17,458,400	\$3,046,816	172,338,600	\$6,800,155

 Table II.1
 Commercial landings of finfish and shellfish (continued).

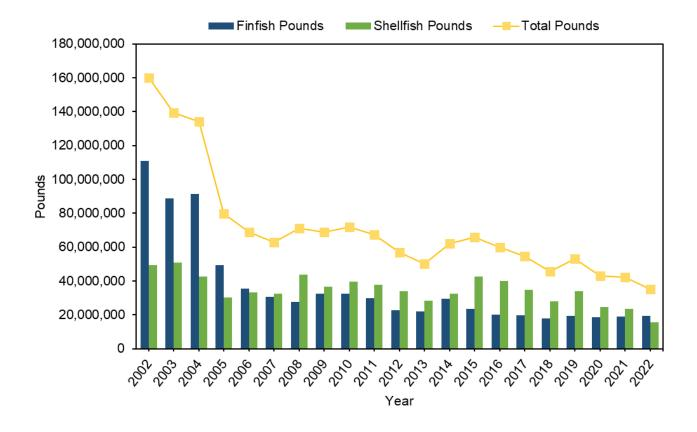


Figure II.1 Commercial landings of finfish and shellfish.

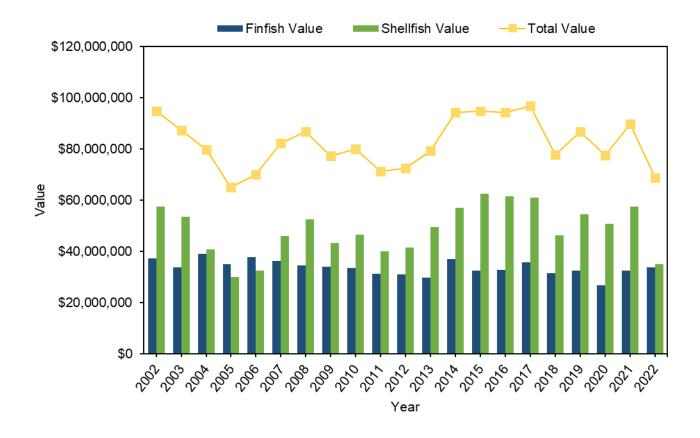


Figure II.2 Ex-vessel value of finfish and shellfish landings.

Year	Dealers	Participants	Trips	Vessels
2022	510	2,162	86,991	2,428
2021	512	2,286	93,170	2,621
2020	531	2,346	93,109	2,812
2019	532	2,535	100,643	2,857
2018	547	2,652	100,824	2,907
2017	532	2,945	126,751	3,231
2016	575	2,976	132,290	3,182
2015	610	3,137	138,303	3,427
2014	606	3,174	140,723	3,415
2013	612	3,152	142,026	3,432
2012	629	3,169	136,785	3,427
2011	642	3,244	136,064	3,425
2010	663	3,598	152,126	3,806
2009	683	3,756	157,070	3,981
2008	609	3,664	148,931	3,868
2007	606	3,742	159,297	3,908
2006	603	3,606	150,126	3,851
2005	640	3,895	155,365	4,196
2004	701	4,262	185,716	4,588
2003	716	4,355	197,315	4,854
2002	726	4,694	213,531	5,069
2001	706	5,081	246,912	5,759
2000	697	5,033	243,995	6,090
1999	760	4,835	249,220	6,681
1998	737	4,688	272,989	5,349
1997	708	5,160	282,842	5,765
1996	713	5,207	261,954	6,084
1995	717	5,494	286,107	6,420
1994	613	5,317	274,184	6,025

 Table II.2
 Annual number of dealers, participants, vessels, and trips for North Carolina.

	202	2	202	21	202	20
Species	Pounds	Value	Pounds	Value	Pounds	Value
Amberjack	183,009	\$233,713	229,788	\$288,028	150,952	\$153,252
Bass, Sea	172,027	\$590,441	253,867	\$827,269	272,422	\$745,088
Bass, Striped	24,026	\$52,966	27,930	\$72,627	123,933	\$337,124
Blue Crabs, Hard	9,087,184	\$13,473,854	12,052,143	\$20,553,886	13,109,518	\$19,093,957
Blue Crabs, Peeler	289,163	\$956,810	531,179	\$1,644,073	314,723	\$807,743
Blue Crabs, Soft	131,341	\$1,210,514	236,523	\$1,753,352	124,170	\$765,587
Blue Crabs, Soft and Peeler	0	\$0	0	\$0	0	\$0
Bluefish	872,041	\$513,425	1,051,019	\$643,944	1,112,966	\$668,583
Catfishes	2,477,012	\$835,121	1,985,590	\$557,913	1,227,613	\$296,501
Clams, Hard	83,801	\$1,148,220	81,275	\$905,422	71,052	\$901,974
Croaker, Atlantic	357,312	\$454,445	540,620	\$595,624	570,423	\$673,426
Dolphinfish	28,379	\$121,005	26,314	\$111,702	51,994	\$178,383
Drum, Red	175,029	\$531,001	200,825	\$576,463	165,666	\$434,984
Eel, American	4,202	\$6,303	5,505	\$15,139	3,291	\$9,773
Finfish, Other	1,637,389	\$2,840,509	1,757,310	\$2,863,778	1,053,536	\$1,645,310
Flounder, Southern	362,062	\$928,701	485,024	\$1,446,558	479,905	\$1,057,536
Flounder, Summer	2,190,368	\$4,973,013	2,081,420	\$5,775,613	1,779,865	\$3,753,777
Goosefish	13,225	\$9,558	24,772	\$15,114	37,439	\$24,430
Groupers	153,111	\$970,545	186,945	\$1,053,160	199,277	\$1,108,984
Herring, River	0	\$0	0	\$0	0	\$0
Herring, Thread	18,154	\$4,149	15,393	\$3,079	14,498	\$2,313
Kingfishes	838,753	\$1,472,567	808,049	\$1,245,082	640,759	\$1,445,430
Mackerel, King	409,941	\$1,414,168	430,868	\$1,270,228	611,476	\$1,469,914
Mackerel, Spanish	926,026	\$1,584,303	1,155,289	\$1,846,682	1,033,526	\$1,479,165
Menhaden, Atlantic	539,494	\$165,594	430,623	\$116,424	599,742	\$122,683
Mullet, Striped	2,720,092	\$2,118,988	2,140,620	\$1,336,140	1,299,500	\$651,112
Oysters	1,142,911	\$6,685,193	1,227,374	\$6,904,735	829,106	\$4,553,647
Perch, White	396,282	\$539,727	203,239	\$246,168	215,748	\$240,953
Perch, Yellow	10,642		7,207		6,237	\$240,953 \$9,487
	19,291	\$16,469 \$56,529	26,527	\$11,375 \$70,838	30,141	\$72,688
Porgies Scallen Rev	19,291	φ30,529 ***	20,527	\$70,838	30,141	¢7∠,000 ***
Scallop, Bay	18,567	\$11,756	54,255	\$0 \$24,287	38,772	\$20,825
Scup	603,155	\$1,712,579	695,795	\$24,207 \$1,757,806	568,763	\$20,825
Seatrout, Spotted			58,884			
Shad, American Shad, Gizzard	9,443 151,251	\$12,211 \$15,125	229,267	\$73,446 \$17,359	134,590 313,562	\$82,957 \$31,356
			95,372			\$31,350
Shad, Hickory	92,198	\$23,136		\$27,476 \$279,415	68,876	
Sharks	533,886	\$248,489	593,643		704,498	\$325,134
Sharks, Dogfishes	98,078	\$28,286	173,670	\$46,467	1,550,617	\$236,090
Shellfish, Other	187,396	\$1,424,352	204,278	\$919,827	294,593	\$2,176,036
Shrimp, Brown	2,853,412	\$4,349,570	2,054,935	\$3,485,781	1,863,556	\$3,341,642
Shrimp, Pink	18,275	\$32,087	4,565	\$10,249	29,733	\$60,818
Shrimp, Unclassified	5,677	\$78,438	7,852	\$89,534	29,844	\$148,537
Shrimp, White	1,903,493	\$5,624,404	7,085,147	\$21,106,430	7,819,441	\$18,855,745
Snapper, Hog	11,987	\$60,745	13,147	\$59,431	11,640	\$52,353
Snappers Snadofiab	246,279	\$1,134,631	224,168	\$927,374	277,175	\$1,039,710 \$7,010
Spadefish	21,494	\$20,794 \$24,505	27,489	\$21,731 \$785,721	15,007	\$7,919 \$905 297
Spot Swordfish	543,096	\$824,595	527,464	\$785,721	542,870	\$805,387
Swordfish	322,781	\$1,286,228	265,391	\$1,038,998	409,267	\$1,320,775
Tilefishes	106,413	\$417,490	119,269	\$464,279	115,363	\$418,133
Triggerfish	88,167	\$300,090	67,353	\$212,691	126,655	\$366,786
Tunas	1,905,131	\$7,180,889	1,599,258	\$5,570,357	1,835,479	\$4,092,785
Wahoo	7,924	\$34,748	7,343	\$27,599	12,079	\$40,809
Weakfish	62,196	\$86,210	59,534	\$83,089	87,645	\$114,634

 Table II.3
 Commercial landings of select species of finfish and shellfish.

	201	9	201	8	201	17
Species	Pounds	Value	Pounds	Value	Pounds	Value
Amberjack	104,411	\$109,992	141,824	\$162,910	127,924	\$162,984
Bass, Sea	385,404	\$1,157,244	497,056	\$1,518,224	632,730	\$1,863,116
Bass, Striped	137,555	\$373,152	136,047	\$439,145	99,009	\$288,888
Blue Crabs, Hard	22,377,971	\$22,221,353	16,412,935	\$17,298,279	18,059,855	\$17,767,075
Blue Crabs, Peeler	465,091	\$1,237,065	368,259	\$857,909	776,161	\$1,649,472
Blue Crabs, Soft	183,946	\$1,199,842	234,503	\$1,501,315	427,742	\$2,791,960
Blue Crabs, Soft and Peeler	0	\$0	0	\$0	0	\$0
Bluefish	1,108,205	\$559,833	910,262	\$675,209	1,544,053	\$999,646
Catfishes	1,239,152	\$267,301	1,137,401	\$290,388	1,165,136	\$399,413
Clams, Hard	118,194	\$1,117,239	199,955	\$1,628,664	273,280	\$2,174,491
Croaker, Atlantic	1,278,340	\$1,566,030	1,643,646	\$1,631,506	1,008,015	\$1,133,570
Dolphinfish	208,385	\$675,935	144,660	\$494,055	198,038	\$719,454
Drum, Red	56,419	\$163,458	144,640	\$386,724	187,039	\$498,260
Eel, American	9,139	\$37,972	18,058	\$29,344	24,753	\$14,413
Finfish, Other	987,309	\$1,300,404	839,749	\$1,087,553	883,453	\$909,453
Flounder, Southern	800,080	\$3,078,601	903,842	\$3,823,767	1,396,384	\$5,663,116
Flounder, Summer	2,025,401	\$7,292,375	1,654,569	\$6,893,316	1,572,707	\$6,354,888
Goosefish	44,149	\$35,487	45,166	\$35,652	66,277	\$60,086
Groupers	302,842	\$1,475,200	239,181	\$1,112,068	223,593	\$1,013,987
Herring, River	0	\$0	0	\$0	0	\$0
Herring, Thread	25,584	\$6,174	27,252	\$6,132	15,612	\$3,331
Kingfishes	702,328	\$995,249	407,173	\$504,795	942,946	\$1,096,614
Mackerel, King	698,252	\$1,570,680	506,933	\$1,146,962	629,703	\$1,266,997
Mackerel, Spanish	722,398	\$998,881	796,890	\$1,237,371	816,089	\$1,384,682
Menhaden, Atlantic	551,849	\$135,682	713,978	\$176,162	752,799	\$157,288
Mullet, Striped	1,362,217	\$929,285	1,314,385	\$955,365	1,366,351	\$1,037,533
Oysters	832,708	\$4,889,462	625,278	\$3,834,874	852,848	\$5,634,893
Perch, White	100,991	\$90,500	131,920	\$108,241	171,756	\$125,448
Perch, Yellow	6,339	\$7,757	12,725	\$14,568	16,131	\$21,621
Porgies	45,232	\$88,709	54,985	\$112,247	50,806	\$96,664
Scallop, Bay	***	***	0	\$0	0	\$0
Scup	216,776	\$112,878	78,944	\$58,243	199,711	\$112,830
Seatrout, Spotted	378,500	\$893,047	128,980	\$346,688	299,952	\$779,954
Shad, American	40,975	\$70,463	52,113	\$79,812	90,868	\$109,340
Shad, Gizzard	308,315	\$30,832	262,405	\$14,046	166,695	\$8,335
Shad, Hickory	111,719	\$32,502	75,481	\$26,399	73,627	\$20,190
Sharks	881,401	\$352,391	817,498	\$355,357	862,171	\$424,465
Sharks, Dogfishes	1,226,883	\$194,067	1,378,007	\$257,283	547,525	\$112,313
Shellfish, Other	288,326	\$1,715,791	230,449	\$1,083,749	359,043	\$1,348,912
Shrimp, Brown	1,496,597	\$2,970,105	6,125,841	\$11,199,482	4,529,615	\$8,544,145
Shrimp, Pink	2,078	\$3,746	69,351	\$202,731	209,773	\$326,636
Shrimp, Unclassified	14,489	\$89,761	13,312	\$74,312	36,267	\$139,167
Shrimp, White	8,106,871	\$19,049,181	3,521,248	\$8,571,111	9,133,285	\$20,628,755
Snapper, Hog	14,486	\$66,895	13,755	\$60,617	15,776	\$70,760
Snappers	422,970	\$1,566,839	323,276	\$1,172,463	286,861	\$1,020,240
Spadefish	12,262	\$6,974	9,838	\$5,640	18,834	\$13,414
Spot	392,206	\$565,357	167,696	\$239,186	415,465	\$523,833
Swordfish	413,055	\$1,008,928	425,501	\$931,382	458,361	\$1,138,260
Tilefishes	90,118	\$334,802	68,509	\$931,382 \$250,497	88,754	\$335,987
Triggerfish	165,126	\$334,802 \$467,137	174,047	\$250,497 \$479,815	152,958	\$335,987
Tunas	1,490,136	\$3,440,754	1,508,735	\$4,334,561	2,083,401	\$5,092,398
Wahoo Waakfiah	31,494	\$108,198	22,619	\$81,777 \$55,755	28,963	\$110,577
Weakfish *** Indicates confidential data: col	115,665	\$181,369	35,142	\$55,755	85,462	\$129,160

Table II.3	Commercial landings of select species of finfish and shellfish (continued).
------------	---

	201	6	20 ⁻	15	20	14
Species	Pounds	Value	Pounds	Value	Pounds	Value
Amberjack	138,712	\$150,501	146,544	\$162,064	192,994	\$198,868
Bass, Sea	424,051	\$1,346,245	467,953	\$1,366,822	529,075	\$1,413,708
Bass, Striped	146,189	\$432,127	141,824	\$450,208	96,233	\$283,241
Blue Crabs, Hard	24,732,243	\$20,738,636	31,019,406	\$29,607,419	25,242,795	\$29,954,723
Blue Crabs, Peeler	445,932	\$1,315,141	704,354	\$2,099,220	621,040	\$1,935,462
Blue Crabs, Soft	284,768	\$2,062,996	375,874	\$2,221,331	367,277	\$2,137,335
Blue Crabs, Soft and Peeler	0	\$0	0	\$0	0	\$0
Bluefish	1,148,643	\$600,172	804,847	\$445,591	2,019,279	\$889,710
Catfishes	992,439	\$238,725	918,085	\$262,863	521,540	\$158,480
Clams, Hard	331,215	\$2,578,120	415,027	\$5,038,973	430,816	\$2,866,096
Croaker, Atlantic	2,092,287	\$2,216,211	1,819,020	\$1,646,361	2,629,908	\$1,865,595
Dolphinfish	356,061	\$1,271,296	320,961	\$973,324	422,496	\$1,237,458
Drum, Red	77,101	\$203,003	80,388	\$196,131	90,650	\$208,295
Eel, American	39,911	\$88,195	57,791	\$142,826	60,755	\$164,797
Finfish, Other	784,901	\$916,191	1,084,689	\$1,114,634	934,282	\$974,336
Flounder, Southern	899,932	\$3,618,196	1,202,952	\$3,823,788	1,673,511	\$4,839,672
Flounder, Summer	2,071,100	\$8,238,721	2,878,743	\$9,092,495	2,911,750	\$8,225,282
Goosefish	50,883	\$47,173	112,863	\$106,081	76,392	\$85,364
Groupers	258,173	\$1,111,328	261,159	\$1,122,236	300,002	\$1,266,274
Herring, River	0	\$0	0	\$0	1,139	\$1,519
Herring, Thread	10,330	\$3,099	***	***	34,909	\$7,908
Kingfishes	834,771	\$1,007,692	784,753	\$858,531	955,087	\$1,007,513
Mackerel, King	420,869	\$870,011	391,751	\$801,671	549,981	\$1,203,503
Mackerel, Spanish	601,623	\$1,068,256	561,714	\$1,034,838	673,974	\$1,230,410
Menhaden, Atlantic	398,044	\$73,766	898,322	\$152,435	917,905	\$145,659
Mullet, Striped	965,337	\$669,843	1,247,129	\$804,735	1,828,351	\$1,112,465
Oysters	668,423	\$4,091,155	648,444	\$3,936,572	727,775	\$4,544,236
Perch, White	242,106	\$166,889	161,596	\$124,499	172,486	\$148,698
Perch, Yellow	29,405	\$41,609	41,655	\$54,013	67,454	\$82,336
Porgies	44,072	\$82,274	51,488	\$91,282	78,265	\$142,546
Scallop, Bay	0	\$0	01,100	\$0	0	\$0
Scup	111,908	\$72,871	229,696	\$130,029	160,508	\$110,203
Seatrout, Spotted	254,590	\$662,608	128,768	\$318,321	242,245	\$579,343
Shad, American	62,245	\$88,729	95,926	\$91,619	191,302	\$159,657
Shad, Gizzard	174,222	\$30,489	97,978	\$4,899	114,999	\$5,750
Shad, Hickory	96,121	\$29,309	149,336	\$43,119	110,280	\$27,575
Sharks	951,814	\$403,736	795,831	\$338,283	1,005,858	\$473,375
Sharks, Dogfishes	2,449,895	\$308,312	4,515,642	\$630,293	6,149,189	\$780,378
Shellfish, Other	398,311	\$2,368,762	388,680	\$2,574,061	438,607	\$1,493,871
Shrimp, Brown	4,818,961	\$8,385,036	6,314,179	\$10,528,437	3,354,809	\$10,326,997
Shrimp, Pink	45,071	\$80,240	29,140	\$58,767	111,882	\$282,864
Shrimp, Unclassified	6,416	\$52,214	9,488	\$79,038	5,390	\$52,530
Shrimp, White	8,330,195	\$19,744,034	2,772,320	\$6,228,725	1,218,852	\$3,483,015
Snapper, Hog	9,195	\$39,452	8,238	\$33,500	9,767	\$37,920
Snappers	280,043	\$958,190	232,030	\$803,988	251,087	\$864,618
Spadefish	15,231	\$9,189	15,997	\$003,900 \$8,177	231,007	\$10,652
Spot	241,044	\$301,677	377,028	\$321,914	766,224	\$619,643
Swordfish	445,415	\$1,202,276	593,258	\$1,277,355	694,911	\$2,109,549
Tilefishes	445,415	\$395,813	45,354	\$1,277,355 \$135,228	91,074	\$238,808
Triggerfish	135,545	\$356,211	131,536	\$331,805	116,782	\$262,199
Tunas	1,463,194	\$3,220,820	1,341,188	\$2,916,113 \$65,475	1,662,737	\$3,647,436
Wahoo Waakfiah	25,393	\$93,872	18,380	\$65,475	22,783	\$71,829
Weakfish	79,667	\$120,585	80,272 Einfish Other" a	\$115,898	105,247	\$140,574

Table II.3 Commercial landings of select species of finfish and shellfish (continued).
--

				12		
Spacios	201 Pounds	Value	201 Pounds	I2 Value	20 [,] Pounds	11 Value
Species				\$104,213		
Amberjack	90,122 329,691	\$89,876 \$868,811	124,325 256,007	\$687,905	72,797 272,280	\$62,822 \$627,825
Bass, Sea Bass, Striped	96,935	\$303,486	144,555	\$368,516	410,685	\$1,164,426
Blue Crabs, Hard	21,438,077	\$26,465,523	25,991,387	\$20,198,891	28,964,633	\$18,016,736
Blue Crabs, Peeler	447,120	\$1,449,542	468,855	\$1,112,025	624,362	\$1,186,286
Blue Crabs, Soft	317,426	\$2,091,382	325,426	\$1,496,021	446,397	\$2,079,242
Blue Crabs, Soft and Peeler	0	\$2,091,382 \$0	0	\$1,490,021 \$0	440,397	\$2,079,242 \$0
Bluefish	1,159,580	\$564,377	758,858	\$349,288	1,897,471	\$848,355
Catfishes	548,913	\$92,497	489,492	\$116,379	444,445	\$85,039
Clams, Hard	347,073	\$92,497	396,429	\$2,091,067	295,466	\$1,896,627
Croaker, Atlantic	1,927,938	\$2,295,500	3,106,616	\$2,135,458	5,054,186	\$3,164,034
	178,035	\$529,916	249,020	\$756,346	94,210	\$244,752
Dolphinfish Drum, Red	371,949	\$715,685	66,519	\$138,833	94,210	\$244,752
Eel, American	33,980	\$88,649	64,110	\$160,275	61,960	\$123,920
	1,097,782					
Finfish, Other		\$1,065,448 \$5,672,622	911,366 1,646,137	\$799,748	718,622	\$561,345
Flounder, Southern	2,186,579	\$5,673,632	1,040,137	\$4,451,482	1,247,450	\$2,753,128
Flounder, Summer	541,700	\$1,386,710		\$2,969,370	2,854,122	\$6,136,614
Goosefish	10,566	\$9,053	21,649	\$25,286	38,892	\$48,702
Groupers	311,203 743	\$1,247,807	382,085	\$1,421,867	408,507	\$1,462,989
Herring, River		\$743	678	\$678	1,611	\$1,611
Herring, Thread	33,913	\$7,701			18,303	\$3,735
Kingfishes	605,953	\$671,540	596,249	\$645,607	486,853	\$520,413
Mackerel, King	345,177	\$877,497	297,423	\$831,297	408,162	\$1,062,081
Mackerel, Spanish	620,752	\$1,015,965	916,439	\$1,374,648	871,217	\$1,188,154
Menhaden, Atlantic	454,206	\$73,494	538,792	\$82,976	3,530,003	\$336,531
Mullet, Striped	1,549,157	\$1,402,914	1,859,587	\$1,041,659	1,627,894	\$1,015,852
Oysters	586,625	\$3,353,126	440,063	\$2,572,073	800,543	\$4,486,741
Perch, White	275,652	\$255,633	189,448	\$150,940	245,636	\$223,248
Perch, Yellow	31,481	\$40,546	20,511	\$23,446	27,838	\$38,554
Porgies	70,942	\$115,758	81,532	\$129,798	89,612	\$133,027
Scallop, Bay	1,337	\$9,506	0	\$0	0	\$0
Scup	28,691	\$13,323	3,954	\$2,768	308,907	\$126,875
Seatrout, Spotted	367,648	\$818,159	265,016	\$522,130	75,239	\$144,596
Shad, American	257,348	\$306,885	235,795	\$257,681	203,755	\$182,619
Shad, Gizzard	112,295	\$4,492	123,813	\$4,333	101,025	\$5,051
Shad, Hickory	71,772	\$29,324	65,689	\$22,402	85,226	\$23,632
Sharks	553,665	\$282,318	701,876	\$376,147	584,238	\$327,802
Sharks, Dogfishes	3,794,011	\$646,430	3,709,215	\$1,020,811	3,799,175	\$784,925
Shellfish, Other	197,993	\$674,962	192,961	\$751,091	1,491,159	\$1,354,123
Shrimp, Brown	2,298,917	\$6,026,570	3,599,108	\$7,721,355	4,337,643	\$8,683,030
Shrimp, Pink	231,302	\$484,438	774,968	\$1,619,500	2,295	\$3,490
Shrimp, Unclassified	13,467	\$99,514	16,366	\$78,690	104,222	\$312,257
Shrimp, White	2,341,235	\$6,415,173	1,751,039	\$3,913,604	696,200	\$1,887,019
Snapper, Hog	7,847	\$30,640	8,256	\$28,738	10,793	\$37,688
Snappers	276,533	\$917,987	279,368	\$899,624	326,371	\$1,004,700
Spadefish	20,369	\$9,246	24,238	\$9,043	21,535	\$6,839
Spot	768,943	\$690,350	489,678	\$465,752	936,970	\$728,475
Swordfish	1,058,089	\$2,935,940	903,178	\$3,009,107	803,725	\$2,617,201
Tilefishes	217,079	\$522,652	361,094	\$753,966	133,824	\$314,600
Triggerfish	160,861	\$342,228	143,114	\$278,968	220,204	\$411,373
Tupoo						**
Tunas	1,295,062	\$3,226,483	1,493,530	\$4,413,829	1,071,504	\$2,464,617
Wahoo	1,295,062 23,380 120,191	\$3,226,483 \$75,577	1,493,530 23,521 91,384	\$4,413,829 \$73,998	1,071,504 15,870	\$2,464,617 \$44,685

Table II.3 Commercial landings of select species of finfish and shellfish (continued).
--

	201	0	200	09	20	08
Species	Pounds	Value	Pounds	Value	Pounds	Value
Amberjack	128,466	\$95,442	153,099	\$104,982	160,769	\$110,236
Bass, Sea	401,489	\$947,900	615,164	\$1,401,479	484,889	\$1,155,767
Bass, Striped	500,152	\$1,221,524	310,604	\$747,308	373,445	\$822,556
Blue Crabs, Hard	29,794,329	\$23,801,594	29,140,473	\$25,039,379	32,338,889	\$25,429,231
Blue Crabs, Peeler	568,210	\$1,197,855	367,881	\$1,106,883	351,986	\$882,319
Blue Crabs, Soft	320,472	\$1,544,342	198,878	\$1,282,733	225,816	\$1,243,836
Blue Crabs, Soft and Peeler	0	\$0	0	\$0	0	\$0
Bluefish	3,216,030	\$1,129,691	2,360,081	\$782,598	1,930,391	\$707,749
Catfishes	354,892	\$64,316	412,122	\$77,709	361,456	\$91,752
Clams, Hard	354,961	\$2,581,033	350,669	\$2,036,793	382,049	\$2,355,279
Croaker, Atlantic	7,312,159	\$3,409,671	6,135,452	\$3,003,868	5,791,769	\$3,141,878
Dolphinfish	239,551	\$492,270	611,962	\$1,030,145	289,548	\$573,364
Drum, Red	231,828	\$421,781	200,296	\$325,625	229,809	\$352,426
Eel, American	122,104	\$351,048	65,481	\$154,536	23,833	\$53,624
Finfish, Other	797,142	\$618,688	860,612	\$683,139	971,022	\$627,548
Flounder, Southern	1,689,557	\$3,695,889	2,396,240	\$4,609,932	2,602,274	\$5,650,054
Flounder, Summer	3,310,992	\$7,212,191	2,859,039	\$5,513,799	2,406,719	\$5,236,241
Goosefish	47,305	\$60,322	99,549	\$112,354	109,102	\$127,688
Groupers	561,926	\$1,730,542	637,447	\$1,878,701	785,555	\$2,274,335
Herring, River	1,765	\$1,765	643	\$836	1,292	\$775
Herring, Thread	0	\$0	0	\$0	0	\$0
Kingfishes	886,841	\$958,377	721,926	\$789,002	921,120	\$815,149
Mackerel, King	328,806	\$643,861	777,585	\$1,500,112	1,036,852	\$1,631,665
Mackerel, Spanish	911,866	\$1,026,562	961,811	\$929,748	415,405	\$545,300
Menhaden, Atlantic	1,299,150	\$111,554	2,124,734	\$229,648	645,231	\$70,339
Mullet, Striped	2,082,832	\$1,002,468	1,685,615	\$715,265	1,675,859	\$672,108
Oysters	1,040,407	\$5,045,127	573,630	\$2,655,463	466,176	\$2,039,175
Perch, White	200,501	\$162,388	376,820	\$303,971	398,307	\$318,802
Perch, Yellow	57,027	\$68,576	66,949	\$68,153	43,507	\$49,763
Porgies	80,105	\$105,846	91,922	\$112,138	105,873	\$134,119
Scallop, Bay	***	***	29,003	\$124,256	0	\$0
Scup	102,853	\$51,424	244,337	\$100,956	205,868	\$164,204
Seatrout, Spotted	202,647	\$354,077	320,247	\$528,985	304,430	\$466,588
Shad, American	232,326	\$189,690	167,114	\$203,681	118,855	\$168,652
Shad, Gizzard	87,340	\$43,670	73,232	\$2,197	58,933	\$1,768
Shad, Hickory	108,352	\$20,983	86,973	\$23,040	66,883	\$11,689
Sharks	629,421	\$325,080	447,405	\$238,806	468,869	\$210,848
Sharks, Dogfishes	3,323,280	\$760,260	2,637,512	\$593,955	985,001	\$291,577
Shellfish, Other	1,470,327	\$1,634,360	564,834	\$2,439,165	399,827	\$1,212,265
Shrimp, Brown	4,233,181	\$7,291,146	3,804,694	\$5,742,975	5,502,793	\$10,742,274
Shrimp, Pink	52,657	\$107,759	250,213	\$365,475	830,488	\$1,326,887
Shrimp, Unclassified	10,815	\$39,979	5,240	\$29,084	4,694	\$38,491
Shrimp, White	1,658,681	\$3,252,515	1,347,561	\$2,390,181	3,076,444	\$7,120,069
Snapper, Hog	13,046	\$37,897	10,839	\$28,476	13,035	\$34,731
Snappers	320,260	\$955,643	374,081	\$1,072,841	602,838	\$1,784,321
Spadefish	18,827	\$6,116	20,636	\$6,520	11,694	\$3,293
Spot	572,315	\$384,386	1,006,500	\$601,844	736,484	\$454,115
Swordfish	629,933	\$1,897,151	502,884	\$1,319,917	444,559	\$1,133,936
Tilefishes	430,394	\$817,388	469,293	\$735,189	404,295	\$659,213
Triggerfish	225,682	\$349,179	215,757	\$303,577	198,724	\$283,028
Tunas	719,702	\$1,509,787	1,048,741	\$2,946,307	1,062,410	\$3,419,059
Wahoo	12,626	\$30,329	16,397	\$39,022	11,643	\$27,068
Weakfish	106,328	\$105,293	163,148	\$163,213	162,516	\$142,545
*** Indicates confidential data: conf						

Table II.3	Commercial landings of select species of finfish and shellfish (continued).
------------	---

	200	7	200	16	200	15
Species _	Pounds	Value	Pounds	Value	Pounds	Value
Amberjack	133,519	\$93,910	101,722	\$65,811	122,361	\$72,800
Bass, Sea	474,296	\$1,195,322	778,228	\$1,715,621	690,424	\$1,332,624
Bass, Striped	576,157	\$1,238,523	281,736	\$680,902	864,289	\$1,673,068
Blue Crabs, Hard	20,562,159	\$18,109,497	24,408,932	\$14,146,592	23,571,451	\$15,374,714
Blue Crabs, Peeler	498,904	\$1,186,031	549,916	\$1,172,353	1,166,270	\$1,902,625
Blue Crabs, Soft	363,896	\$2,136,426	384,311	\$1,768,450	692,398	\$2,996,574
Blue Crabs, Soft and Peeler	000,000	\$0	0	\$0	0	\$0
Bluefish	2,329,718	\$700,707	2,791,187	\$815,645	2,837,661	\$790,316
Catfishes	475,217	\$129,282	429,948	\$121,288	401,516	\$91,165
Clams, Hard	425,333	\$2,600,658	422,293	\$2,631,373	412,995	\$2,777,957
Croaker, Atlantic	7,271,163	\$2,714,047	10,396,554	\$3,562,502	11,903,292	\$3,408,527
Dolphinfish	369,472	\$726,111	159,452	\$307,239	139,761	\$258,625
Drum, Red	243,658	\$354,400	169,206	\$232,818	128,770	\$173,040
Eel, American	37,937	\$73,977	33,581	\$70,893	49,278	\$106,769
Finfish, Other	927,658	\$600,270	893,119	\$491,740	718,580	\$353,187
Flounder, Southern	2,083,043	\$4,970,881	2,287,823	\$4,850,300	1,870,754	\$3,462,308
Flounder, Summer	2,670,110	\$6,363,870	3,981,413	\$8,449,646	4,064,464	\$7,500,273
Goosefish	153,346	\$188,124	164,953	\$176,908	90,099	\$86,084
Groupers	827,766	\$2,394,336	708,863	\$1,905,570	579,271	\$1,474,124
Herring, River	1,103	\$856	109,847	\$84,276	250,021	\$128,834
Herring, Thread	0	\$0	***	***	7,489	\$3,195
Kingfishes	817,588	\$795,412	559,440	\$550,566	296,263	\$271,731
Mackerel, King	1,059,107	\$1,967,079	1,185,534	\$2,120,138	1,246,088	\$2,053,692
Mackerel, Spanish	487,879	\$731,076	470,662	\$617,689	446,001	\$586,845
Menhaden, Atlantic	1,134,208	\$139,183	962,651	\$147,779	13,387,423	\$1,223,195
Mullet, Striped	1,668,804	\$721,171	1,728,607	\$977,756	1,620,394	\$801,181
Oysters	441,415	\$2,244,626	447,889	\$2,234,558	378,014	\$1,682,646
Perch, White	174,494	\$130,426	156,426	\$124,299	178,146	\$108,855
Perch, Yellow	45,698	\$58,012	34,599	\$34,815	23,254	\$28,488
Porgies	86,449	\$104,244	53,071	\$61,715	38,423	\$41,619
Scallop, Bay	0	\$0	0	\$0	0	\$0
Scup	66,979	\$42,756	140,062	\$96,932	352,422	\$156,920
Seatrout, Spotted	374,722	\$524,465	312,624	\$410,701	129,855	\$173,867
Shad, American	298,597	\$279,163	184,710	\$200,769	189,462	\$203,334
Shad, Gizzard	84,998	\$2,550	66,808	\$2,672	82,963	\$4,148
Shad, Hickory	37,189	\$8,046	55,012	\$10,677	173,927	\$39,695
Sharks	348,717	\$170,201	835,415	\$373,881	1,175,544	\$610,086
Sharks, Dogfishes	788,449	\$221,379	621,821	\$180,262	666,443	\$187,148
Shellfish, Other	630,583	\$1,908,391	1,150,167	\$1,320,628	1,616,784	\$848,900
Shrimp, Brown	3,110,266	\$4,896,325	1,944,380	\$3,331,938	1,523,028	\$2,559,206
Shrimp, Pink	84,168	\$148,452	65,232	\$135,004	43,489	\$99,351
Shrimp, Unclassified	2,913	\$16,904	44,508	\$104,515	10,830	\$28,346
Shrimp, White	6,339,883	\$12,843,654	3,682,529	\$5,569,978	780,169	\$1,722,220
Snapper, Hog	7,112	\$17,072	7,296	\$16,717	7,877	\$18,127
Snappers	550,617	\$1,601,228	345,071	\$953,292	432,829	\$1,116,056
Spadefish	19,567	\$6,939	19,623	\$6,851	35,445	\$9,059
Spot	879,091	\$612,679	1,364,743	\$998,047	1,714,597	\$905,072
Swordfish	645,396	\$1,769,054	615,877	\$1,500,495	609,200	\$1,508,598
Tilefishes	58,218	\$87,888	138,090	\$186,677	44,014	\$52,576
Triggerfish	155,261	\$186,141	126,354	\$146,634	145,636	\$162,529
Tunas	1,852,257	\$4,066,942	1,991,550	\$4,070,818	1,282,284	\$3,328,019
Wahoo	24,306	\$55,644	16,426	\$37,879	14,980	\$32,814
	175,593	\$149,206				

Table II.3 Commercial landings of select species of finfish and shellfish (continued).
--

	200)4	200)3	20	02
Species	Pounds	Value	Pounds	Value	Pounds	Value
Amberjack	106,507	\$63,415	135,991	\$84,218	120,644	\$69,982
Bass, Sea	881,360	\$1,486,300	850,550	\$1,416,659	592,249	\$878,236
Bass, Striped	911,399	\$1,160,540	565,919	\$717,981	701,459	\$855,457
Blue Crabs, Hard	32,592,768	\$20,248,333	41,644,612	\$32,904,677	36,461,890	\$29,349,251
Blue Crabs, Peeler	982,874	\$1,678,928	693,294	\$1,815,304	718,897	\$1,465,913
Blue Crabs, Soft	554,966	\$2,538,582	431,891	\$2,388,111	555,532	\$2,333,268
Blue Crabs, Soft and Peeler	0	\$0	0	\$0	0	\$0
Bluefish	3,762,944	\$849,302	3,470,100	\$767,566	2,323,964	\$776,570
Catfishes	414,694	\$100,507	385,888	\$99,695	367,665	\$95,257
Clams, Hard	542,935	\$3,357,124	533,027	\$3,339,172	619,721	\$3,505,642
Croaker, Atlantic	11,993,003	\$3,527,983	14,429,197	\$2,923,946	10,189,153	\$3,233,402
Dolphinfish	255,805	\$452,590	186,262	\$329,370	168,429	\$243,510
Drum, Red	54,086	\$69,753	90,525	\$105,671	81,370	\$89,199
Eel, American	128,875	\$270,986	172,065	\$267,300	59,940	\$83,517
Finfish, Other	856,324	\$409,709	769,384	\$379,342	1,259,705	\$536,102
Flounder, Southern	2,454,585	\$3,880,418	2,198,501	\$3,661,593	3,436,751	\$5,165,014
Flounder, Summer	4,844,118	\$7,619,927	3,572,450	\$6,009,299	4,129,121	\$6,106,079
Goosefish	386,821	\$372,198	335,338	\$314,344	278,608	\$232,940
Groupers	584,916	\$1,391,451	651,949	\$1,535,714	699,579	\$1,584,584
Herring, River	188,541	\$80,694	199,716	\$88,862	174,830	\$65,712
Herring, Thread	0	\$0	4	\$0	2,889,740	\$231,179
Kingfishes	567,659	\$492,452	652,636	\$644,920	619,748	\$603,865
Mackerel, King	955,002	\$1,572,583	764,831	\$1,214,205	778,427	\$1,177,216
Mackerel, Spanish	456,242	\$526,015	456,784	\$418,064	698,448	\$617,860
Menhaden, Atlantic	50,577,983	\$4,532,534	48,936,502	\$3,943,814	69,190,596	\$5,045,407
Mullet, Striped	1,598,617	\$721,855	1,629,314	\$779,570	2,596,304	\$1,251,676
Oysters	367,961	\$1,551,870	261,043	\$1,017,887	243,775	\$991,004
Perch, White	218,067	\$122,661	498,133	\$292,690	280,860	\$161,260
Perch, Yellow	39,785	\$37,976	98,783	\$98,534	78,828	\$76,482
Porgies	37,268	\$42,253	40,626	\$45,088	64,219	\$62,411
Scallop, Bay	***	***	14,194	\$48,628	19,219	\$68,365
Scup	523,554	\$332,019	143,004	\$75,453	***	***
Seatrout, Spotted	130,961	\$172,033	181,462	\$243,394	175,555	\$213,668
Shad, American	270,245	\$180,304	395,251	\$251,532	274,657	\$174,142
Shad, Gizzard	96,060	\$2,409	152,010	\$16,542	227,459	\$9,298
Shad, Hickory	187,463	\$32,329	68,938	\$18,543	51,158	\$8,286
Sharks	1,079,817	\$583,701	1,274,163	\$665,837	1,707,186	\$869,823
Sharks, Dogfishes	1,146,273	\$185,935	373,078	\$110,487	341,722	\$101,358
Shellfish, Other	2,803,273	\$1,963,320	1,005,985	\$917,639	648,484	\$1,402,518
Shrimp, Brown	2,749,009	\$5,301,307	4,828,513	\$8,210,280	6,029,219	\$10,905,493
Shrimp, Pink	143,954	\$308,718	219,010	\$459,906	879,894	\$1,503,822
Shrimp, Unclassified	64,393	\$157,620	19,720	\$57,021	545,562	\$1,061,263
Shrimp, White	1,923,460	\$3,695,206	1,100,128	\$2,211,871	2,514,342	\$4,894,187
Snapper, Hog	8,902	\$18,811	9,135	\$19,263	10,637	\$20,309
Snappers	339,453	\$873,299	269,230	\$687,027	490,591	\$1,186,998
Spadefish	44,521	\$10,284	28,519	\$3,775	38,400	\$7,757
Spot	2,317,169	\$1,068,031	2,043,387	\$910,301	2,184,032	\$931,528
Swordfish	604,095	\$1,508,281	630,874	\$1,799,063	480,948	\$935,892
Tilefishes	78,126	\$134,695	87,102	\$96,556	220,331	\$221,262
Triggerfish	136,211	\$134,095	117,396	\$123,681	90,934	\$84,599
Tunas	1,436,789	\$3,331,817	941,051	\$2,007,154	1,015,421	\$2,169,542
Wahoo	22,006		941,051	\$2,007,154 \$42,380		
Weakfish	685,463	\$50,026 \$488,894	848,822	\$42,380	19,952 1,828,150	\$38,298 \$1,051,137
*** Indicates confidential data: con						

Table II.3	Commercial landings of select species of finfish and shellfish (continued).
------------	---

	000	4	0.04	00	40	00
Species	200 Pounds	Value	200 Pounds	Value	19 Pounds	yy Value
Amberjack	121,966	\$64,071	127,116	\$82,065	129,245	\$78,239
Bass, Sea	644,840	\$1,063,189	567,384	\$973,040	613,547	\$1,078,873
Bass, Striped	626,052	\$773,102	407,440	\$471,837	588,311	\$724,844
Blue Crabs, Hard	29,938,481	\$25,078,253	38,889,273	\$32,154,369	56,093,278	\$33,525,753
Blue Crabs, Peeler	1,319,171	\$3,081,276	998,971	\$1,946,369	942,150	\$2,111,690
Blue Crabs, Soft	921,693	\$4,070,990	750,140	\$3,336,990	510,415	\$2,174,350
Blue Crabs, Soft and Peeler	0	\$0 \$0	0-110	\$0,000,000	010,410	\$0
Bluefish	4,066,000	\$1,091,020	3,368,610	\$1,104,129	2,761,084	\$877,734
Catfishes	564,183	\$153,609	879,447	\$268,895	731,283	\$206,169
Clams, Hard	763,573	\$5,007,241	675,814	\$4,680,245	576,836	\$3,773,580
Croaker, Atlantic	12,017,424	\$3,080,205	10,122,627	\$2,986,816	10,185,507	\$3,119,798
Dolphinfish	160,546	\$220,795	197,259	\$306,688	209,488	\$343,808
Drum, Red	149,616	\$170,548	270,953	\$294,871	372,942	\$398,282
Eel, American	107,070	\$122,416	127,099	\$176,576	99,939	\$134,085
Finfish, Other	1,011,094	\$538,498	1,291,414	\$588,722	1,595,921	\$453,823
Flounder, Southern	3,522,136	\$5,690,481	3,205,789	\$5,660,761	2,933,276	\$5,154,124
Flounder, Summer	2,784,741	\$4,451,356	3,386,581	\$5,991,408	2,869,110	\$5,011,563
Goosefish	208,413	\$232,017	745,164	\$966,739	599,538	\$654,846
Groupers	558,626	\$1,255,386	636,942	\$1,420,414	758,068	\$1,629,812
Herring, River	306,761	\$118,546	332,336	\$126,685	443,494	\$180,874
Herring, Thread	0	\$110,540 \$0	707,541	\$120,003	443,494	\$100,074
Kingfishes	489,743	\$501,999	551,940	\$520,965	607,465	\$621,078
Mackerel, King	839,107	\$1,353,511	1,045,554	\$1,655,894	1,082,693	\$021,078
Mackerel, Spanish	653,673	\$524,263	659,426	\$499,446	459,100	\$265,834
Menhaden, Atlantic	56,012,396	\$4,551,445	56,280,112	\$3,495,744	439,100	\$2,680,633
Mullet, Striped	2,317,655	\$1,181,912	2,829,086	\$1,602,702	1,460,850	\$838,924
Oysters	258,086	\$1,068,352	203,427	\$804,212	216,831	\$922,797
Perch, White	244,817	\$159,075	202,192	\$139,704 \$08,207	353,246	\$263,296
Perch, Yellow	90,527	\$87,596	94,085	\$98,297	113,545	\$102,646
Porgies	56,415	\$62,303	23,727	\$24,753	77,137	\$92,189
Scallop, Bay	2,517	\$10,423	21,029	\$78,554	29,651 ***	\$102,998 ***
Scup	0	\$0	0	\$0		
Seatrout, Spotted	105,714	\$134,848	376,574	\$467,122	546,675	\$670,460
Shad, American	151,075	\$94,373	297,990	\$213,010	131,617	\$108,145
Shad, Gizzard	245,261	\$12,263	287,453	\$20,122	205,656	\$13,097
Shad, Hickory	172,236	\$52,166	92,564	\$14,502	112,140	\$20,769
Sharks	1,139,068	\$520,162	1,460,709	\$548,830	1,666,655	\$704,666
Sharks, Dogfishes	510,756	\$125,925	3,885,221	\$678,308	4,224,232	\$619,912
Shellfish, Other	661,037	\$1,828,824	286,239	\$314,996	274,933	\$199,972
Shrimp, Brown	3,923,540	\$8,830,577	6,489,495	\$16,000,250	1,672,959	\$4,323,442
Shrimp, Pink	211,858	\$449,929	161,422	\$383,245	10,060	\$11,294
Shrimp, Unclassified	255,580	\$653,514	469,137	\$956,056	3,661,887	\$7,947,452
Shrimp, White	863,153	\$1,976,927	3,214,862	\$8,066,365	3,659,302	\$9,812,191
Snapper, Hog	8,203	\$15,666	7,727	\$14,852	12,405	\$21,712
Snappers	523,742	\$1,219,289	510,897	\$1,281,042	441,783	\$1,067,328
Spadefish	41,994	\$11,579	46,235	\$12,888	34,320	\$9,536
Spot	3,093,872	\$1,278,327	2,829,818	\$1,172,231	2,262,175	\$1,001,980
Swordfish	596,178	\$1,313,372	414,801	\$937,555	611,029	\$1,044,237
Tilefishes	106,674	\$99,198	85,467	\$98,130	76,697	\$67,734
Triggerfish	87,628	\$82,532	88,277	\$84,106	150,387	\$110,496
Tunas	1,729,572	\$2,599,881	1,727,787	\$3,414,429	1,126,551	\$1,257,270
Wahoo	20,503	\$41,714	19,905	\$46,475	28,963	\$58,314
Weakfish	1,960,324	\$1,037,169	1,869,043	\$1,089,959	2,617,582	\$1,390,988

Table II.3 Commercial landings of select species of finfish and shellfish (co	continued).
---	-------------

	199	18	199	97	19	96
Species	Pounds	Value	Pounds	Value	Pounds	Value
Amberjack	101,739	\$60,263	178,310	\$107,052	139,669	\$63,942
Bass, Sea	743,243	\$1,099,982	766,828	\$1,124,010	778,325	\$998,103
Bass, Striped	422,869	\$520,039	587,786	\$711,091	181,600	\$220,945
Blue Crabs, Hard		\$40,466,879	54,353,545	\$33,165,872	65,682,500	\$39,873,553
Blue Crabs, Peeler	976,097	\$1,932,820	1,022,668	\$1,768,855	878,382	\$1,280,991
Blue Crabs, Soft	697,741	\$2,559,941	713,896	\$2,751,311	519,318	\$1,887,890
Blue Crabs, Soft and Peeler	0	\$0	0	\$0	0 0	\$0
Bluefish	2,925,929	\$763,583	4,003,160	\$1,166,023	3,298,640	\$861,547
Catfishes	910,154	\$230,009	1,031,144	\$282,601	802,420	\$238,016
Clams, Hard	689,510	\$4,559,846	696,295	\$4,878,022	619,837	\$4,380,620
Croaker, Atlantic	10,865,897	\$3,449,817	10,711,667	\$4,116,446	9,961,842	\$3,642,608
Dolphinfish	149,990	\$238,611	229,791	\$347,270	128,586	\$215,423
Drum, Red	294,366	\$288,397	52,502	\$56,939	113,338	\$112,881
Eel, American	91,084	\$231,505	128,668	\$327,032	141,592	\$247,786
Finfish, Other	1,468,811	\$489,518	2,391,206	\$809,058	2,516,992	\$770,767
Flounder, Southern	3,952,563	\$7,118,713	4,076,791	\$7,981,373	3,807,009	\$7,235,817
Flounder, Summer	2,983,273	\$5,419,104	1,501,173	\$2,828,190	4,227,052	\$6,784,624
Goosefish	686,715	\$478,014	704,036	\$446,669	535,092	\$432,712
Groupers	745,665	\$1,647,973	719,550	\$1,547,970	651,105	\$1,350,817
Herring, River	521,930	\$202,437	334,809	\$128,988	529,503	\$132,389
Herring, Thread	6,586,500	\$559,853	13,278,060	\$1,195,025	6,271,870	\$439,031
Kingfishes	399,313	\$414,315	872,888	\$864,030	528,260	\$470,545
Mackerel, King	1,143,342	\$1,749,357	1,558,439	\$2,375,084	793,467	\$1,271,783
Mackerel, Spanish	372,415	\$261,973	766,958	\$474,882	401,830	\$204,502
Menhaden, Atlantic	57,976,455	\$4,121,667	97,727,057	\$8,794,202	53,850,943	\$4,858,471
Mullet, Striped	2,218,108	\$1,061,430	2,442,657	\$1,777,617	1,756,863	\$1,091,892
Oysters	224,214	\$925,559	218,970	\$888,963	210,931	\$793,123
Perch, White	142,672	\$116,945	123,046	\$97,917	172,879	\$124,218
Perch, Yellow	79,313	\$70,303	76,745	\$66,150	53,828	\$42,360
Porgies	183,885	\$240,149	188,885	\$239,501	237,310	\$265,183
Scallop, Bay	102,819	\$240,149	54,606	\$239,301 \$183,172	27,388	\$205,185
Scup	14,885	\$209,104	1,365	\$761	58,861	\$19,824
Seatrout, Spotted	307,671	\$380,724	232,497	\$283,425	226,589	\$252,411
Shad, American	327,556	\$380,724	219,526	\$203,423	199,638	\$232,411
Shad, Gizzard	230,094	\$18,746	253,667	\$149,203	410,963	\$26,546
Shad, Hickory	93,504	\$18,740	138,228	\$10,037	187,887	\$20,340
e		A 100 -00		*= + * * * * *		
Sharks Sharks Dogfishos	1,167,236 5,451,610	\$409,568 \$744,243	1,487,669 8,135,923	\$512,328 \$1,083,374	1,871,203 13,673,758	\$771,563
Sharks, Dogfishes Shellfish, Other		\$812,460		\$852,327		\$2,228,922
Shrimp, Brown	1,095,343	\$012,400 \$0	1,002,858	φ052,327 \$0	541,970	\$1,037,903
•	0	\$0 \$0	0	\$0 \$0	0	\$0 \$0
Shrimp, Pink					5,261,137	
Shrimp, Unclassified	4,635,189	\$10,855,296	6,988,243	\$18,204,266		\$13,365,295
Shrimp, White	12.027	\$0 \$00,166	0	\$0	12 941	\$0 \$02.964
Snapper, Hog	12,037	\$22,166	14,010	\$26,297	13,841	\$23,864
Snappers	352,020	\$851,508	366,482	\$872,983	350,206	\$763,999
Spadefish Spat	38,994	\$13,369	57,384	\$13,321	55,890	\$13,497
Spot Swardfish	2,396,979	\$1,001,659	2,627,925	\$1,155,343	2,290,000	\$866,053
Swordfish	265,064	\$666,673	176,266	\$458,988	194,862	\$484,105
Tilefishes	67,770	\$89,593	149,402	\$177,223	158,586	\$229,734
Triggerfish	274,641	\$201,113	342,123	\$257,506	277,741	\$210,942
Tunas	1,064,415	\$1,376,822	1,277,938	\$1,490,572	1,526,784	\$2,268,042
Wahoo	22,600	\$47,861	20,628	\$45,190	26,675	\$53,364
Weakfish	3,354,008	\$1,698,336	3,561,060	\$1,869,620	3,977,641	\$2,304,420

	Table II.3	Commercial landings of select species of finfish and shellfish (continu	ed).
--	------------	---	------

	199	95	199	94	19	93
Species	Pounds	Value	Pounds	Value	Pounds	Value
Amberjack	171,510	\$85,764	151,984	\$74,522	129,011	\$52,669
Bass, Sea	493,678	\$597,036	706,061	\$772,483	737,950	\$953,000
Bass, Striped	446,789	\$606,529	261,900	\$353,565	262,447	\$330,351
Blue Crabs, Hard	45,033,656	\$33,053,869	52,260,168	\$26,896,282	42,867,109	\$14,262,152
Blue Crabs, Peeler	724,442	\$1,052,607	642,238	\$771,697	0	\$0
Blue Crabs, Soft	685,555	\$2,132,875	610,717	\$1,931,975	0	\$0
Blue Crabs, Soft and Peeler	0	\$0	0	\$0	805,623	\$1,515,569
Bluefish	3,010,742	\$1,078,917	1,782,345	\$542,228	2,705,278	\$661,515
Catfishes	877,715	\$230,200	1,276,359	\$284,725	1,364,430	\$276,573
Clams, Hard	702,654	\$4,628,830	690,794	\$3,582,049	741,248	\$3,922,932
Croaker, Atlantic	6,021,304	\$2,002,304	4,615,754	\$1,451,056	3,267,652	\$990,961
Dolphinfish	354,188	\$573,863	160,742	\$243,740	149,043	\$195,528
Drum, Red	248,122	\$223,310	142,169	\$102,362	238,099	\$203,955
Eel, American	173,698	\$366,503	95,991	\$175,664	32,711	\$61,081
Finfish, Other	2,666,996	\$854,889	2,674,621	\$602,545	2,416,216	\$651,639
Flounder, Southern	4,166,947	\$7,611,380	4,878,606	\$8,044,844	4,272,368	\$5,596,669
Flounder, Summer	4,582,195	\$8,190,373	3,592,790	\$5,852,939	3,120,901	\$3,872,667
Goosefish	535,887	\$421,834	336,759	\$204,536	80,881	\$52,147
Groupers	773,372	\$1,529,751	775,425	\$1,569,878	724,852	\$1,368,289
Herring, River	453,984	\$134,934	644,334	\$100,999	916,235	\$67,494
Herring, Thread	6,391,228	\$447,386	7,252,434	\$362,803	6,558,702	\$239,326
Kingfishes	1,058,785	\$746,603	620,841	\$424,307	1,194,224	\$701,314
Mackerel, King	1,013,319	\$1,589,704	849,909	\$1,267,066	887,810	\$1,358,915
Mackerel, Spanish	402,392	\$216,116	531,371	\$247,003	589,868	\$252,157
Menhaden, Atlantic	58,374,081	\$3,560,954	73,853,901	\$3,178,605	64,711,384	\$1,954,299
Mullet, Striped	2,298,446	\$1,944,319	1,726,242	\$1,058,691	3,063,853	\$1,942,472
Oysters	220,661	\$815,070	183,704	\$632,634	223,993	\$843,617
Perch, White	111,366	\$75,348	213,337	\$166,773	180,294	\$145,507
Perch, Yellow	61,872	\$40,837	67,978	\$55,063	48,578	\$37,408
Porgies	249,062	\$263,535	250,420	\$256,439	265,691	\$231,771
Scallop, Bay	173,796	\$345,447	63,954	\$120,054	152,504	\$365,274
Scup	24,047	\$9,865	306,048	\$114,726	88,702	\$43,892
Seatrout, Spotted	574,296	\$634,061	412,358	\$492,461	449,886	\$525,840
Shad, American	205,867	\$188,541	110,975	\$95,703	178,790	\$149,739
Shad, Gizzard	317,540	\$19,052	229,310	\$11,466	70,117	\$3,456
Shad, Hickory	67,569	\$19,301	57,543	\$17,263	75,375	\$25,023
Sharks	2,727,300	\$1,146,157	3,147,137	\$1,490,036	2,321,177	\$639,797
Sharks, Dogfishes	9,357,602	\$1,553,086	9,877,658	\$1,013,669	8,806,064	\$735,603
Shellfish, Other	919,113	\$1,363,821	769,285	\$1,015,814	768,881	\$443,196
Shrimp, Brown	0	\$1,505,021 \$0	03,200	\$1,013,014 \$0	3,672,780	\$7,267,558
Shrimp, Pink	0	\$0 \$0	0	\$0 \$0	1,382,650	\$2,367,160
Shrimp, Unclassified	8,669,030	\$20,318,227	7,284,793	\$18,992,486	2,154	\$4,611
Shrimp, White	0,009,030	\$20,310,227 \$0	1,204,795	\$10,992,400 \$0	1,721,178	\$3,951,131
Snapper, Hog	33,507	\$55,964	19,133	\$33,393	21,404	\$27,540
Snappers		\$931,144		\$1,012,178	435,277	
	403,499		450,221			\$967,485
Spadefish Spot	40,873	\$8,175 \$032,122	23,347	\$3,969	23,564	\$4,710 \$740,330
Spot Swordfish	3,006,845	\$932,122 \$517,858	2,937,311	\$980,536	2,672,164	\$749,339 \$05.041
Swordfish	171,299	\$517,858	96,677	\$292,410	27,144	\$95,941
Tilefishes	160,860	\$228,295	231,584	\$335,292	217,781	\$281,584
Triggerfish	304,540	\$216,211	271,503	\$187,337	190,672	\$144,095
Tunas	2,148,910	\$3,555,023	1,263,343	\$1,894,566	529,391	\$785,293
Wahoo	40,731	\$84,675	20,319	\$41,718	24,121	\$42,402
Weakfish	4,113,260	\$2,165,276	3,489,930 Finfiab Other" a	\$1,917,949	4,309,249	\$2,241,146

Table II.3	Commercial landings of select appaies of finfish and shallfish (continued)
Table II.5	Commercial landings of select species of finfish and shellfish (continued).

	100	NO	400	N4	40	00
Species	199 Pounds	Value	199 Pounds	Value	19 Pounds	Value
Amberjack	107,328	\$38,487	124,820	\$41,609	85,264	\$29,922
Bass, Sea	792,875	\$1,053,519	707,781	\$1,101,723	1,035,697	\$1,366,464
Bass, Striped	161,009	\$204,434	122,816	\$175,822	113,939	\$159,630
Blue Crabs, Hard	40,507,415	\$12,836,836	41,074,063	\$9,154,358	36,985,206	\$9,156,390
Blue Crabs, Peeler		\$0	0	\$0,10 4 ,550 \$0	0,303,200	\$0,100,000 \$0
Blue Crabs, Soft	0	\$0 \$0	0	\$0 \$0	0	\$0 \$0
Blue Crabs, Soft and Peeler	560,959	\$996,904	755,613	\$1,389,140	1,085,122	\$2,136,942
Bluefish	2,839,057	\$550,619	3,919,786	\$643,997	4,578,172	\$738,993
Catfishes	1,466,594	\$283,419	1,351,189	\$272,081	986,429	\$203,026
Clams, Hard	722,235	\$3,853,005	984,410	\$5,235,182	1,354,842	\$6,584,756
Croaker, Atlantic	2,796,612	\$1,010,646	3,436,960	\$1,518,888	5,769,512	\$2,959,259
Dolphinfish	72,119	\$89,179	140,837	\$146,823	96,207	\$103,362
Drum, Red	128,497	\$86,859	96,045	\$56,989	183,216	\$106,450
Eel, American	17,739	\$32,388	12,082	\$2,903	56,494	\$64,048
Finfish, Other	2,919,029	\$622,644	5,286,995	\$1,041,613	7,736,485	\$1,188,879
Flounder, Southern	3,145,020	\$4,026,402	4,163,374	\$4,978,710	2,560,459	\$4,105,161
		\$3,505,193	3,630,629			
Flounder, Summer	2,613,003			\$4,456,810	2,829,105	\$4,490,873
Goosefish	36,656 761,909	\$25,270	143,589	\$106,102	135,882	\$76,157
Groupers		\$1,365,580	609,520	\$1,009,066	798,613	\$1,297,609
Herring, River	1,723,178	\$172,453	1,575,378	\$118,272	1,157,625	\$174,259
Herring, Thread	3,955,739	\$136,286	3,796,220	\$119,472	5,574,400	\$171,591
Kingfishes	851,708	\$464,525	864,651	\$439,283	738,612	\$412,824
Mackerel, King	1,034,694	\$1,552,953	1,102,862	\$1,263,235	1,130,805	\$1,271,936
Mackerel, Spanish	738,362	\$302,887	858,808	\$309,143	838,914	\$317,880
Menhaden, Atlantic	57,515,712			\$3,002,829	72,231,989	\$1,820,654
Mullet, Striped	1,820,494	\$1,171,094	1,467,448	\$823,424	2,994,604	\$1,861,881
Oysters	293,956	\$1,172,397	319,040	\$1,229,293	328,850	\$1,160,171
Perch, White	165,141	\$156,533	119,445	\$99,365	155,544	\$141,835
Perch, Yellow	28,929	\$20,029	42,982	\$26,999	61,795	\$37,076
Porgies	338,695	\$287,201	357,046	\$307,472	582,722	\$545,189
Scallop, Bay	21,721	\$54,124	44,545	\$99,661	62,018	\$127,545
Scup	174,397	\$54,005	127,427	\$45,579	103,124	\$81,892
Seatrout, Spotted	526,271	\$563,136	660,662	\$545,164	250,634	\$225,553
Shad, American	239,162	\$194,629	276,507	\$201,880	313,550	\$170,161
Shad, Gizzard	11,795	\$700	12,048	\$836	18,405	\$987
Shad, Hickory	18,603	\$4,919	16,466	\$10,425	11,478	\$1,575
Sharks	1,272,213	\$272,749	609,873	\$191,732	903,459	\$498,589
Sharks, Dogfishes	8,634,923	\$691,163	1,463,221	\$122,862	41,446	\$3,799
Shellfish, Other	737,769	\$1,893,036	1,081,199	\$2,452,365	2,193,659	\$4,298,901
Shrimp, Brown	2,639,281	\$5,755,336	6,772,054	\$11,822,329	5,148,317	\$10,969,703
Shrimp, Pink	1,983,357	\$3,267,003	2,547,992	\$4,114,150	1,504,081	\$2,367,414
Shrimp, Unclassified	0	\$0	0	\$0	0	\$0
Shrimp, White	873,173	\$1,836,774	1,410,995	\$2,642,426	1,149,207	\$2,501,476
Snapper, Hog	24,186	\$29,528	19,426	\$23,621	24,216	\$29,017
Snappers	335,167	\$759,267	594,111	\$1,162,881	626,857	\$1,239,569
Spadefish	19,288	\$3,232	25,096	\$3,543	16,456	\$2,386
Spot	2,826,138	\$642,491	3,047,305	\$708,356	3,455,460	\$801,181
Swordfish	60,810	\$238,273	48,075	\$169,227	112,465	\$312,514
Tilefishes	360,740	\$441,907	247,084	\$281,754	165,744	\$187,830
Triggerfish	135,190	\$94,100	133,107	\$66,172	82,039	\$49,375
Tunas	544,039	\$959,187	583,545	\$719,899	804,938	\$886,550
Wahoo	14,383	\$23,954	18,620	\$30,155	16,653	\$26,050
Weakfish	4,862,551	\$2,483,359	5,308,647	\$2,302,086	5,802,159	\$3,227,006

	198	9	198	88	198	37
Species	Pounds	Value	Pounds	Value	Pounds	Value
Amberjack	63,498	\$19,970	56,983	\$12,487	33,683	\$6,551
Bass, Sea	996,352	\$1,174,020	1,229,440	\$1,268,695	535,814	\$540,320
Bass, Striped	100,830	\$101,002	115,915	\$116,776	262,221	\$262,542
Blue Crabs, Hard	33,935,992	\$8,790,304	35,136,232	\$10,211,661	31,760,413	\$7,345,210
Blue Crabs, Peeler	0	\$0	0	\$0	0	\$0
Blue Crabs, Soft	0	\$0	0	\$0	0	\$0
Blue Crabs, Soft and Peeler	788,681	\$1,567,298	468,191	\$921,403	663,191	\$2,263,437
Bluefish	3,291,468	\$587,992	5,039,039	\$683,232	4,561,101	\$818,046
Catfishes	815,657	\$151,061	1,128,613	\$163,753	1,234,525	\$199,981
Clams, Hard	1,294,628	\$8,388,051	939,976	\$6,178,117	1,207,400	\$7,822,801
Croaker, Atlantic	6,824,088	\$3,380,041	8,434,415	\$3,542,549	7,289,191	\$2,956,025
Dolphinfish	98,899	\$117,260	56,098	\$67,622	70,516	\$83,873
Drum, Red	274,356	\$173,755	220,271	\$125,289	249,657	\$148,205
Eel, American	152,565	\$254,815	57,369	\$86,532	127,964	\$220,626
Finfish, Other	6,852,169	\$859,180	10,069,403	\$684,006	7,910,177	\$668,534
Flounder, Southern	3,225,955	\$5,267,360	3,314,027	\$3,584,908	2,621,651	\$3,238,358
Flounder, Summer	4,329,403	\$5,707,719	6,951,749	\$7,152,183	5,362,322	\$6,251,598
Goosefish	126,091	\$78,026	245,995	\$161,861	123,714	\$94,901
Groupers	780,911	\$1,247,069	776,314	\$1,192,552	792,144	\$1,182,559
Herring, River	1,491,077	\$183,842	4,191,211	\$502,166	3,194,975	\$368,062
Herring, Thread	0	\$0	1,238,830	\$47,724	922,670	\$26,017
Kingfishes	562,424	\$334,358	503,949	\$223,357	959,928	\$426,366
Mackerel, King	720,401	\$928,266	886,344	\$1,089,656	1,348,502	\$1,279,793
Mackerel, Spanish	589,383	\$214,563	438,222	\$140,815	504,063	\$145,141
Menhaden, Atlantic	66,756,288	\$1,808,906	73,715,713	\$2,566,832	55,498,571	\$1,624,511
Mullet, Striped	2,062,147	\$1,637,650	3,060,829	\$1,634,408	2,590,360	\$654,536
Oysters	529,858	\$1,575,634	913,100	\$2,162,931	1,425,584	\$2,875,406
Perch, White	295,095	\$233,886	587,228	\$264,471	791,764	\$427,934
Perch, Yellow	64,213	\$35,827	33,506	\$12,486	42,929	\$15,067
Porgies	384,519	\$347,173	377,192	\$339,921	313,705	\$290,173
Scallop, Bay	84,474	\$214,136	38,923	\$73,179	154,568	\$500,068
Scup	18,231	\$11,075	125,817	\$60,999	252,731	\$189,273
Seatrout, Spotted	451,909	\$435,504	296,538	\$247,852	315,380	\$261,455
Shad, American	323,396	\$214,896	283,050	\$171,962	327,646	\$215,115
Shad, Gizzard	15,067	\$754	133,926	\$6,693	315,916	\$15,370
Shad, Hickory	18,510	\$4,254	92,922	\$28,919	45,341	\$10,204
Sharks	1,031,532	\$502,049	329,538	\$84,879	264,301	\$68,401
Sharks, Dogfishes	0	\$0	301,768	\$36,208	0	\$0
Shellfish, Other	2,312,438	\$4,352,142	3,254,928	\$7,479,993	2,743,368	\$7,045,964
Shrimp, Brown	5,080,971	\$9,105,939	5,315,539	\$11,894,700	1,104,847	\$2,542,505
Shrimp, Pink	3,146,334	\$5,149,390	2,711,655	\$4,386,117	3,018,230	\$4,985,217
Shrimp, Unclassified	0,140,004	\$0,140,000 \$0	2,711,000	\$0	0,010,200	φ 4 ,000,217 \$0
Shrimp, White	695,502	\$1,364,976	83,583	\$205,225	290,001	\$627,826
Snapper, Hog	9,581	\$12,200	7,243	\$9,214	5,350	\$7,264
Snappers	587,532	\$1,226,085	489,529	\$969,503	402,695	\$804,920
Spadefish	22,953	\$1,220,085	489,529	\$909,503 \$2,115	21,530	\$2,532
Spot	3,254,473	\$787,150	3,080,258	\$682,260	2,806,041	\$648,742
Swordfish	5,254,475 64,434	\$277,606	3,080,258	\$002,200	2,800,041 34,964	\$129,619
Tilefishes	115,083	\$164,178	131,165	\$135,437 \$162,504	34,904 84,706	\$72,181
	40,372					
Triggerfish		\$25,025 \$575,021	51,340	\$27,008 \$705,020	49,831	\$19,817 \$979,255
Tunas	392,071	\$575,021	610,866	\$705,020	789,549	\$878,355
Wahoo	9,921	\$15,929	19,783	\$28,099 ¢5 220,475	15,827	\$22,721
Weakfish	10,115,747 idential data bas l	\$4,351,399	15,091,878 Finfiph Other" a	\$5,220,475	11,882,362	\$4,423,164

Table II.3	Commercial landings of select species of finfish and shellfish (continued).
------------	---

	198	86	198	35	198	34
Species	Pounds	Value	Pounds	Value	Pounds	Value
Amberjack	40,676	\$7,170	11,403	\$2,295	3,477	\$791
Bass, Sea	1,097,887	\$975,210	1,218,762	\$1,002,066	990,089	\$740,632
Bass, Striped	188,992	\$189,859	279,940	\$229,586	512,896	\$452,002
Blue Crabs, Hard	23,159,779	\$5,429,534	29,329,547	\$6,089,982	32,490,769	\$6,664,731
Blue Crabs, Peeler	0	\$0	0	\$0	0	\$0
Blue Crabs, Soft	0	\$0	0	\$0	0	\$0
Blue Crabs, Soft and Peeler	595,468	\$684,822	326,978	\$350,373	199,771	\$276,302
Bluefish	3,450,230	\$477,273	3,604,445	\$576,234	3,559,997	\$557,672
Catfishes	1,198,213	\$190,483	1,297,728	\$261,774	1,394,307	\$253,331
Clams, Hard	1,356,316	\$7,522,393	1,393,294	\$5,653,779	1,387,864	\$5,506,233
Croaker, Atlantic	9,424,828	\$3,088,174	8,714,432	\$2,946,914	9,170,775	\$3,027,261
Dolphinfish	35,923	\$40,438	42,348	\$44,805	47,144	\$41,162
Drum, Red	249,076	\$106,808	152,676	\$50,384	283,020	\$82,458
Eel, American	338,377	\$355,747	224,263	\$165,834	706,298	\$483,051
Finfish, Other	9,305,126	\$826,031	9,649,332	\$679,022	11,763,851	\$782,355
Flounder, Southern	2,613,970	\$2,650,535	1,960,200	\$1,661,321	2,294,059	\$1,689,008
Flounder, Summer	6,231,310	\$6,700,683	8,968,385	\$7,877,020	12,792,430	\$7,349,308
Goosefish	183,126	\$100,670	340,988	\$127,968	195,428	\$69,479
Groupers	770,532	\$1,142,209	724,599	\$958,733	910,907	\$1,075,403
Herring, River	6,814,323	\$647,293	11,548,278	\$845,906	6,516,109	\$596,428
Herring, Thread	134,890	\$2,313	3,364,773	\$110,048	3,358,710	\$104,118
Kingfishes	993,390	\$391,492	632,440	\$241,653	464,351	\$174,597
Mackerel, King	1,006,128	\$929,705	833,357	\$896,959	757,598	\$658,613
Mackerel, Spanish	232,197	\$81,184	173,186	\$67,127	127,467	\$42,043
Menhaden, Atlantic	66,377,931	\$1,590,955	97,738,403	\$2,330,061	157,667,480	\$4,745,831
Mullet, Striped	1,932,190	\$425,586	1,486,583	\$310,804	1,688,522	\$323,123
Oysters	745,548	\$1,452,056	545,439	\$1,037,153	724,557	\$1,207,277
Perch, White	672,153	\$325,532	701,278	\$376,791	440,774	\$189,347
Perch, Yellow	26,047	\$7,754	49,383	\$13,214	19,505	\$4,944
Porgies	459,509	\$426,969	1,030,442	\$733,396	1,561,644	\$854,968
Scallop, Bay	306,176	\$837,722	455,649	\$1,072,296	383,625	\$876,122
Scup	367,019	\$172,936	351	\$134	0	\$0
Seatrout, Spotted	191,514	\$146,254	109,048	\$93,076	152,934	\$123,686
Shad, American	373,794	\$228,819	329,639	\$152,547	584,843	\$241,009
Shad, Gizzard	555,493	\$26,239	160,147	\$5,034	120,808	\$6,448
Shad, Hickory	20,822	\$3,899	42,121	\$8,898	59,698	\$13,300
Sharks	131,534	\$31,992	123,666	\$30,294	202,952	\$53,203
Sharks, Dogfishes	0	\$0	1,029	\$489	0	\$0
Shellfish, Other	2,184,348	\$4,216,993	815,024	\$277,929	1,100,827	\$1,042,384
Shrimp, Brown	4,118,661	\$10,085,043	10,377,162	\$18,845,277	3,662,603	\$7,648,310
Shrimp, Pink	1,904,050	\$3,532,093	1,254,851	\$2,189,280	1,277,111	\$2,549,688
Shrimp, Unclassified	0	\$0	0	\$0	0	\$0
Shrimp, White	112,063	\$286,863	44,666	\$90,365	97,035	\$277,667
Snapper, Hog	5,052	\$5,732	4,683	\$5,729	2,219	\$2,107
Snappers	568,621	\$1,121,119	511,347	\$963,869	434,042	\$824,785
Spadefish	19,293	\$2,183	49,149	\$5,144	15,736	\$1,768
Spot	3,354,191	\$772,495	4,043,843	\$874,490	3,481,920	\$813,587
Swordfish	94,005	\$324,097	77,729	\$224,722	132,302	\$419,142
Tilefishes	87,111	\$104,609	81,185	\$65,846	142,675	\$101,305
Triggerfish	39,794	\$12,018	29,831	\$8,597	33,278	\$9,040
Tunas	498,563	\$347,058	185,162	\$135,418	255,142	\$202,445
Wahoo	6,014	\$347,038 \$7,742	9,426	\$135,418	8,716	\$202,443 \$7,640
Wanoo Weakfish	14,309,372	\$4,196,065	9,420	\$3,893,055	12,990,726	\$4,096,964
*** Indicates confidential data: cont						

Table II.3 Commercial landings of select species of finfish and shellfish (continued).
--

	198	3	198	82	19	81
Species	Pounds	Value	Pounds	Value	Pounds	Value
Amberjack	6,364	\$1,036	5,018	\$1,010	14,737	\$3,490
Bass, Sea	532,500	\$413,660	810,302	\$573,699	1,197,431	\$910,076
Bass, Striped	361,275	\$491,491	338,310	\$531,470	417,324	\$451,824
Blue Crabs, Hard	34,689,455	\$8,444,863	38,206,327	\$7,184,748	37,927,573	\$8,172,428
Blue Crabs, Peeler	0	\$0	0	\$0	0	\$0
Blue Crabs, Soft	0	\$0	0	\$0	0	\$0
Blue Crabs, Soft and Peeler	87,570	\$188,223	148,364	\$296,838	77,748	\$100,860
Bluefish	6,746,956	\$794,848	4,290,809	\$1,045,693	6,610,459	\$1,242,677
Catfishes	1,177,170	\$210,477	1,342,456	\$247,791	1,908,521	\$495,789
Clams, Hard	1,341,620	\$5,401,824	1,701,793	\$6,606,132	1,458,196	\$5,386,803
Croaker, Atlantic	7,249,680	\$2,842,139	10,824,953	\$4,031,186	11,205,342	\$3,944,643
Dolphinfish	30,393	\$23,985	41,448	\$32,471	5,939	\$4,460
Drum, Red	219,871	\$51,958	52,561	\$12,273	93,420	\$18,817
				\$291,352		
Eel, American	404,157	\$270,670	475,524		436,007	\$256,433
Finfish, Other	10,095,768	\$537,481	10,367,796	\$795,192	13,525,926	\$1,126,398
Flounder, Southern	2,533,417	\$1,586,072	1,940,195	\$1,393,349	2,212,948	\$1,438,282
Flounder, Summer	7,279,379	\$4,098,101	6,499,785	\$4,278,486	7,563,300	\$4,759,904
Goosefish	64,522	\$23,540	140,118	\$57,590	234,539	\$96,500
Groupers	949,537	\$798,338	914,496	\$739,446	882,696	\$824,392
Herring, River	5,868,332	\$464,389	9,437,703	\$704,599	4,753,723	\$316,850
Herring, Thread	3,014,330	\$116,695	84,420	\$2,430	924,600	\$28,322
Kingfishes	441,881	\$155,857	361,052	\$123,817	254,651	\$89,396
Mackerel, King	843,336	\$608,183	1,207,108	\$1,157,301	736,073	\$648,544
Mackerel, Spanish	41,336	\$15,221	189,217	\$61,268	51,639	\$22,004
Menhaden, Atlantic	177,973,440	\$6,167,878	187,015,090	\$5,773,042	309,414,710	\$10,038,759
Mullet, Striped	1,068,014	\$206,253	1,492,179	\$283,196	1,293,902	\$259,094
Oysters	724,509	\$1,124,147	611,998	\$908,676	550,502	\$730,293
Perch, White	498,694	\$205,319	665,082	\$276,147	395,312	\$120,827
Perch, Yellow	11,000	\$3,733	10,003	\$3,429	7,611	\$1,791
Porgies	1,473,107	\$825,378	2,297,459	\$1,334,546	2,178,151	\$1,172,247
Scallop, Bay	202,479	\$498,539	136,634	\$352,169	189,441	\$655,725
Scup	0	\$0	0	\$0	0	\$0
Seatrout, Spotted	165,360	\$125,482	83,847	\$59,896	113,304	\$59,371
Shad, American	445,879	\$187,360	411,852	\$183,483	351,500	\$189,793
Shad, Gizzard	255,966	\$13,494	529,076	\$26,446	270,400	\$5,471
Shad, Hickory	69,966	\$14,841	24,742	\$5,006	81,312	\$11,831
Sharks	136,612	\$28,376	94,580	\$23,674	96,434	\$46,810
Sharks, Dogfishes	90	\$23	6,405	\$713	4,506	\$671
Shellfish, Other	486,987	\$450,829	245,968	\$89,376	692,106	\$898,364
Shrimp, Brown	3,030,727	\$7,612,327	240,000	φ03,370 \$0	032,100	φ030,004 \$0
Shrimp, Pink	2,633,067	\$4,802,628	0	\$0 \$0	0	\$0 \$0
Shrimp, Unclassified				\$16,411,472		\$5,295,209
• *	0	\$0 ¢1 140 151	7,027,164		2,557,426	
Shrimp, White	450,305	\$1,149,151	0	\$0	0	\$0 \$0
Snapper, Hog	1,743	\$1,569	1,229	\$1,116	0	\$0
Snappers	485,591	\$908,669	598,093	\$1,048,857	512,378	\$938,864
Spadefish	1,370	\$249	4,309	\$604	13,860	\$2,460
Spot	2,952,295	\$685,370	4,918,763	\$1,080,090	3,511,574	\$823,728
Swordfish	160,740	\$419,324	146,565	\$378,204	251,428	\$562,317
Tilefishes	80,711	\$44,807	57,241	\$25,357	55,648	\$26,391
Triggerfish	33,936	\$9,690	59,386	\$20,190	40,876	\$11,099
Tunas	170,381	\$85,658	95,563	\$49,347	36,134	\$24,045
Wahoo	7,274	\$6,495	2,708	\$1,674	1,030	\$922
Weakfish	10,233,738	\$4,308,345	12,052,232	\$5,319,001	16,893,546	\$5,305,036
*** Indicates confidential data: con						

Table II.3 Commercial landings of select species of finfish and shellfish (continued).
--

Jeso Paunds Value Pounds Value Amberjack 6,764 \$1.331 3.982 \$6008 0 \$53.924 Bass, Sea 1.530.986 \$531.324 1.374.662 \$806,513 1.149.444 \$553.903 Bass, Simped 472.503 \$435.479 614.184 \$577.004 697.864 \$42.320.94 Blue Crabs, Sott 0 \$5 0 \$0 0 \$0 0 \$0 <th></th> <th>10</th> <th>20</th> <th>105</th> <th>70</th> <th>107</th> <th>0</th>		10	20	105	70	107	0
Ambergack 6.764 \$1.51 3.982 \$608 0 \$50 Bass, Sea 1.530.966 \$13.124 \$606.513 1.149.444 \$553.903 Bass, Striped 4.72.503 \$435.479 614.184 \$577.004 697.864 \$623.250 Blue Crabs, Hard 4.32.29.37 \$5,975.221 26,623.723 \$4,622.539 23,559.464 \$643.260 \$0 <th>Species</th> <th></th> <th></th> <th></th> <th></th> <th></th> <th></th>	Species						
Bass, Singed 1530,986 \$931,324 1,374,662 \$806,513 1,14,44 \$533,903 Blue Crabs, Hard 34,322,937 \$5,976,221 26,623,723 \$4,622,539 23,558,546 \$4,326,084 Blue Crabs, Soft 0 \$50 0 \$00 \$00 \$00 Blue Crabs, Soft 0 \$50 0 \$00 \$00 \$00 Blue Crabs, Soft and Peeler 87,482 \$132,448 80,367 \$129,908 64,828 \$89,718 Bluefsh 1,625,739 \$336,106 1,651,842 \$34,45,33 19,945,471 \$2,735,282 Dolphinfsh 23,887 \$11,868 5,440 \$4,737,79 \$2,214 7,644 \$1,903 Drum, Red 243,223 \$4,71,31 126,517 \$21,774 \$2,656,65 \$472,252 Flounder, Southern 2,965,023 \$1,623,142 2,043,142 \$1,037,799 1,407,847 \$5,602,55 \$222,262 \$106,713 \$2262,266 \$100,437,799 \$4,72,252 \$1,774 \$2,737,856 \$20,344 <							
Bass, Shiped 472,503 \$435,479 614,184 \$577,004 667,844 \$623,250 Blue Crabs, Peeler 0 \$50 0 \$50 0 \$50 Blue Crabs, Soft and Peeler 0 \$50 0 \$50 0 \$50 0 \$50 Blue Crabs, Soft and Peeler 87,482 \$132,448 80,367 \$129,900 46,826 \$399,718 Blue Grabs, Soft and Peeler 87,435.58 \$760,630 3,405,674 \$544,727 1,441,110 \$256,666 Catfishes 1,625,739 \$308,106 1,651,842 \$343,843 19,995,471 \$27,5282 Dolphinfish 2,3867 \$511,868 5,490 \$2,1728 21,774 \$2,728,282 Dolphinfish 2,386,75 \$673,446 18,670,522 \$973,074 8,568,825 \$262,296 Flonder, Souther 2,980,375 \$16,73,42 2,043,142 \$103,719 8,058,255 \$262,296 Goropers 6,64,354 \$537,444 18,670,522 \$973,074 8,568,681						-	
Blue Crabs, Hard 34,322,937 \$5,975,221 26,623,723 \$4,622,539 23,588,564 \$4,328,084 Blue Crabs, Sott 0 \$0 0 \$0 0 \$0 \$0 Blue Crabs, Sott 0 \$120,908 46,825 \$569,718 \$564,727 1,948,110 \$256,666 Catfishes 1,625,739 \$3368,106 1,651,842 \$344,5438 1,942,102 \$351,246 Catfishes 1,625,739 \$5368,173 \$4,473,737 892,235 \$2,474,974 Cracker, Atlantic 21,146,798 \$5,514,173 \$2,104 7,644 \$1,963 Durum, Red 23,887 \$11,886 5,490 \$2,104 7,644 \$1,963 Durum, Red 23,887 \$11,886 5,490 \$2,104 7,644 \$1,963 Flounder, Southern 2,965,023 \$1,629,142 2,043,142 \$1,037,799 1,407,847 \$796,438 Flounder, Southern 2,965,023 \$1,629,142 \$1,031,07 \$1,017,647 \$2,22,388 Gooseefish <t< td=""><td></td><td></td><td></td><td></td><td></td><td></td><td></td></t<>							
Blue Crabs, Peeler 0 \$0 0 \$0 \$0 \$0 \$0 Blue Crabs, Soft and Peeler 87,482 \$132,448 80,367 \$129,908 46,828 \$89,718 Bluefish 5,443,558 \$700,630 3,436,737 8248,727 1,944,110 \$256,755 Cattishes 1,625,737 \$338,100 1,651,842 \$343,453,31 19,945,471 \$254,757 \$24,345,331 19,945,471 \$254,757 \$24,757,37 828,255 \$24,722 Coraker, Atlantic 21,146,798 \$52,137,57 594,534 \$800,529 695,605 \$472,252 Diplinfish 23,387 \$11,386 5,400 \$21,074 8,268,825 \$262,296 Flohnfish 2,386,73 \$1,637,618 \$7,800,437 19,01,845 \$5,510,252 \$5,610,255 Flohnder, Summer 13,916,667 \$254,390 13,676,118 \$7,800,437 19,01,31 \$266,705 Goosefish 623,409 \$218,523 \$444,327 \$1,119,150 \$313,779 6,071,310 \$868,814	•						
Blue Crabs, Soft 0 \$0 \$0 \$0 \$0 Blue Crabs, Soft and Peeler 87,482 \$132,448 80,365 \$129,908 46,826 \$89,718 Bluefish 5,443,556 \$700,030 3,405,674 \$564,727 1,948,110 \$226,666 Catifishes 1,651,719 \$5,554,755 \$247,975 \$4,737,71 \$82,235 \$2,449,054 Coaker, Atlantic 21,146,798 \$5,513,755 \$20,58,193 \$4,345,433 \$19,945,471 \$2,735,282 Dolphinfish 23,887 \$11,886 5,400 \$2,114 \$2,480 Eel, American 960,196 \$1,038,575 \$954,334 \$800,529 \$95,005 \$\$472,252 Flounder, Southern 2,965,023 \$1,629,142 \$2,043,142 \$1,037,799 1,07,847 \$5,070,252 Goosefish 623,409 \$218,598 356,622 \$66,669 102,286 \$22,338 Groupers 6,64,353 \$517,125 \$344,427 5,119,150 \$313,779 6,07,133 \$286,705 Herr							
Blue Crabs, Soft and Peeler 87,482 \$132,448 80,867 \$129,908 46,826 \$\$89,718 Bluefish 5,443,558 \$760,630 3,405,674 \$654,727 1,948,110 \$\$256,666 Catinshes 1,625,739 \$358,6106 1,651,842 \$344,5433 19,945,471 \$2,735,220 Dolphinfish 23,887 \$11,886 5,400 \$2,104 7,644 \$1,963 Drum, Red 244,223 \$47,133 126,617 \$21,728 \$2,737,224 \$2,400 Eel, American 960,196 \$1,038,757 \$94,534 \$80,037 \$4,868,825 \$262,226 Flounder, Southen 12,966,623 \$16,29,4142 \$2,043,1779 1,003,165 \$5,510,225 Goosefish 623,409 \$216,598 356,622 \$86,669 109,23,65 \$5,510,225 Goosefish 623,409 \$218,598 356,622 \$86,669 109,23,65 \$5,510,225 Goosefish 624,757 \$24,430 511,16,150 \$313,779 6,07,153 \$286,75 <t< td=""><td></td><td></td><td></td><td></td><td></td><td></td><td></td></t<>							
Bluefish 5,443,558 \$760,630 3,405,674 \$654,727 1,484,110 \$226,666 Catfishes 1,651,719 \$5,554,047 1,449,570 \$4,473,737 1892,225 \$2,449,054 Croaker, Atlantic 21,146,798 \$5,513,75 \$20,558,193 \$4,345,433 19,945,471 \$27,52,22 Dolphinfish 28,887 \$11,866 5,400 \$2,104 7,644 \$1,963,53 Drum, Red 243,223 \$47,133 126,517 \$21,728 21,774 \$2,480 Flounder, Southern 2,965,023 \$1,629,142 2,043,142 \$1,093,0165 \$5,510,225 Goosefish 623,400 \$214,8598 356,622 \$566,669 102,226 \$22,332 Herring, River 6,218,652 \$444,275 \$119,1105 \$313,779 6,607,153 \$288,754 Herring, River 6,218,653 \$10,436 310,503 \$69,560 153,954 \$29,534 Mackerel, King 76,804 \$46,43 316,165 \$274,292 171,877 16,07,310 \$68,891 <td></td> <td></td> <td></td> <td></td> <td></td> <td></td> <td></td>							
Carlishes 1,625,739 \$368,106 1,651,842 \$345,866 1,740,102 \$351,246 Clams, Hard 1,541,719 \$5,554,047 1,449,570 \$4,473,737 892,235 \$2,449,054 Coraker, Atlantic 21,146,798 \$5,213,755 20,558,193 \$4,345,433 19,945,471 \$2,755 22,558,175 \$2,1575 20,558,175 \$2,1728 21,774 \$2,2400 Drum, Red 243,223 \$47,131 126,617 \$21,128 21,774 \$2,480 Eel, American 960,196 \$1,038,575 \$567,346 18,670,522 \$973,074 8,568,225 \$262,296 Flounder, Southern 1,3916,867 \$6,259,110 16,376,919 \$7,80,437 109,3165 \$5,510,225 Goosefish 624,340 \$21,867,939 18,760 \$443,927 \$1,119,150 \$313,779 6,607,153 \$286,705 Herring, River 6,246,543 381,616 \$22,4369 13,670,315 \$286,705 Herring, River 6,246,543 381,616 \$274,229 17,17,77 \$107,687 Mackerel, Spanish 75,306 \$29,498 12,721							
Clams, Hard 1,541,719 \$5,554,047 1,449,570 \$4,473,737 982,235 \$2,249,054 Croaker, Atlantic 21,146,798 \$5,213,755 20,558,193 \$4,345,433 19,945,471 \$2,735,282 Dorum, Red 243,223 \$47,133 126,517 \$21,724 \$2,735,282 Eel, American 960,196 \$10,38,75 \$654,534 \$800,529 695,5605 \$472,252 Flounder, Southern 2,965,023 \$1,629,112 2,043,142 \$1,037,799 1,407,847 \$796,438 Goosefish 623,409 \$218,598 356,622 \$666,690 102,286 \$223,338 Groupers 664,354 \$537,458 675,840 \$4456,953 16,70,310 \$868,691 Herring, River 6,247,870 \$225,390 18,760 \$433 1,670,310 \$868,748 Kingfishes 342,605 \$110,436 310,616 \$274,229 171,877 \$107,687 Mackerel, King 768,946 \$646,543 381,616 \$274,229 171,877 \$107,687 <							
Croaker, Atlantic 21,146,798 \$5,213,755 20,558,193 \$4,345,433 19,945,471 \$2,735,282 Dolphinfish 23,887 \$11,886 5,490 \$2,1728 21,774 \$2,480 Eel, American 960,196 \$1,038,575 954,534 \$800,529 695,605 \$472,252 Flounder, Southern 2,965,023 \$1,629,142 21,043,142 \$1,037,799 1,407,847 \$766,438 Flounder, Southern 13,916,867 \$6,259,110 16,376,919 \$7,300,437 11,903,165 \$5,510,225 Groupers 664,354 \$537,458 675,840 \$456,953 597,494 \$322,233 Herring, River 6,218,523 \$444,327 5,119,150 \$313,779 6,607,153 \$226,705 Herring, River 6,47,670 \$25,4300 18,760 \$5439 11,677 \$170,764 \$246,705 Mackerel, King 766,946 \$646,543 381,616 \$274,229 171,877 \$107,687 Mackerel, Spanish 753,06 \$29,898 12,721 \$3,549 39,851 \$8,126 Menhaden, Atlantic 196,920,370 <							
Dolphinfish 23.87 \$11.886 5.400 \$2.104 7.644 \$1.963 Drum, Red 243.223 \$47,133 126.517 \$21.728 21.774 \$2.483 Eel, American 960.166 \$1.038,575 \$964.534 \$800.529 696.505 \$472.252 Finfsh, Other 14.398,575 \$967.3446 18.670.522 \$973.074 \$668.825 \$226.296 Flounder, Summer 13.916.867 \$5.629.110 16.376.919 \$7.800.437 10.900.165 \$5.51.0225 Groupers 664.354 \$537.458 675.840 \$446.953 597.444 \$232.223 Herring, River 6.218,523 \$444.327 5.119.150 \$313.779 6.607.153 \$286,705 Herring, Thread 5.467.870 \$226,390 18,700 \$433 1.670.310 \$58,812 Mackerel, King 768.946 \$646.643 381.616 \$274.229 171.877 \$107.637 Mackerel, Spanish 75.306 \$29.984 1.671.787 \$23.549 349.257 494.84 5							
Drum, Red 243,223 \$47,133 126,517 \$21,724 \$24,747 \$24,252 Finfsh, Other 14,398,575 \$67,346 18,670,522 \$973,074 8,568,825 \$5262,296 Flounder, Southern 2,965,023 \$1,629,142 2,043,142 \$1,037,99 1,407,847 \$796,438 Flounder, Summer 13,916,867 \$62,259,110 16,376,919 \$7,800,437 10,903,165 \$5,510,225 Goosefish 623,409 \$527,439 16,76,919 \$7,800,437 10,903,165 \$522,338 Groupers 664,354 \$537,458 675,840 \$456,953 557,444 \$223,223 Herring, River 6,218,523 \$444,327 5,119,150 \$313,779 6,607,153 \$286,705 Herring, Thread 5,467,870 \$224,399 18,760 \$243,923 110,436 310,503 \$69,590 \$53,945 \$29,534 Mackerel, King 768,46 \$546,653 381,616 \$274,229 17,787 \$23,223,0787 Oysters 723,099 \$987,955 3							
Eel, American960,196\$1,038,575954,534\$800,529695,605\$472,252Finfish, Other14,398,575\$673,44618,670,522\$973,0748,568,825\$262,296Flounder, Southern2,965,023\$1,629,1422,043,142\$1,037,7991,07,847\$796,438Flounder, Summer13,916,867\$6,259,11016,376,919\$7,800,43710,903,165\$5,510,225Goosefish623,409\$218,593356,622\$66,669102,286\$22,338Groupers664,454\$537,458675,840\$456,953\$574,94\$23,223Herring, River6,218,523\$444,3275,119,150\$313,7796,607,153\$226,793Herring, Thread5,467,870\$254,39018,760\$4391,670,310\$68,891Kingfishes342,605\$110,436310,503\$69,580153,954\$29,534Mackerel, Spanish75,306\$29,89812,721\$3,54939,851\$8,126Menhaden, Altantic196,920,370\$7,139,327254,329,990\$8,059,572192,224,170\$7,748,037Oysters723,099\$8,059,572192,324,170\$7,748,037\$1,26,595\$24,324\$456,957494,943\$456,957Perch, Yellow4,658\$8637,122\$1,6781,212,162\$433,808Scallop, Bay32,7760\$1,107,072193,437\$514,419218,548\$3,89,161Scalp00000\$0Seatrout, Spotted1	•						
Finfish, Other 14,398,575 \$\$73,446 18,670,522 \$973,079 1,407,847 \$796,438 Flounder, Summer 2,965,023 \$1,629,142 2,043,142 \$1,037,799 1,407,847 \$796,438 Goosefish 623,409 \$218,598 356,622 \$66,693 102,286 \$22,338 Groupers 664,354 \$537,458 675,840 \$456,953 597,494 \$323,223 Herring, River 6,218,523 \$444,327 5,119,150 \$\$13,779 6,607,153 \$\$266,705 Mackerel, King 768,946 \$\$456,953 153,954 \$\$29,9534 Mackerel, King 768,946 \$\$29,898 12,721 \$3,549 \$38,51 \$81,706 Mackerel, King 768,946 \$29,898 12,721 \$3,543,427 170,767 \$5,433,427 \$23,0787 Mullet, Striped 2,215,52 \$360,145 1,767,955 \$343,427 \$23,0787 Oysters 723,099 \$987,958 865,439 \$925,964 449,544 \$547,733 Scalop, Bay							
Flounder, Southern 2,965,023 \$1,629,142 2,043,142 \$1,007,799 1,407,847 \$7,804,438 Flounder, Summer 13,916,667 \$6,259,110 16,376,919 \$7,804,373 10,903,1165 \$5,510,225 Goosefish 623,409 \$218,598 356,622 \$\$66,669 102,286 \$\$22,338 Groupers 6,64,354 \$537,458 675,840 \$\$456,953 597,494 \$\$323,223 Herring, River 6,216,787 \$\$254,390 18,760 \$\$439 1,670,310 \$\$68,801 Kingfishes 342,605 \$110,436 310,503 \$\$69,580 153,954 \$\$29,594 Mackerel, King 768,946 \$646,543 381,616 \$\$27,429 39,851 \$\$8,126 Menhaden, Atlantic 196,920,370 \$7,139,327 254,329,990 \$\$8,059,572 192,324,170 \$\$7,498,037 Mullet, Striped 2,215,532 \$360,145 1,767,955 \$\$343,427 1,752,233 \$\$230,787 Oysters 723,099 \$\$86,584 1,695,161 \$\$21,587 498,							
Flounder, Summer13,916,867\$6,259,11016,376,919\$7,800,43710,903,165\$5,510,225Goosefish623,409\$218,598356,622\$66,669102,226\$222,338Groupers664,354\$537,458675,840\$436,653\$57,494\$232,233Herring, Thread5,467,870\$254,39018,760\$313,7796,607,153\$286,705Herring, Thread5,467,870\$254,39018,760\$4391,670,310\$68,891Kingfishes342,605\$110,436310,503\$69,580153,954\$29,534Mackerel, King768,946\$24,632381,616\$274,229171,877\$107,867Mackerel, Spanish75,306\$22,8981,271\$3,54939,861\$8,126Menhaden, Atlantic196,920,370\$7,139,327254,329,990\$8,059,572192,324,170\$7,498,037Oysters723,099\$887,958665,439\$925,964449,544\$547,783Perch, White104,803\$26,954361,102\$94,557498,493\$126,595Perch, Vellow4,658\$8837,122\$1,6781,212,182\$433,808Scalp, Bay327,780\$1,107,072133,437\$514,4191218,548\$389,161Scup000000\$0\$0\$0Seatrout, Spotted171,334\$75,216105,034\$44,97797,304\$37,356Shad, Hickory91,501\$12,68031,716\$51,6320,							
Goosefish 623.409 \$218,598 356,622 \$66,699 102.286 \$223.38 Groupers 664,354 \$537,458 675,840 \$456,953 597,494 \$323,223 Herring, River 6,218,523 \$444,327 5,119,150 \$313,779 6,607,153 \$286,705 Herring, Thread 5,467,870 \$254,390 18,760 \$439 1,670,310 \$68,891 Kingfishes 342,605 \$110,436 310,503 \$69,580 153,954 \$29,534 Mackerel, Spanish 75,306 \$29,898 12,721 \$3,549 39,851 \$8,126 Menhaden, Atlantic 196,920,370 \$7,139,327 254,329,990 \$8,059,752 192,324,170 \$7,480,37 Oysters 723,099 \$987,956 665,439 \$925,964 449,544 \$547,783 Perch, White 104,803 \$269,54 361,032 \$944,557 498,493 \$126,595 Porgies 1,751,763 \$866,848 1,695,116 \$671,878 1,212,182 \$433,808							
Groupers664,354\$537,458675,840\$456,953597,494\$323,223Herring, River6,218,523\$444,3275,119,150\$313,7796,607,153\$286,705Kingfishes342,605\$110,436310,503\$69,580153,954\$29,534Mackerel, King768,946\$646,543381,616\$274,229171,877\$107,687Mackerel, Spanish75,306\$29,89812,721\$3,54939,851\$8,126Menhaden, Atlantic196,920,370\$7,139,327254,329,901\$8,059,572192,324,170\$7,498,037Mullet, Striped2,215,532\$360,1451,767,955\$343,4271,752,233\$230,787Oysters723,099\$987,958665,439\$92,964449,544\$4547,783Perch, White104,803\$26,954361,032\$94,557498,493\$126,595Perch, Yellow4,658\$8837,122\$1,67829,894\$6,662Porgies1,751,763\$865,8481,695,116\$671,8781,212,182\$433,086Scallop, Bay327,780\$1,107,072193,437\$51,449\$343,508Shad, American199,206\$88,112278,070\$121,662402,017\$144,986Shad, Alcorv91,501\$12,68031,716\$5,16320,507\$3,790Sharks20,891\$2,267313,036\$1,69810,031\$2,103Shark, Dogfishes2,866\$4630\$0\$0\$0Sharks, Dogfi							
Herring, River6,218,523\$444,3275,119,150\$313,7796,607,153\$286,705Herring, Thread5,467,870\$254,39018,760\$4391,670,310\$68,881Kingfishes342,605\$110,436310,503\$69,580153,954\$29,534Mackerel, King768,946\$646,543381,616\$274,229177,1877\$107,687Mackerel, Spanish75,306\$29,89812,721\$3,54939,851\$8,126Menhaden, Atlantic196,920,370\$7,139,327254,329,990\$8,059,572192,324,170\$7,498,037Oysters723,099\$987,958665,439\$925,964449,544\$547,783Perch, White104,803\$26,954361,032\$94,557498,493\$126,595Perch, Yellow4,658\$8837,122\$1,6781.212,182\$433,808Scallop, Bay327,780\$1,107,072193,437\$514,419218,548\$389,161Scup0\$00\$00\$0\$0\$0Seatrout, Spotted171,334\$75,216105,034\$44,97797,304\$37,356Shad, Aireican199,206\$88,112278,070\$121,662402,017\$144,986Shad, Gizzard1,312,093\$39,372384,146\$11,52749,168\$1,058Shad, Hickory91,501\$12,66031,716\$5,16320,507\$3,790Sharks20,894\$2,67313,036\$1,69810,031\$2,103<				•			
Herring, Thread5,467,870\$254,39018,760\$4391,670,310\$68,891Kingfishes342,605\$110,436310,503\$69,5801153,954\$29,534Mackerel, King768,946\$646,543381,616\$274,229171,877\$107,687Mackerel, Spanish75,306\$29,89812,721\$3,54939,851\$8,126Menhaden, Atlantic196,920,370\$7,139,327254,329,990\$8,059,572192,324,170\$7,498,037Mullet, Striped2,215,532\$30,1451,767,955\$343,4271,752,233\$230,787Oysters723,099\$987,958666,439\$925,964449,544\$547,783Perch, White104,803\$26,954361,032\$94,557498,493\$126,595Perch, Yellow4,658\$8837,122\$1,6781,212,182\$43,808Scallop, Bay327,780\$1,107,072193,437\$514,419218,548\$389,161Scup0\$00\$00\$0\$0\$0Seatrout, Spotted171,334\$75,216105,034\$44,97797,304\$37,356Shad, American199,206\$88,112278,070\$12,662402,017\$144,986Shad, Gizzard1,312,093\$39,372384,146\$11,52749,168\$1,058Sharks20,891\$2,67313,036\$1,69810,031\$2,103Sharks20,891\$2,67313,036\$1,69810,031\$2,103Sha							
Kingfishes342,605\$110,436310,503\$69,580153,954\$29,534Mackerel, King768,946\$646,543381,616\$274,229171,877\$107,887Mackerel, Spanish75,306\$29,89812,721\$3,54939,851\$8,126Menhaden, Atlantic196,920,370\$7,139,327254,329,909\$8,059,572192,324,170\$7,498,037Mullet, Striped2,215,532\$360,1451,767,955\$343,4271,752,233\$230,787Oysters723,099\$987,958666,439\$295,964449,544\$547,783Perch, White104,803\$26,954361,032\$94,557498,493\$12,6595Perch, Yellow4,668\$8837,122\$1,67829,84\$6,862Porgies1,751,763\$865,8481,695,116\$671,8781,212,182\$433,808Scallop, Bay327,780\$1,107,072193,437\$514,419218,548\$389,161Scup0\$0\$0\$0\$0\$0\$0\$0Seatout, Spotted171,334\$75,216105,034\$44,97797,304\$37,356Shad, American199,206\$88,112278,070\$121,662402,017\$144,986Shad, Hickory91,501\$12,68031,716\$5,16320,507\$3,790Sharks, Dogfishes2,866\$4630\$00\$0Sharks, Dogfishes2,866\$4630\$0\$0\$0Shrimp, Pink0 <td< td=""><td>Herring, River</td><td></td><td></td><td></td><td></td><td></td><td></td></td<>	Herring, River						
Mackerel, King768,946\$646,543381,616\$274,229171,877\$107,687Mackerel, Spanish75,306\$29,89812,721\$3,54939,851\$8,126Menhaden, Atlantic196,920,370\$7,139,327254,329,990\$8,059,572192,324,170\$7,498,037Mullet, Striped2,215,552\$330,1451,767,955\$343,4271,752,233\$230,787Oysters723,099\$987,958665,439\$925,964449,544\$547,783Perch, White104,803\$26,954361,032\$94,557498,493\$126,595Perch, Yellow4,658\$8837,122\$1,67829,894\$6,862Porgies1,751,763\$865,8481,695,116\$671,8781,21,182\$433,808Scalop, Bay327,780\$1,107,072193,437\$514,419218,548\$389,161Scup0\$0\$0\$0\$0\$0\$0Seatrout, Spotted171,334\$75,216105,034\$44,97797,304\$37,356Shad, American199,206\$88,112278,070\$121,662402,017\$144,986Sharks20,891\$2,67313,036\$1,69810,031\$2,103Sharks, Dogfishes2,866\$4630\$0\$0\$0Sharks, Dogfishes2,866\$4630\$0\$0\$0Shrimp, Unclassified9,823,909\$17,184,9944,941,240\$9,78,9172,960,762\$3,883,836Shrimp, White0<		5,467,870				1,670,310	
Mackerel, Spanish75,306\$29,89812,721\$3,54939,851\$8,126Menhaden, Atlantic196,920,370\$7,139,327254,329,990\$8,059,572192,324,170\$7,498,037Mullet, Striped2,215,532\$360,1451,767,955\$343,4271,752,233\$230,787Oysters723,099\$987,958665,439\$925,964449,544\$547,783Perch, White104,803\$26,954361,032\$94,557498,493\$126,595Perch, Yellow4,658\$8837,122\$1,67829,894\$6,862Porgies1,751,763\$865,8481,695,116\$671,8781,21,2182\$433,808Scallop, Bay327,780\$1,107,072193,437\$514,419218,548\$389,161Scup0\$0\$0\$0\$0\$0\$0Seatrout, Spotted171,334\$75,216105,034\$44,97797,304\$37,356Shad, American199,206\$88,112278,070\$121,662402,017\$144,986Shad, Gizzard1,312,093\$39,372384,146\$11,52749,168\$1,053Sharks20,891\$2,67313,036\$1,69810,031\$2,103Sharks, Dogfishes2,866\$46300\$0\$0Sharks, Dogfishes2,866\$4630\$0\$0\$0Shrimp, Pink0\$0\$0\$0\$0\$0\$0Shrimp, White0\$0\$0\$0\$0 <td>Kingfishes</td> <td>342,605</td> <td></td> <td>310,503</td> <td>\$69,580</td> <td>153,954</td> <td>\$29,534</td>	Kingfishes	342,605		310,503	\$69,580	153,954	\$29,534
Menhaden, Atlantic196,920,370\$7,139,327254,329,990\$8,059,572192,324,170\$7,498,037Mullet, Striped2,215,532\$360,1451,767,955\$343,4271,752,233\$230,787Oysters723,099\$987,958665,439\$925,964449,544\$547,783Perch, White104,803\$26,954361,032\$94,557498,493\$126,595Perch, Yellow4,658\$8837,122\$1,67829,894\$6,862Porgies1,751,763\$865,8481,695,116\$671,8781,212,182\$433,808Scallop, Bay327,780\$1,107,072193,437\$514,419218,548\$389,161Scup0\$00\$0\$0\$0\$0\$0Seatrout, Spotted171,334\$75,216105,034\$44,97797,304\$37,356Shad, American199,206\$88,112278,070\$121,662402,017\$144,986Shad, Gizzard1,312,093\$39,372384,146\$11,52749,168\$1,058Shad, Hickory91,501\$12,68031,716\$5,16320,507\$3,790Sharks2,0891\$2,67313,036\$1,69810,031\$2,103Sharks, Dogfishes2,866\$4630\$0\$0\$0Shrimp, Pink0\$0\$0\$0\$0\$0Shrimp, Pink0\$0\$0\$0\$0\$0Shrimp, Pink0\$0\$0\$0\$0\$0 </td <td>Mackerel, King</td> <td>768,946</td> <td>\$646,543</td> <td>381,616</td> <td>\$274,229</td> <td>171,877</td> <td>\$107,687</td>	Mackerel, King	768,946	\$646,543	381,616	\$274,229	171,877	\$107,687
Mullet, Striped2,215,532\$360,1451,767,955\$343,4271,752,233\$230,787Oysters723,099\$987,958665,439\$925,964449,544\$547,783Perch, White104,803\$26,954361,032\$94,557498,493\$126,595Perch, Yellow4,658\$8837,122\$1,67829,894\$6,862Porgies1,751,763\$865,8481,695,116\$671,8781,212,182\$433,808Scallop, Bay327,780\$1,107,072193,437\$514,419218,548\$389,161Scup0\$0\$0\$0\$0\$0Seatrout, Spotted171,334\$75,216105,034\$44,97797,304\$37,356Shad, American199,206\$88,112278,070\$121,662402,017\$144,986Shad, Gizzard1,312,093\$39,372384,146\$11,52749,168\$1,058Shad, Hickory91,501\$12,68031,716\$5,16320,507\$3,790Sharks, Dogfishes2,866\$4630\$0\$0\$0Shellish, Other1,320,268\$3,116,0162,432,885\$5,229,2812,185,594\$4,543,435Shrimp, Brown0\$00\$0\$0\$0\$0\$0Shrimp, Pink0\$00\$0\$0\$0\$0Shrimp, White0\$0\$0\$0\$0\$0\$0Snappers422,374\$727,478332,062\$526,627174,74	Mackerel, Spanish	75,306	\$29,898	12,721	\$3,549	39,851	\$8,126
Oysters723,099\$987,958665,439\$925,964449,544\$547,783Perch, White104,803\$26,954361,032\$\$4,557498,493\$126,595Perch, Yellow4,658\$8837,122\$1,67829,894\$6,662Porgies1,751,763\$865,8481,695,116\$671,8781,212,182\$433,808Scallop, Bay327,780\$1,107,072193,437\$514,419218,548\$389,161Scup0\$00\$00\$0\$0Seatrout, Spotted171,334\$75,216105,034\$44,97797,304\$37,356Shad, American199,206\$88,112278,070\$121,662402,017\$144,986Shad, Gizzard1,312,093\$39,372384,146\$11,52749,168\$1,058Shad, Hickory91,501\$12,68031,716\$5,16320,507\$3,790Sharks20,891\$2,67313,036\$1,69810,031\$2,103Sharks, Dogfishes2,866\$4630\$0\$0\$0Shrimp, Brown0\$0\$0\$0\$0\$0\$0Shrimp, Pink0\$00\$0\$0\$0\$0Shapper, Hog0\$0\$0\$0\$0\$0\$0Snapper, Hog0\$0\$0\$0\$0\$0\$0Snapper, Hog0\$0\$1,430,0174,878,437\$627,225Spot7,100,53\$1,493,437 <td< td=""><td>Menhaden, Atlantic</td><td>196,920,370</td><td>\$7,139,327</td><td>254,329,990</td><td>\$8,059,572</td><td>192,324,170</td><td>\$7,498,037</td></td<>	Menhaden, Atlantic	196,920,370	\$7,139,327	254,329,990	\$8,059,572	192,324,170	\$7,498,037
Perch, White104,803\$26,954361,032\$94,557498,493\$126,595Perch, Yellow4,658\$8837,122\$1,67829,894\$6,662Porgies1,751,763\$865,8481,695,116\$671,8781,212,182\$433,808Scallop, Bay327,780\$1,107,072193,437\$514,419218,548\$389,161Scup0\$00\$0\$0\$0\$0\$0Seatrout, Spotted171,334\$75,216105,034\$44,97797,304\$37,356Shad, American199,206\$88,112278,070\$121,662402,017\$144,986Shad, Gizzard1,312,093\$39,372384,146\$11,52749,168\$1,058Shad, Hickory91,501\$12,66331,716\$5,16320,507\$3,790Sharks, Dogfishes2,866\$4630\$0\$0\$0Shelfish, Other1,320,268\$3,116,0162,432,885\$5,229,2812,185,594\$4,534,435Shrimp, Brown0\$00\$0\$0\$0\$0\$0Shrimp, Pink0\$00\$0\$0\$0\$0\$0Shaper, Hog0\$0104\$760\$0\$0Shrimp, Holt0\$0104\$76\$0\$0\$0Shrimp, Pink0\$0104\$760\$0\$0Shapper, Hog0\$0104\$76\$0\$0\$0S	Mullet, Striped	2,215,532	\$360,145	1,767,955	\$343,427	1,752,233	\$230,787
Perch, Yellow4,658\$8837,122\$1,67829,894\$6,662Porgies1,751,763\$865,8481,695,116\$671,8781,212,182\$433,808Scallop, Bay327,780\$1,107,072193,437\$514,419218,548\$389,161Scup0\$0\$0\$0\$0\$0\$0Seatrout, Spotted171,334\$75,216105,034\$44,97797,304\$37,356Shad, American199,206\$88,112278,070\$121,662402,017\$144,986Shad, Gizzard1,312,093\$39,372384,146\$11,52749,168\$1,058Shad, Hickory91,501\$12,68031,716\$5,16320,507\$3,790Sharks20,891\$2,67313,036\$1,69810,031\$2,103Sharks, Dogfishes2,866\$4630\$00\$0Shellfish, Other1,320,268\$3,116,0162,432,885\$5,229,2812,185,594\$4,534,435Shrimp, Brown0\$0\$0\$0\$0\$0\$0Shrimp, Pink0\$0\$0\$0\$0\$0\$0Shaper, Hog0\$0\$0\$0\$0\$0\$0Snappers422,374\$727,478332,062\$526,27174,742\$230,361Spadefish295\$2071,200\$252152\$27Spot7,100,053\$1,493,4377,303,405\$1,430,0174,878,437\$627,25Swordfi	Oysters	723,099	\$987,958	665,439	\$925,964	449,544	\$547,783
Perch, Yellow4,658\$8837,122\$1,67829,894\$6,662Porgies1,751,763\$865,8481,695,116\$671,8781,212,182\$433,808Scallop, Bay327,780\$1,107,072193,437\$514,419218,548\$389,161Scup0\$0\$0\$0\$0\$0\$0Seatrout, Spotted171,334\$75,216105,034\$44,97797,304\$37,356Shad, American199,206\$88,112278,070\$121,662402,017\$144,986Shad, Gizzard1,312,093\$39,372384,146\$11,52749,168\$1,058Shad, Hickory91,501\$12,68031,716\$5,16320,507\$3,790Sharks20,891\$2,67313,036\$1,69810,031\$2,103Sharks, Dogfishes2,866\$4630\$00\$0Shellfish, Other1,320,268\$3,116,0162,432,885\$5,229,2812,185,594\$4,534,435Shrimp, Brown0\$0\$0\$0\$0\$0\$0Shrimp, Pink0\$0\$0\$0\$0\$0\$0Shaper, Hog0\$0\$0\$0\$0\$0\$0Snappers422,374\$727,478332,062\$526,27174,742\$230,361Spadefish295\$2071,200\$252152\$27Spot7,100,053\$1,493,4377,303,405\$1,430,0174,878,437\$627,25Swordfi	Perch, White	104,803	\$26,954	361,032	\$94,557	498,493	\$126,595
Porgies1,751,763\$865,8481,695,116\$671,8781,212,182\$433,808Scallop, Bay327,780\$1,107,072193,437\$514,419218,548\$389,161Scup0\$00\$00\$0\$0Seatrout, Spotted171,334\$75,216105,034\$44,97797,304\$37,356Shad, American199,206\$88,112278,070\$121,662402,017\$44,986Shad, Gizzard1,312,093\$39,372384,146\$11,52749,168\$1,058Shad, Hickory91,501\$12,66031,716\$5,16320,507\$3,790Sharks20,891\$2,67313,036\$1,69810,031\$2,103Sharks, Dogfishes2,866\$4630\$0\$0\$0Shrimp, Brown0\$00\$0\$0\$0Shrimp, Pink0\$00\$0\$0\$0Shrimp, White0\$00\$0\$0\$0Snapper, Hog0\$0104\$760\$0Snappers422,374\$727,478332,062\$526,627174,742\$230,361Spadefish295\$2071,200\$252152\$277Spot7,100,053\$1,493,4377,303,405\$1,430,0174,878,437\$627,225Swordfish316,576\$455,2430\$0\$0\$0Spadefish29,573\$6,8309,087\$2,6793,446\$644 <td>Perch, Yellow</td> <td>4,658</td> <td>\$883</td> <td>7,122</td> <td></td> <td>29,894</td> <td>\$6,862</td>	Perch, Yellow	4,658	\$883	7,122		29,894	\$6,862
Scallop, Bay327,780\$1,107,072193,437\$514,419218,548\$389,161Scup0\$0\$0\$0\$0\$0Seatrout, Spotted171,334\$75,216105,034\$44,97797,304\$37,356Shad, American199,206\$88,112278,070\$121,662402,017\$144,986Shad, Gizzard1,312,093\$39,372384,146\$11,52749,168\$1,058Shad, Hickory91,501\$12,68031,716\$5,16320,507\$3,790Sharks, Dogfishes2,866\$4630\$0\$0\$0Shellfish, Other1,320,268\$3,116,0162,432,885\$5,229,2812,185,594\$4,534,435Shrimp, Brown0\$00\$0\$0\$0\$0\$0Shrimp, Unclassified9,823,490\$17,184,9944,941,240\$9,728,9172,960,762\$3,883,836Shrimp, White0\$0104\$760\$0\$0Snappers422,374\$727,478332,062\$526,627174,742\$230,361Spadefish295\$2071,200\$252152\$27Spot7,100,053\$1,493,4377,303,405\$1,430,0174,878,437\$627,225Swordfish316,576\$455,2430\$0\$0\$0Spadefish29,573\$6,8309,087\$2,6793,446\$664,88Tilefishes24,708\$8,90720,241\$5,18050,487\$13,23		1,751,763	\$865,848				
Scup0\$0\$0\$0\$0\$0Seatrout, Spotted171,334\$75,216105,034\$44,97797,304\$37,356Shad, American199,206\$88,112278,070\$121,662402,017\$144,986Shad, Gizzard1,312,093\$39,372384,146\$11,52749,168\$1,058Shad, Hickory91,501\$12,68031,716\$5,16320,507\$3,790Sharks20,891\$2,67313,036\$1,69810,031\$2,103Sharks, Dogfishes2,866\$4630\$00\$0Shellfish, Other1,320,268\$3,116,0162,432\$5,229,2812,185,594\$4,534,435Shrimp, Brown0\$00\$00\$0\$0Shrimp, Unclassified9,823,490\$17,184,9944,941,240\$9,728,9172,960,762\$3,883,836Shrimp, White0\$00\$0\$0\$0\$0Snapper, Hog0\$0104\$760\$0Spadefish295\$2071,200\$252152\$277Spot7,100,053\$1,493,4377,303,405\$1,430,0174,878,437\$627,225Swordfish316,576\$455,2430\$0\$439,306\$668,688Tilefishes24,708\$8,90720,241\$5,18050,487\$13,236Tiggerfish29,573\$6,8309,087\$2,6793,446\$644Tunas116,024\$24,7	•						
Seatrout, Spotted171,334\$75,216105,034\$44,97797,304\$37,356Shad, American199,206\$88,112278,070\$121,662402,017\$144,986Shad, Gizzard1,312,093\$39,372384,146\$11,52749,168\$1,058Shad, Hickory91,501\$12,68031,716\$5,16320,507\$3,790Sharks20,891\$2,67313,036\$1,69810,031\$2,103Sharks, Dogfishes2,866\$4630\$00\$0Shellfish, Other1,320,268\$3,116,0162,432,885\$5,229,2812,185,594\$4,534,435Shrimp, Brown0\$00\$00\$0\$0Shrimp, Pink0\$00\$0\$0\$0Shapper, Hog0\$00\$0\$0\$0Snappers422,374\$727,478332,062\$526,627174,742\$230,361Spadefish295\$2071,200\$252152\$27Spot7,100,053\$1,493,4377,303,405\$1,430,0174,878,437\$627,225Swordfish316,576\$455,2430\$0\$0\$0Triggerfish29,573\$6,8309,087\$2,6793,446\$644Tunas116,024\$24,77424,945\$16,4306,275\$1,952Wahoo2,327\$1,5151,092\$5412,359\$849							
Shad, American199,206\$88,112278,070\$121,662402,017\$144,986Shad, Gizzard1,312,093\$39,372384,146\$11,52749,168\$1,058Shad, Hickory91,501\$12,68031,716\$5,16320,507\$3,790Sharks20,891\$2,67313,036\$1,69810,031\$2,103Sharks, Dogfishes2,866\$4630\$00\$0Shellfish, Other1,320,268\$3,116,0162,432,885\$5,229,2812,185,594\$4,534,435Shrimp, Brown0\$00\$00\$0\$0Shrimp, Pink0\$00\$0\$0\$0Shrimp, White0\$00\$0\$0\$0Snapper, Hog0\$0104\$760\$0Snappers422,374\$727,478332,062\$526,627174,742\$230,361Spadefish295\$2071,200\$252152\$277Spot7,100,53\$1,493,4377,303,405\$1,430,0174,878,437\$627,225Swordfish316,576\$455,2430\$0\$0\$0,439,306\$668,688Tilefishes24,708\$8,90720,241\$5,18050,487\$13,236Triggerfish29,573\$6,8309,087\$2,6793,446\$644Tunas116,024\$24,77424,945\$16,4306,275\$1,952Wahoo2,327\$1,5151,092\$541<	-						
Shad, Gizzard1,312,093\$39,372384,146\$11,52749,168\$1,058Shad, Hickory91,501\$12,68031,716\$5,16320,507\$3,790Sharks20,891\$2,67313,036\$1,69810,031\$2,103Sharks, Dogfishes2,866\$4630\$0\$0Shellfish, Other1,320,268\$3,116,0162,432,885\$5,229,2812,185,594\$4,534,435Shrimp, Brown0\$00\$0\$0\$0\$0Shrimp, Pink0\$00\$0\$0\$0Shrimp, Unclassified9,823,490\$17,184,9944,941,240\$9,728,9172,960,762\$3,883,836Shrimp, White0\$00\$0\$0\$0\$0\$0Snapper, Hog0\$0104\$760\$0\$0Snappers422,374\$727,478332,062\$526,627174,742\$230,361Spadefish295\$2071,200\$252152\$27Spot7,100,053\$1,493,4377,303,405\$1,430,0174,878,437\$627,225Swordfish316,576\$455,2430\$0\$0\$0Triggerfish29,573\$6,8309,087\$2,6793,446\$644Tunas116,024\$24,77424,945\$16,4306,275\$1,952Wahoo2,327\$1,5151,092\$5412,359\$849	-						
Shad, Hickory91,501\$12,68031,716\$5,16320,507\$3,790Sharks20,891\$2,67313,036\$1,69810,031\$2,103Sharks, Dogfishes2,866\$4630\$00\$0Shellfish, Other1,320,268\$3,116,0162,432,885\$5,229,2812,185,594\$4,534,435Shrimp, Brown0\$00\$00\$0\$0Shrimp, Pink0\$00\$0\$0\$0Shrimp, Unclassified9,823,490\$17,184,9944,941,240\$9,728,9172,960,762\$3,883,836Shrimp, White0\$00\$0\$0\$0\$0Snapper, Hog0\$0104\$760\$0Snappers422,374\$727,478332,062\$526,627174,742\$230,361Spadefish295\$2071,200\$252152\$27Spot7,100,053\$1,493,4377,303,405\$1,430,0174,878,437\$627,225Swordfish316,576\$455,2430\$0\$0\$0Trigerfish29,573\$6,8309,087\$2,6793,446\$644Tunas116,024\$24,77424,945\$16,4306,275\$1,952Wahoo2,327\$1,5151,092\$5412,359\$849							
Sharks20,891\$2,67313,036\$1,69810,031\$2,103Sharks, Dogfishes2,866\$4630\$0\$0Shellfish, Other1,320,268\$3,116,0162,432,885\$5,229,2812,185,594\$4,534,435Shrimp, Brown0\$00\$0\$0\$0\$0Shrimp, Pink0\$0\$0\$0\$0\$0Shrimp, Unclassified9,823,490\$17,184,9944,941,240\$9,728,9172,960,762\$3,883,836Shrimp, White0\$0\$0\$0\$0\$0\$0\$0Snapper, Hog0\$0104\$760\$0\$0Snappers422,374\$727,478332,062\$526,627174,742\$230,361Spadefish295\$2071,200\$252152\$27Spot7,100,053\$1,493,4377,303,405\$1,430,0174,878,437\$627,225Swordfish316,576\$455,2430\$0\$0,487\$13,236Triggerfish29,573\$6,8309,087\$2,6793,446\$644Tunas116,024\$24,77424,945\$16,4306,275\$1,952Wahoo2,327\$1,5151,092\$5412,359\$849							
Sharks, Dogfishes2,866\$4630\$0\$0Shellfish, Other1,320,268\$3,116,0162,432,885\$5,229,2812,185,594\$4,534,435Shrimp, Brown0\$00\$0\$0\$0\$0Shrimp, Pink0\$00\$0\$0\$0Shrimp, Unclassified9,823,490\$17,184,9944,941,240\$9,728,9172,960,762\$3,883,836Shrimp, White0\$0\$0\$0\$0\$0\$0Snapper, Hog0\$0104\$760\$0Snappers422,374\$727,478332,062\$526,627174,742\$230,361Spadefish295\$2071,200\$252152\$277Spot7,100,053\$1,493,4377,303,405\$1,430,0174,878,437\$627,225Swordfish316,576\$455,2430\$0\$0,487\$13,236Triggerfish29,573\$6,8309,087\$2,6793,446\$644Tunas116,024\$24,77424,945\$16,4306,275\$1,952Wahoo2,327\$1,5151,092\$5412,359\$849							
Shellfish, Other1,320,268\$3,116,0162,432,885\$5,229,2812,185,594\$4,534,435Shrimp, Brown0\$00\$00\$0Shrimp, Pink0\$00\$0\$0\$0Shrimp, Unclassified9,823,490\$17,184,9944,941,240\$9,728,9172,960,762\$3,883,836Shrimp, White0\$00\$00\$0\$0Snapper, Hog0\$0104\$760\$0Snappers422,374\$727,478332,062\$526,627174,742\$230,361Spadefish295\$2071,200\$252152\$27Spot7,100,053\$1,493,4377,303,405\$1,430,0174,878,437\$627,225Swordfish316,576\$455,2430\$0\$0\$13,236Tilefishes24,708\$8,90720,241\$5,18050,487\$13,236Triggerfish29,573\$6,8309,087\$2,6793,446\$644Tunas116,024\$24,77424,945\$16,4306,275\$1,952Wahoo2,327\$1,5151,092\$5412,359\$849							
Shrimp, Brown0\$0\$0\$0\$0Shrimp, Pink0\$0\$0\$0\$0Shrimp, Unclassified9,823,490\$17,184,9944,941,240\$9,728,9172,960,762\$3,883,836Shrimp, White0\$00\$0\$0\$0\$0Snapper, Hog0\$0104\$760\$0Snappers422,374\$727,478332,062\$526,627174,742\$230,361Spadefish295\$2071,200\$252152\$27Spot7,100,053\$1,493,4377,303,405\$1,430,0174,878,437\$627,225Swordfish316,576\$455,2430\$0\$0\$13,236Tilefishes24,708\$8,90720,241\$5,18050,487\$13,236Triggerfish29,573\$6,8309,087\$2,6793,446\$644Tunas116,024\$24,77424,945\$16,4306,275\$1,952Wahoo2,327\$1,5151,092\$5412,359\$849							
Shrimp, Pink0\$0\$0\$0\$0Shrimp, Unclassified9,823,490\$17,184,9944,941,240\$9,728,9172,960,762\$3,883,836Shrimp, White0\$00\$00\$0Snapper, Hog0\$0104\$760\$0Snappers422,374\$727,478332,062\$526,627174,742\$230,361Spadefish295\$2071,200\$252152\$27Spot7,100,053\$1,493,4377,303,405\$1,430,0174,878,437\$627,225Swordfish316,576\$455,2430\$0\$0\$13,236Tilefishes24,708\$8,90720,241\$5,18050,487\$13,236Triggerfish29,573\$6,8309,087\$2,6793,446\$644Tunas116,024\$24,77424,945\$16,4306,275\$1,952Wahoo2,327\$1,5151,092\$5412,359\$849							
Shrimp, Unclassified9,823,490\$17,184,9944,941,240\$9,728,9172,960,762\$3,883,836Shrimp, White0\$00\$00\$0Snapper, Hog0\$0104\$760\$0Snappers422,374\$727,478332,062\$526,627174,742\$230,361Spadefish295\$2071,200\$252152\$27Spot7,100,053\$1,493,4377,303,405\$1,430,0174,878,437\$627,225Swordfish316,576\$455,2430\$0439,306\$668,688Tilefishes24,708\$8,90720,241\$5,18050,487\$13,236Triggerfish29,573\$6,8309,087\$2,6793,446\$644Tunas116,024\$24,77424,945\$16,4306,275\$1,952Wahoo2,327\$1,5151,092\$5412,359\$849	• •						
Shrimp, White0\$0\$0\$0\$0Snapper, Hog0\$0\$0\$0\$0Snappers422,374\$727,478332,062\$526,627174,742\$230,361Spadefish295\$2071,200\$252152\$27Spot7,100,053\$1,493,4377,303,405\$1,430,0174,878,437\$627,225Swordfish316,576\$455,2430\$0439,306\$668,688Tilefishes24,708\$8,90720,241\$5,18050,487\$13,236Triggerfish29,573\$6,8309,087\$2,6793,446\$644Tunas116,024\$24,77424,945\$16,4306,275\$1,952Wahoo2,327\$1,5151,092\$5412,359\$849	-						
Snapper, Hog0\$0104\$760\$0Snappers422,374\$727,478332,062\$526,627174,742\$230,361Spadefish295\$2071,200\$252152\$27Spot7,100,053\$1,493,4377,303,405\$1,430,0174,878,437\$627,225Swordfish316,576\$455,2430\$0\$0439,306\$668,688Tilefishes24,708\$8,90720,241\$5,18050,487\$13,236Triggerfish29,573\$6,8309,087\$2,6793,446\$644Tunas116,024\$24,77424,945\$16,4306,275\$1,952Wahoo2,327\$1,5151,092\$5412,359\$849	-						
Snappers422,374\$727,478332,062\$526,627174,742\$230,361Spadefish295\$2071,200\$252152\$27Spot7,100,053\$1,493,4377,303,405\$1,430,0174,878,437\$627,225Swordfish316,576\$455,2430\$0439,306\$668,688Tilefishes24,708\$8,90720,241\$5,18050,487\$13,236Triggerfish29,573\$6,8309,087\$2,6793,446\$644Tunas116,024\$24,77424,945\$16,4306,275\$1,952Wahoo2,327\$1,5151,092\$5412,359\$849							
Spadefish295\$2071,200\$252152\$27Spot7,100,053\$1,493,4377,303,405\$1,430,0174,878,437\$627,225Swordfish316,576\$455,2430\$0\$0439,306\$668,688Tilefishes24,708\$8,90720,241\$5,18050,487\$13,236Triggerfish29,573\$6,8309,087\$2,6793,446\$644Tunas116,024\$24,77424,945\$16,4306,275\$1,952Wahoo2,327\$1,5151,092\$5412,359\$849							
Spot7,100,053\$1,493,4377,303,405\$1,430,0174,878,437\$627,225Swordfish316,576\$455,2430\$0\$0439,306\$668,688Tilefishes24,708\$8,90720,241\$5,18050,487\$13,236Triggerfish29,573\$6,8309,087\$2,6793,446\$644Tunas116,024\$24,77424,945\$16,4306,275\$1,952Wahoo2,327\$1,5151,092\$5412,359\$849							
Swordfish316,576\$455,2430\$0439,306\$668,688Tilefishes24,708\$8,90720,241\$5,18050,487\$13,236Triggerfish29,573\$6,8309,087\$2,6793,446\$644Tunas116,024\$24,77424,945\$16,4306,275\$1,952Wahoo2,327\$1,5151,092\$5412,359\$849	-						
Tilefishes24,708\$8,90720,241\$5,18050,487\$13,236Triggerfish29,573\$6,8309,087\$2,6793,446\$644Tunas116,024\$24,77424,945\$16,4306,275\$1,952Wahoo2,327\$1,5151,092\$5412,359\$849	•						
Triggerfish29,573\$6,8309,087\$2,6793,446\$644Tunas116,024\$24,77424,945\$16,4306,275\$1,952Wahoo2,327\$1,5151,092\$5412,359\$849							
Tunas116,024\$24,77424,945\$16,4306,275\$1,952Wahoo2,327\$1,5151,092\$5412,359\$849							
Wahoo2,327\$1,5151,092\$5412,359\$849							
Weaktish20,343,952\$3,783,92314,759,197\$2,940,31910,849,313\$1,967,925							
	Weakfish	20,343,952	\$3,783,923	14,759,197	\$2,940,319	10,849,313	\$1,967,925

Table II.3	Commercial landings of select species of finfish and shellfish (continued).

	197	7	197	′ 6	197	' 5
Species	Pounds	Value	Pounds	Value	Pounds	Value
Amberjack	0	\$0	0	\$0	0	\$0
Bass, Sea	1,464,668	\$629,009	573,338	\$292,174	1,147,761	\$447,012
Bass, Striped	571,651	\$405,263	1,038,154	\$522,637	1,303,197	\$629,928
Blue Crabs, Hard	12,220,812	\$2,148,346	11,731,946	\$2,405,635	11,072,059	\$1,454,456
Blue Crabs, Peeler	0	\$0	0	\$0	0	\$0
Blue Crabs, Soft	0	\$0	0	\$0	0	\$0
Blue Crabs, Soft and Peeler	15,974	\$17,000	20,065	\$26,549	20,234	\$16,996
Bluefish	2,331,446	\$218,663	1,356,036	\$128,325	1,975,169	\$165,658
Catfishes	2,073,054	\$424,091	1,538,124	\$303,691	1,686,647	\$279,711
Clams, Hard	739,066	\$1,068,880	306,179	\$258,163	285,089	\$226,087
Croaker, Atlantic	18,994,577	\$2,076,370	15,037,793	\$1,577,235	10,251,515	\$904,219
Dolphinfish	0	\$0	0	\$0	0	\$0
Drum, Red	19,637	\$2,673	168,259	\$21,700	214,236	\$21,537
Eel, American	258,296	\$112,227	510,083	\$234,422	237,684	\$84,156
Finfish, Other	484,478	\$57,468	665,877	\$73,680	631,790	\$62,540
Flounder, Southern	704,212	\$318,829	1,706,267	\$622,423	1,730,809	\$580,701
Flounder, Summer	10,432,882	\$4,679,311	9,745,926	\$3,431,147	9,778,824	\$2,965,889
Goosefish	1,607	\$81	0	\$0	0	\$0
Groupers	29,378	\$15,753	11,833	\$6,575	44,894	\$21,842
Herring, River	8,523,813	\$421,603	6,401,360	\$336,750	5,952,067	\$215,501
Herring, Thread	4,891,000	\$180,164	11,006,760	\$478,308	6,842,040	\$222,374
Kingfishes	204,603	\$33,926	123,896	\$20,173	212,530	\$31,635
Mackerel, King	244,771	\$125,978	156,405	\$108,822	100,001	\$60,122
Mackerel, Spanish	46,223	\$7,072	30,585	\$4,514	48,696	\$6,823
Menhaden, Atlantic	158,119,330	\$4,369,012	134,902,490	\$4,534,354	153,805,201	\$3,258,977
Mullet, Striped	1,834,935	\$193,291	2,071,741	\$208,208	1,952,748	\$204,083
Oysters	365,714	\$353,581	333,315	\$292,058	424,831	\$329,794
Perch, White	268,489	\$38,106	183,625	\$29,596	288,597	\$51,891
Perch, Yellow	36,819	\$5,579	11,248	\$1,784	2,806	\$448
Porgies	136,392	\$48,677	215,574	\$71,484	149,498	\$47,952
Scallop, Bay	412,476	\$711,311	248,468	\$194,457	134,752	\$104,622
Scup	0	\$0	0	\$0	0	\$0
Seatrout, Spotted	323,408	\$106,695	637,326	\$219,007	632,603	\$207,963
Shad, American	121,022	\$54,764	167,190	\$65,227	241,240	\$82,815
Shad, Gizzard	219,789	\$2,200	343,682	\$7,397	189,205	\$3,636
Shad, Hickory	22,109	\$1,755	18,716	\$1,797	29,202	\$2,485
Sharks	0	\$0	0	\$0	0	φ2,400 \$0
Sharks, Dogfishes	0	\$0	0	\$0	0	\$0
Shellfish, Other	530,788	\$757,009	1,170,561	\$1,447,762	85,531	\$11,353
Shrimp, Brown	0	\$00, 107¢ \$0	0	\$0	00,001	\$0
•	0	\$0 \$0	0	\$0 \$0	0	\$0 \$0
Shrimp, Pink Shrimp, Unclassified	5,600,329	\$7,239,080	6,642,713	\$8,171,394	5,163,610	\$5,053,944
Shrimp, White	0	\$0 \$0	0,042,713	\$0,171,394 \$0	0	\$0,000,944
-	0	\$0 \$0	0	\$0 \$0	0	\$0 \$0
Snapper, Hog	27,465	\$33,171	5,229	\$4,305	32,781	\$26,073
Snappers	3,036	\$33,171	7,488	\$424	8,962	\$389
Spadefish Spot	3,805,126	\$468,675	2,674,161	\$348,153	8,299,854	\$860,993
Spot Swordfish			2,074,101	\$346,155		3000,993 \$0
Swordfish	0	\$0 \$0	0	\$0 \$0	0	\$0 \$0
Tilefishes			0		0	
Triggerfish	0	\$0 \$0		\$0 \$260		\$0 \$125
Tunas	0	\$0 \$0	1,300	\$260	1,352	\$135
Wahoo	0	\$0 \$1 049 664	0 712 522	\$0 \$058.604	0	\$0 \$0 7 0 2 7
Weakfish	8,671,210	\$1,048,664	8,713,522 Finfish Other" a	\$958,694	6,725,476	\$807,937

	197	· A	197	/3	197	2
Species	Pounds	- Value	Pounds	Value	Pounds	Value
Amberjack	0	\$0	0	\$0	0	\$0
Bass, Sea	1,316,746	\$523,374	683,702	\$227,159	635,210	\$204,518
Bass, Striped	1,016,191	\$393,187	1,751,936	\$591,811	1,261,060	\$358,312
Blue Crabs, Hard	13,163,411	\$1,373,499	11,963,252	\$1,536,873	13,479,254	\$1,345,159
Blue Crabs, Peeler	0	\$0 \$0	0	\$0 \$0	0	\$0
Blue Crabs, Soft	0	\$0 \$0	0	\$0 \$0	0	\$0 \$0
Blue Crabs, Soft and Peeler	33,439	\$23,130	45,280	\$27,762	49,809	\$29,186
	2,182,973	\$186,574	2,008,046	\$152,320	1,167,721	\$98,854
Bluefish		\$288,240			2,398,012	\$333,753
Catfishes	1,793,904		1,957,475	\$286,525		
Clams, Hard	287,675	\$321,983	379,573	\$294,098	274,153	\$162,655
Croaker, Atlantic	6,082,108	\$600,375	4,323,979	\$372,198	4,108,859	\$227,052
Dolphinfish	0	\$0	0	\$0	0	\$0
Drum, Red	142,437	\$15,781	70,264	\$7,775	42,919	\$5,228
Eel, American	451,956	\$187,997	133,506	\$55,772	77,389	\$12,177
Finfish, Other	418,092	\$50,198	376,246	\$41,446	600,508	\$70,720
Flounder, Southern	1,617,306	\$434,365	904,700	\$309,569	785,348	\$277,446
Flounder, Summer	10,195,618	\$2,407,504	6,460,336	\$1,850,989	3,870,149	\$1,110,605
Goosefish	0	\$0	0	\$0	0	\$0
Groupers	70,008	\$28,294	16,483	\$3,950	0	\$0
Herring, River	6,209,542	\$246,753	7,925,898	\$213,519	11,237,143	\$196,145
Herring, Thread	4,411,950	\$121,975	3,721,180	\$168,647	21,423,920	\$366,150
Kingfishes	314,584	\$54,445	428,647	\$60,556	683,048	\$82,740
Mackerel, King	40,249	\$24,244	25,767	\$6,816	8,920	\$2,671
Mackerel, Spanish	73,372	\$9,396	64,211	\$8,983	96,251	\$12,999
Menhaden, Atlantic	121,197,640	\$2,886,563	66,943,030	\$2,539,604	84,692,020	\$1,219,329
Mullet, Striped	2,137,502	\$206,927	1,092,620	\$91,951	1,176,918	\$97,932
Oysters	558,821	\$435,804	548,351	\$446,485	470,112	\$344,217
Perch, White	309,250	\$57,146	145,280	\$21,826	201,855	\$26,923
Perch, Yellow	27,487	\$4,449	11,480	\$1,726	24,885	\$3,327
Porgies	65,653	\$20,036	27,710	\$7,434	39,188	\$9,364
Scallop, Bay	220,428	\$199,391	37,384	\$33,059	128,288	\$110,339
Scup	0	\$0	0	\$0	0	\$0
Seatrout, Spotted	669,607	\$207,154	611,004	\$181,902	502,792	\$153,421
Shad, American	368,833	\$105,668	321,000	\$85,491	468,484	\$111,609
Shad, Gizzard	387,351	\$7,745	169,169	\$2,361	0	\$0
Shad, Hickory	41,725	\$2,635	65,973	\$3,186	69,190	\$3,725
Sharks	0	φ <u>2</u> ,000 \$0	00,970	\$0,100	03,130	\$0
Sharks, Dogfishes	0	\$0	0	\$0	0	\$0
Shellfish, Other	104,991	\$17,714	608,573	\$362,424	1,089,666	\$497,212
	04,991	\$17,714 \$0	000,573	\$302,424 \$0	1,009,000	¢+97,212 \$0
Shrimp, Brown	0	\$0 \$0	0	\$0 \$0	0	\$0 \$0
Shrimp, Pink	8,440,203					
Shrimp, Unclassified		\$4,606,363	5,003,417	\$4,738,223	5,563,261	\$3,549,492
Shrimp, White	0	\$0 \$0	0	\$0 ¢0	0	\$0 \$0
Snapper, Hog	0	\$0	0	\$0	0	\$0
Snappers	21,076	\$17,406	6,784	\$3,241	121	\$36
Spadefish	1,658	\$97	1,462	\$79	634	\$33
Spot	5,606,952	\$624,919	5,397,368	\$675,908	3,902,144	\$378,138
Swordfish	0	\$0	0	\$0	0	\$0
Tilefishes	0	\$0	0	\$0	0	\$0
Triggerfish	0	\$0	0	\$0	0	\$0
Tunas	12,130	\$1,826	0	\$0	0	\$0
Wahoo	0	\$0	0	\$0	0	\$0
Weakfish	6,056,334	\$631,280	6,221,576	\$542,964	7,372,329	\$397,372
*** Indicates confidential data: con	fidential data has	heen added to "	Finfish Other" a	nd "Shallfich Otl	oer" landinge wh	oro annlicablo

Table II.3 Commercial landings of select species of finfish and shellfish (continued).
--

	197	'1	197	'n	196	a
Species	Pounds	Value	Pounds	v Value	Pounds	Value
Amberjack	0	\$0	0	\$0	0	\$0
Bass, Sea	747,500	\$163,987	1,178,300	\$229,127	1,047,000	\$191,564
Bass, Striped	1,449,000	\$313,800	2,317,500	\$479,185	1,568,000	\$325,557
Blue Crabs, Hard	14,475,500	\$1,127,829	20,880,200	\$1,237,567	22,159,300	\$2,125,500
Blue Crabs, Peeler	0	\$0	0	\$0	0	\$0
Blue Crabs, Soft	0	\$0	0	\$0	0	\$0
Blue Crabs, Soft and Peeler	48,900	\$25,414	59,800	\$23,246	93,400	\$42,224
Bluefish	578,000	\$59,072	495,500	\$41,825	871,100	\$95,703
Catfishes	2,029,800	\$283,942	1,996,400	\$286,510	1,854,000	\$266,949
Clams, Hard	253,300	\$147,593	281,900	\$157,208	252,300	\$140,690
Croaker, Atlantic	948,200	\$53,605	806,800	\$37,875	1,368,700	\$62,089
Dolphinfish	0	\$00,000	0	\$0	0	¢02,000 \$0
Drum, Red	17,200	\$1,718	7,500	\$648	3,900	\$330
Eel, American	167,200	\$26,628	15,500	\$1,516	17,600	\$791
	2,961,300	\$95,822	2,656,235	\$67,516	2,080,900	\$59,682
Finfish, Other	352,300	\$105,583	522,300	\$138,048	2,080,900	\$186,286
Flounder, Southern						
Flounder, Summer	3,658,600	\$1,012,840	2,640,500	\$641,676	2,124,300	\$519,862
Goosefish	0	\$0 \$0	0	\$0 \$0	0	\$0 ¢co
Groupers	14,000	\$2,520	0	\$0	400	\$63
Herring, River	12,721,900	\$203,122	11,521,400	\$193,756	19,761,700	\$303,717
Herring, Thread	6,281,900	\$107,646	5,161,000	\$83,970	4,442,100	\$60,442
Kingfishes	478,200	\$55,785	563,000	\$74,217	842,700	\$99,878
Mackerel, King	8,900	\$2,228	12,300	\$2,965	16,100	\$3,586
Mackerel, Spanish	95,200	\$14,032	63,300	\$8,520	88,600	\$11,803
Menhaden, Atlantic	79,488,200	\$1,116,093	108,235,200	\$1,570,489	145,235,000	\$2,227,738
Mullet, Striped	713,000	\$50,049	1,123,000	\$59,230	1,090,100	\$81,785
Oysters	423,400	\$288,784	382,500	\$269,119	370,300	\$259,551
Perch, White	366,600	\$45,126	211,200	\$30,031	206,600	\$24,343
Perch, Yellow	24,100	\$3,080	43,200	\$5,913	28,200	\$2,892
Porgies	206,400	\$34,732	212,100	\$26,990	252,500	\$35,648
Scallop, Bay	60,000	\$42,412	130,200	\$91,087	612,500	\$382,718
Scup	0	\$0	0	\$0	0	\$0
Seatrout, Spotted	337,600	\$103,561	404,600	\$107,964	189,100	\$55,992
Shad, American	680,200	\$116,770	953,200	\$192,796	718,600	\$136,686
Shad, Gizzard	0	\$0	0	\$0	0	\$0
Shad, Hickory	62,400	\$3,498	61,400	\$2,644	100,900	\$5,302
Sharks	2,000	\$60	2,800	\$113	0	\$0
Sharks, Dogfishes	0	\$0	0	\$0	0	\$0
Shellfish, Other	1,363,000	\$450,919	1,675,900	\$523,953	114,100	\$43,454
Shrimp, Brown	0	\$0	0	\$0	0	\$0
Shrimp, Pink	0	\$0	0	\$0	0	\$0
Shrimp, Unclassified	7,614,900	\$4,765,496	5,054,300	\$2,492,767	7,854,200	\$4,475,828
Shrimp, White	0	\$0	0	\$0	0	\$0
Snapper, Hog	0	\$0	0	\$0	0	\$0
Snappers	7,400	\$3,591	500	\$80	400	\$109
Spadefish	3,900	\$184	2,000	\$75	300	\$32
Spot	1,190,100	\$173,265	1,528,900	\$142,247	1,487,800	\$187,819
Swordfish	0	\$0	0	\$0	0	\$0\$
Tilefishes	0	\$0	0	\$0	0	\$0
Triggerfish	0	\$0 \$0	0	\$0 \$0	0	\$0 \$0
Tunas	0	\$0 \$0	0	\$0 \$0	0	\$0 \$0
Wahoo	0	\$0 \$0	0	\$0 \$0	0	\$0 \$0
Wanoo Weakfish	3,644,700	\$226,476	2,441,100	\$144,972	1,539,000	پ و \$108,808
*** Indicates confidential data: conf						

Table II.3 Commercial landings of select species of finfish and shellfish (co	continued).
---	-------------

	196	8	196	7	196	6
Species	Pounds	Value	Pounds	Value	Pounds	Value
Amberjack	0	\$0	0	\$0	0	\$0
Bass, Sea	1,192,700	\$194,169	1,994,200	\$303,688	1,266,600	\$157,839
Bass, Striped	1,911,800	\$384,971	1,817,200	\$253,217	652,800	\$100,095
Blue Crabs, Hard	19,171,200	\$1,833,539	14,272,300	\$703,754	18,914,100	\$867,932
Blue Crabs, Peeler	0	\$0	0	\$0	0	\$0
Blue Crabs, Soft	0	\$0	0	\$0	0	\$0
Blue Crabs, Soft and Peeler	83,500	\$31,354	86,100	\$36,972	125,600	\$56,342
Bluefish	872,200	\$101,617	887,800	\$80,797	820,500	\$67,074
Catfishes	1,684,100	\$236,475	1,784,800	\$276,722	1,786,400	\$278,230
Clams, Hard	203,600	\$116,690	200,200	\$105,648	232,800	\$93,158
Croaker, Atlantic	1,200,800	\$59,836	1,282,800	\$65,101	1,267,000	\$62,549
Dolphinfish	0	\$03,000 \$0	0	\$00,101 \$0	0	φ02,049 \$0
-	12,500	\$834	12,800	\$1,236	35,200	\$3,579
Drum, Red	24,500	\$1,024		\$921	54,400	\$2,277
Eel, American			23,100			
Finfish, Other	4,516,300	\$69,853	6,945,200	\$104,541	6,741,500	\$104,649
Flounder, Southern	697,200	\$170,006	519,400	\$111,191	449,300	\$83,819
Flounder, Summer	1,905,600	\$455,713	3,872,000	\$756,235	3,568,100	\$660,428
Goosefish	4,000	\$237	5,600	\$321	0	\$0
Groupers	25,000	\$4,267	9,000	\$673	7,400	\$688
Herring, River	15,524,900	\$234,669	18,486,000	\$317,716	12,519,300	\$134,261
Herring, Thread	2,723,700	\$35,405	6,307,300	\$68,561	2,582,200	\$34,973
Kingfishes	635,400	\$67,841	839,300	\$72,664	766,600	\$58,119
Mackerel, King	7,500	\$1,789	23,700	\$5,038	94,900	\$18,534
Mackerel, Spanish	68,900	\$7,486	72,700	\$8,113	78,500	\$9,414
Menhaden, Atlantic	167,189,100	\$1,957,865	150,480,700	\$1,693,735	182,288,900	\$2,537,808
Mullet, Striped	1,172,100	\$89,583	1,063,100	\$72,830	1,444,900	\$99,308
Oysters	402,900	\$268,416	518,500	\$316,376	726,100	\$398,993
Perch, White	299,100	\$30,695	384,500	\$46,073	402,300	\$23,870
Perch, Yellow	45,700	\$4,328	36,900	\$3,405	23,600	\$1,794
Porgies	176,400	\$17,215	462,100	\$44,826	1,925,800	\$115,545
Scallop, Bay	638,700	\$422,136	387,300	\$211,291	399,100	\$184,198
Scup	0	\$0	0	\$0	0	\$0
Seatrout, Spotted	97,200	\$31,118	122,500	\$36,142	115,900	\$33,886
Shad, American	842,700	\$127,547	777,200	\$154,702	701,300	\$169,810
Shad, Gizzard	0	\$0	0	\$0	0	\$0
Shad, Hickory	141,600	\$6,342	130,300	\$8,406	196,700	\$5,929
Sharks	5,600	\$357	5,400	\$330	2,600	\$149
Sharks, Dogfishes	0,000	\$0 \$0	0,400	¢000 \$0	2,000	\$0
Shellfish, Other	181,700	\$75,210	1,538,400	\$344,400	1,955,100	\$390,945
	0	\$73,210 \$0	1,558,400	\$344,400 \$0	1,955,100	\$390,943 \$0
Shrimp, Brown		\$0 \$0		\$0 \$0		\$0 \$0
Shrimp, Pink	0		0		0	
Shrimp, Unclassified	4,616,100	\$2,356,759	4,918,700	\$1,809,286	5,697,000	\$2,565,981
Shrimp, White	0	\$0	0	\$0	0	\$0
Snapper, Hog	0	\$0	0	\$0	0	\$0
Snappers	42,400	\$15,582	4,000	\$1,352	10,800	\$4,155
Spadefish	1,600	\$93	0	\$0	0	\$0
Spot	1,575,100	\$187,338	3,047,900	\$205,099	1,091,300	\$94,030
Swordfish	0	\$0	0	\$0	76,900	\$38,353
Tilefishes	0	\$0	0	\$0	0	\$0
Triggerfish	0	\$0	0	\$0	0	\$0
Tunas	0	\$0	0	\$0	13,700	\$2,029
Wahoo	0	\$0	0	\$0	0	\$0
Weakfish	2,285,500	\$106,182	1,768,800	\$106,445	1,896,300	\$110,198
*** Indicates confidential data: con		heen added to "		nd "Shellfich Ot		oro applicablo

Table II.3 Commercial landings of select species of finfish and shellfish (contin	ued).
---	-------

	196	5	196	4	196	63
Species	Pounds	Value	Pounds	Value	Pounds	Value
Amberjack	0	\$0	0	\$0	0	\$0
Bass, Sea	1,089,800	\$146,836	906,200	\$121,827	738,500	\$77,405
Bass, Striped	484,300	\$76,809	714,500	\$116,746	735,800	\$114,908
Blue Crabs, Hard	22,333,700	\$1,262,651	24,091,500	\$1,275,164	18,835,400	\$945,064
Blue Crabs, Peeler	0	\$0	0	\$0	0	\$0
Blue Crabs, Soft	0	\$0	0	\$0	0	\$0
Blue Crabs, Soft and Peeler	237,000	\$85,133	69,700	\$32,924	83,400	\$37,530
Bluefish	703,800	\$49,101	514,700	\$64,392	812,700	\$97,022
Catfishes	1,531,000	\$163,445	1,274,200	\$127,420	1,229,700	\$109,966
Clams, Hard	312,900	\$136,868	255,400	\$98,217	331,700	\$129,808
Croaker, Atlantic	1,753,400	\$107,913	1,866,900	\$139,066	2,275,700	\$152,442
Dolphinfish	0	\$0	0	\$0	0	\$0
Drum, Red	71,400	\$8,505	101,500	\$9,022	71,200	\$4,812
Eel, American	40,000	\$1,807	53,000	\$2,650	38,600	\$1,930
Finfish, Other	9,487,200	\$169,948	12,075,100	\$158,685	11,498,100	\$131,088
Flounder, Southern	695,000	\$138,182	373,900	\$77,998	386,400	\$67,190
Flounder, Summer	4,026,000	\$813,224	2,076,600	\$402,838	2,287,500	\$375,796
Goosefish	0	\$0	0	\$0	0	\$0
Groupers	0	\$0	1,400	\$112	400	\$24
Herring, River	12,825,800	\$132,601	7,560,900	\$76,880	15,099,600	\$150,996
Herring, Thread	1,074,700	\$13,853	0	\$0	0	\$0
Kingfishes	1,337,000	\$118,982	1,141,300	\$95,669	1,071,300	\$111,307
Mackerel, King	138,900	\$28,287	88,500	\$17,700	52,600	\$10,520
Mackerel, Spanish	117,200	\$11,824	78,300	\$11,745	135,300	\$20,295
Menhaden, Atlantic	160,595,300	\$2,072,174	172,991,700	\$2,248,892	190,213,800	\$2,326,005
Mullet, Striped	1,260,100	\$83,160	1,219,900	\$90,128	1,911,000	\$122,621
Oysters	863,700	\$473,549	727,700	\$414,775	694,000	\$356,705
Perch, White	260,800	\$26,699	339,700	\$36,296	259,300	\$26,500
Perch, Yellow	32,400	\$2,973	60,400	\$5,437	43,300	\$2,718
Porgies	982,200	\$125,778	491,500	\$26,252	191,700	\$11,698
Scallop, Bay	379,000	\$196,342	339,700	\$172,622	321,100	\$121,914
Scup	0	\$0	0	\$0	0	\$0
Seatrout, Spotted	175,100	\$53,212	204,800	\$71,680	232,400	\$73,778
Shad, American	1,068,800	\$214,065	639,900	\$127,472	693,400	\$167,693
Shad, Gizzard	0	\$0	0	\$0	0	\$0
Shad, Hickory	202,000	\$7,089	232,900	\$8,577	292,400	\$8,772
Sharks	2,100	\$125	13,900	\$1,390	4,100	\$353
Sharks, Dogfishes	0	\$0	0	\$0	0	\$0
Shellfish, Other	1,008,100	\$306,732	58,400	\$7,052	47,500	\$5,355
Shrimp, Brown	0	\$0	0	\$0	0	\$0
Shrimp, Pink	0	\$0	0	\$0	0	\$0
Shrimp, Unclassified	5,416,200	\$1,719,235	4,279,000	\$1,503,239	3,373,900	\$1,064,831
Shrimp, White	0	\$0	0	\$0	0	\$0
Snapper, Hog	0	\$0	0	\$0	0	\$0
Snappers	0	\$0	500	\$150	2,200	\$616
Spadefish	200	\$7	2,100	\$168	9,900	\$788
Spot	912,600	\$69,363	1,251,200	\$110,591	915,500	\$84,021
Swordfish	524,000	\$283,320	482,800	\$232,790	1,200	\$648
Tilefishes	0	¢200,020 \$0	700	\$56	200	\$16
Triggerfish	0	\$0	0	\$0	0	\$0
Tunas	59,500	\$11,334	33,100	\$2,895	0	\$0
Wahoo	03,000	\$0	0	φ2,090 \$0	0	\$0 \$0
Weakfish	1,959,400	\$130,228	1,965,700	\$133,535	1,760,900	\$133,765
*** Indicates confidential data: cor						

Table II.3	Commercial landings of select species of finfish and shellfish (continued).
------------	---

	196		1961		1960	
Species	Pounds	Value	Pounds	Value	Pounds	Value
Amberjack	0	\$0	0	\$0	0	\$0
Bass, Sea	1,287,200	\$147,184	634,600	\$70,204	126,300	\$12,630
Bass, Striped	747,300	\$119,568	549,700	\$87,952	782,300	\$125,168
Blue Crabs, Hard	12,221,300	\$494,161	15,880,100	\$608,478	14,936,700	\$716,387
Blue Crabs, Peeler	0	\$0	0	\$0	0	\$0
Blue Crabs, Soft	0	\$0	0	\$0	0	\$0
Blue Crabs, Soft and Peeler	97,700	\$34,200	100,800	\$35,280	90,900	\$31,815
Bluefish	954,600	\$117,662	752,400	\$93,833	614,600	\$78,145
Catfishes	1,060,900	\$84,872	1,093,400	\$87,472	1,057,900	\$85,352
Clams, Hard	246,700	\$98,680	490,400	\$196,160	431,500	\$172,600
Croaker, Atlantic	1,662,800	\$145,544	1,753,500	\$143,774	2,092,800	\$158,029
Dolphinfish	0	\$0	0	\$0	0	\$0
Drum, Red	60,900	\$4,920	89,700	\$7,262	79,300	\$6,480
Eel, American	43,300	\$1,732	56,700	\$2,268	65,900	\$2,636
Finfish, Other	9,088,600	\$124,977	11,402,200	\$148,650	22,570,700	\$248,607
Flounder, Southern	381,600	\$56,355	362,000	\$54,553	327,400	\$48,728
Flounder, Summer	1,494,000	\$170,180	1,534,700	\$175,176	908,600	\$86,826
Goosefish	0	\$0	0	\$0	0	\$0
Groupers	500	\$39	1,200	\$91	500	\$35
Herring, River	14,302,400	\$143,024	11,951,100	\$119,511	12,815,000	\$128,150
Herring, Thread	0	\$0	4,127,900	\$44,994	0	\$0
Kingfishes	1,262,300	\$120,871	1,476,100	\$135,919	927,500	\$84,026
Mackerel, King	49,300	\$9,810	43,000	\$8,600	47,900	\$9,580
Mackerel, Spanish	83,200	\$12,480	133,600	\$20,040	118,500	\$17,775
Menhaden, Atlantic	122,898,100	\$1,364,169	221,555,400	\$2,414,953	190,431,300	\$1,980,480
Mullet, Striped	2,285,400	\$160,544	2,193,500	\$175,480	3,236,000	\$258,880
Oysters	961,400	\$485,589	1,209,100	\$615,467	1,216,200	\$560,442
Perch, White	320,300	\$32,030	346,500	\$34,650	303,600	\$30,360
Perch, Yellow	47,200	\$2,832	40,000	\$2,400	16,600	\$996
Porgies	292,800	\$23,470	240,800	\$19,264	138,600	\$11,088
Scallop, Bay	168,500	\$67,400	105,700	\$42,280	68,700	\$27,480
Scup	0	\$0	0	\$0	0	\$0
Seatrout, Spotted	204,700	\$61,410	209,100	\$52,275	171,200	\$42,800
Shad, American	765,000	\$191,250	673,200	\$168,300	506,700	\$126,675
Shad, Gizzard	0	\$0	0	\$0	0	\$0
Shad, Hickory	171,700	\$8,585	276,500	\$13,825	180,700	\$9,035
Sharks	2,600	\$152	2,200	\$110	2,300	\$115
Sharks, Dogfishes	0	\$0	_,0	\$0	0	\$0
Shellfish, Other	32,700	\$2,974	77,100	\$15,715	238,800	\$69,507
Shrimp, Brown	0	\$0	0	\$0	0	\$0
Shrimp, Pink	0	\$0	0	\$0	0	\$0
Shrimp, Unclassified	5,804,700	\$2,239,083	3,016,100	\$829,624	5,888,300	\$1,585,222
Shrimp, White	0	\$0	0	\$0	0	\$0 \$0
Snapper, Hog	0	\$0	0	\$0	0	\$0
Snappers	2,500	\$700	5,900	\$1,287	300	\$84
Spadefish	2,800	\$224	2,300	\$184	3,800	\$304
Spot	1,218,300	\$78,804	2,055,700	\$115,396	2,610,500	\$179,144
Swordfish	0	\$70,004 \$0	2,000,700	\$115,590 \$0	2,010,000	\$0
Tilefishes	400	\$32	0	\$0 \$0	0	\$0 \$0
Triggerfish	400	\$0	0	\$0 \$0	0	\$0 \$0
	0	\$0 \$0	900	\$0 \$45	0	\$0 \$0
Tunas Wahoo	0	\$0 \$0		\$45 \$0	0	\$0 \$0
			0 2 307 700			
Weakfish	2,160,500	\$149,820	2,307,700	\$127,046	2,240,300	\$124,298

Table II.3	Commercial landings of select species of finfish and shellfish (continued).
------------	---

	1959		195	8	1957		
Species	Pounds	Value	Pounds	Value	Pounds	Value	
Amberjack	0	\$0	0	\$0	0	\$0	
Bass, Sea	40,900	\$4,090	27,200	\$2,720	36,000	\$3,540	
Bass, Striped	871,500	\$157,456	1,096,000	\$197,280	597,000	\$89,550	
Blue Crabs, Hard	14,738,900	\$851,234	12,523,500	\$717,152	11,571,600	\$657,148	
Blue Crabs, Peeler	0	\$0	0	\$0	0	\$0	
Blue Crabs, Soft	0	\$0	0	\$0	0	\$0	
Blue Crabs, Soft and Peeler	124,400	\$37,320	75,600	\$21,415	63,600	\$15,900	
Bluefish	740,400	\$87,417	436,900	\$58,270	815,900	\$106,669	
Catfishes	1,464,800	\$117,184	1,533,900	\$123,881	1,258,500	\$100,680	
Clams, Hard	339,500	\$135,800	277,500	\$111,000	243,300	\$97,320	
Croaker, Atlantic	3,056,600	\$228,331	6,920,600	\$530,542	2,915,900	\$219,543	
Dolphinfish	0	\$0	0	\$0	0	\$0	
Drum, Red	5,000	\$400	6,600	\$412	139,600	\$11,168	
Eel, American	99,100	\$3,956	86,800	\$3,472	63,000	\$2,520	
Finfish, Other	3,401,800	\$98,566	1,388,000	\$77,879	1,836,500	\$87,263	
Flounder, Southern	373,000	\$54,210	181,600	\$26,188	451,700	\$61,137	
Flounder, Summer	1,156,400	\$132,754	518,300	\$58,718	784,200	\$88,050	
Goosefish	0	\$0	0	\$0	0	\$0	
Groupers	9,300	\$674	31,600	\$2,296	84,900	\$5,889	
Herring, River	14,153,700	\$141,537	14,914,300	\$149,143	11,773,200	\$117,734	
Herring, Thread	4,371,100	\$50,704	74,400	\$5,200	12,057,300	\$166,390	
Kingfishes	780,100	\$71,866	1,054,300	\$97,699	1,599,800	\$144,308	
Mackerel, King	30,900	\$5,995	59,200	\$11,720	45,800	\$8,290	
Mackerel, Spanish	156,400	\$23,460	211,300	\$31,695	247,800	\$37,170	
Menhaden, Atlantic	279,887,800	\$3,246,699	235,384,500	\$3,483,690	172,522,300	\$2,380,826	
Mullet, Striped	2,326,000	\$158,843	2,229,000	\$157,715	2,127,100	\$145,090	
Oysters	1,311,000	\$587,607	1,041,500	\$434,311	1,086,500	\$479,757	
Perch, White	442,300	\$44,230	381,400	\$38,140	472,200	\$47,220	
Perch, Yellow	45,100	\$3,246	35,700	\$2,142	22,100	\$1,326	
Porgies	34,000	\$2,716	35,200	\$2,816	23,800	\$1,890	
Scallop, Bay	128,300	\$51,314	169,400	\$57,935	108,400	\$37,073	
Scup	0	\$0	0	\$0	0	\$0	
Seatrout, Spotted	388,800	\$97,200	177,300	\$44,325	578,300	\$144,575	
Shad, American	418,600	\$104,650	492,800	\$123,200	837,000	\$209,250	
Shad, Gizzard	0	\$0	0	\$0	0	\$0	
Shad, Hickory	99,500	\$5,970	193,200	\$6,656	247,900	\$14,874	
Sharks	12,900	\$645	4,200	\$210	0	\$0	
Sharks, Dogfishes	0	\$0	0	\$0	0	\$0	
Shellfish, Other	28,100	\$4,744	11,900	\$1,614	20,300	\$1,538	
Shrimp, Brown	0	\$0	0	\$0	0	\$0	
Shrimp, Pink	0	\$0	0	\$0	0	\$0	
Shrimp, Unclassified	6,377,800	\$1,413,473	2,518,100	\$719,375	7,933,100	\$2,262,944	
Shrimp, White	0	\$0	0	\$0	0	\$0	
Snapper, Hog	0	\$0	0	\$0	0	\$0	
Snappers	15,400	\$4,171	27,700	\$7,756	225,100	\$63,028	
Spadefish	4,800	\$366	0	\$0	0	\$0	
Spot	2,264,900	\$147,046	2,320,900	\$172,606	2,157,500	\$156,244	
Swordfish	0	\$0	0	\$0	0	\$0	
Tilefishes	300	\$28	400	\$32	0	\$0	
Triggerfish	0	\$0	0	\$0	0	\$0	
Tunas	0	\$0	0	\$0	0	\$0	
Wahoo	0	\$0	0	\$0	0	\$0	
Weakfish	2,912,700	\$166,583	3,810,100	\$216,403	2,210,300	\$157,522	
*** Indicates confidential data: co							

Table II.3 Commercial landings of select species of finfish and shellfish (continued).
--

	1956		195	5	1954		
Species	Pounds	o Value	Pounds	value	Pounds	Value	
Amberjack	0	\$0	0	\$0	0	\$0	
Bass, Sea	79,700	\$7,970	19,100	\$2,706	41,400	\$4,700	
Bass, Striped	763,500	\$119,255	736,000	\$120,099	1,121,700	\$188,303	
Blue Crabs, Hard	8,245,000	\$412,250	9,480,100	\$568,696	9,727,200	\$348,610	
Blue Crabs, Peeler	0	\$0	0	\$0	0	\$0	
Blue Crabs, Soft	0	\$0	0	\$0	0	\$0	
Blue Crabs, Soft and Peeler	71,000	\$14,200	25,800	\$5,170	95,100	\$14,265	
Bluefish	632,800	\$63,280	434,800	\$52,938	323,100	\$39,282	
Catfishes	1,087,600	\$87,008	950,900	\$75,536	930,200	\$75,456	
Clams, Hard	147,700	\$51,695	122,000	\$34,460	244,000	\$72,264	
Croaker, Atlantic	4,828,800	\$289,728	992,600	\$53,636	1,015,500	\$50,593	
Dolphinfish	0	\$0	0	\$0	0	\$0	
Drum, Red	30,100	\$3,010	135,400	\$13,540	267,400	\$24,714	
Eel, American	113,100	\$4,524	45,200	\$2,922	37,000	\$2,258	
Finfish, Other	1,254,700	\$64,096	1,542,100	\$74,530	1,747,500	\$103,132	
Flounder, Southern	214,500	\$32,175	191,600	\$26,724	333,800	\$49,102	
Flounder, Summer	787,600	\$79,905	934,500	\$112,290	1,311,300	\$193,743	
Goosefish	0	\$0	0	\$0	0	\$0	
Groupers	26,700	\$1,602	0	\$0	0	\$0	
Herring, River	12,553,400	\$134,810	12,647,900	\$129,670	12,758,000	\$127,580	
Herring, Thread	5,000,000	\$68,500	0	\$0	0	\$0	
Kingfishes	1,433,800	\$114,704	1,281,300	\$103,194	1,879,400	\$136,770	
Mackerel, King	7,300	\$1,314	13,200	\$2,500	0	\$0	
Mackerel, Spanish	345,600	\$55,296	165,400	\$25,035	329,500	\$42,227	
Menhaden, Atlantic	246,647,900	\$3,379,080	184,918,700	\$2,292,993	160,301,000	\$2,067,883	
Mullet, Striped	2,194,100	\$175,528	1,888,200	\$191,720	1,781,100	\$184,273	
Oysters	1,318,000	\$563,777	731,000	\$286,395	1,008,400	\$395,870	
Perch, White	417,000	\$32,860	799,500	\$68,252	1,504,600	\$103,352	
Perch, Yellow	53,400	\$3,184	27,900	\$2,046	28,200	\$1,872	
Porgies	97,700	\$5,862	15,000	\$1,039	41,100	\$2,109	
Scallop, Bay	125,200	\$62,600	78,300	\$39,150	51,700	\$25,850	
Scup	0	\$0	0	\$0	0	\$0	
Seatrout, Spotted	389,400	\$116,820	442,600	\$132,780	659,900	\$173,940	
Shad, American	773,200	\$193,300	649,000	\$159,619	1,444,700	\$258,185	
Shad, Gizzard	0	\$0	0	\$0	0	\$0	
Shad, Hickory	268,300	\$16,098	250,700	\$11,988	324,400	\$16,725	
Sharks	0	\$0	0	\$0	0	\$0	
Sharks, Dogfishes	0	\$0	0	\$0	0	\$0	
Shellfish, Other	20,000	\$1,952	0	\$0	5,000	\$500	
Shrimp, Brown	0	\$0	0	\$0	0	\$0	
Shrimp, Pink	0	\$0	0	\$0	0	\$0	
Shrimp, Unclassified	6,243,200	\$1,594,368	10,323,600	\$2,369,306	9,182,400	\$1,836,480	
Shrimp, White	0	\$0	0	\$0	0	\$0	
Snapper, Hog	0	\$0	0	\$0	0	\$0	
Snappers	130,400	\$36,512	0	\$0	0	\$0	
Spadefish	0	\$0	0	\$0	0	\$0	
Spot	2,574,800	\$180,236	1,898,000	\$189,692	2,389,900	\$159,698	
Swordfish	0	\$0	0	\$0	0	\$0	
Tilefishes	0	\$0	0	\$0	0	\$0	
Triggerfish	0	\$0	0	\$0	0	\$0	
Tunas	0	\$0	0	\$0	0	\$0	
Wahoo	0	\$0 \$0	0	\$0	0	\$0	
Weakfish	1,842,400	\$147,392	1,355,800	\$135,710	2,381,100	\$236,698	
*** Indicates confidential data; cor							

Table II.3 Commercial landings of select species of finfish and shellfish (continued).

	1953		195		1951		
Species	Pounds	Value	Pounds	Value	Pounds	Value	
Amberjack	0	\$0	0	\$0	0	\$0	
Bass, Sea	82,300	\$9,556	109,800	\$13,002	94,000	\$9,818	
Bass, Striped	757,000	\$137,319	647,000	\$121,231	702,200	\$134,110	
Blue Crabs, Hard	10,486,900	\$354,449	6,161,700	\$196,854	7,822,200	\$212,035	
Blue Crabs, Peeler	0	\$0	0	\$0	0	\$0	
Blue Crabs, Soft	0	\$0	0	\$0	0	\$0	
Blue Crabs, Soft and Peeler	167,800	\$33,560	124,200	\$18,630	167,000	\$24,906	
Bluefish	541,700	\$66,984	736,800	\$83,089	925,900	\$104,901	
Catfishes	942,800	\$80,341	992,900	\$85,720	529,900	\$50,834	
Clams, Hard	444,800	\$115,887	724,500	\$166,740	834,800	\$192,051	
Croaker, Atlantic	1,433,900	\$69,118	1,346,300	\$66,325	2,102,100	\$112,531	
Dolphinfish	0	\$0	0	\$0	0	\$0	
Drum, Red	285,100	\$28,276	222,700	\$26,584	182,400	\$21,888	
Eel, American	52,400	\$2,440	38,600	\$1,452	32,600	\$1,682	
Finfish, Other	1,545,100	\$103,261	2,592,500	\$154,576	2,934,300	\$102,888	
Flounder, Southern	398,900	\$60,440	501,700	\$85,928	463,300	\$86,299	
Flounder, Summer	1,444,600	\$214,603	1,654,300	\$261,712	1,015,500	\$168,547	
Goosefish	0	\$214,000 \$0	1,004,000	\$201,712	1,013,300	\$100,047 \$0	
	0	\$0 \$0	0	\$0 \$0	100	\$15	
Groupers	13,841,500				12,534,500		
Herring, River		\$138,415	6,510,200	\$81,221		\$129,267	
Herring, Thread	0	\$0	0	\$0	0	\$0	
Kingfishes	1,490,200	\$132,416	1,484,500	\$141,167	1,122,100	\$100,373	
Mackerel, King	0	\$0	0	\$0	300	\$36	
Mackerel, Spanish	107,400	\$16,455	174,300	\$29,079	206,300	\$31,781	
Menhaden, Atlantic	132,104,700	\$1,387,098	191,341,300	\$1,626,501	104,012,900	\$978,562	
Mullet, Striped	2,505,800	\$243,842	3,850,400	\$361,647	4,013,000	\$393,356	
Oysters	1,525,300	\$536,015	1,620,900	\$600,238	1,531,900	\$632,122	
Perch, White	696,500	\$47,303	458,100	\$41,724	394,100	\$42,213	
Perch, Yellow	58,600	\$3,926	45,800	\$3,784	39,200	\$3,928	
Porgies	44,900	\$2,310	104,500	\$7,423	152,800	\$7,650	
Scallop, Bay	65,300	\$32,650	253,800	\$126,900	183,400	\$95,696	
Scup	0	\$0	0	\$0	0	\$0	
Seatrout, Spotted	631,700	\$155,160	643,400	\$191,230	267,400	\$80,840	
Shad, American	1,187,800	\$292,640	1,479,200	\$377,091	1,244,500	\$300,116	
Shad, Gizzard	0	\$0	0	\$0	0	\$0	
Shad, Hickory	438,700	\$16,494	453,000	\$19,799	196,000	\$14,007	
Sharks	0	\$0	0	\$0	6,600	\$390	
Sharks, Dogfishes	0	\$0	0	\$0	0	\$0	
Shellfish, Other	9,000	\$900	28,200	\$2,940	67,100	\$7,631	
Shrimp, Brown	0	\$0	0	\$0	0	\$0	
Shrimp, Pink	0	\$0	0	\$0	0	\$0	
Shrimp, Unclassified	14,645,100	\$3,622,950	8,712,600	\$1,905,065	8,199,500	\$1,949,907	
Shrimp, White	0	\$0	0	\$0	0	\$0	
Snapper, Hog	0	\$0	0	\$0	2,000	\$60	
Snappers	0	\$0	5,000	\$1,000	7,500	\$1,500	
Spadefish	0	\$0	0,000	¢1,000 \$0	0	¢1,000 \$0	
Spot	2,814,700	\$175,546	5,548,000	\$249,355	4,614,500	\$210,728	
Swordfish	2,014,700	\$175,546 \$0	5,546,000 0	\$249,355 \$0	4,614,500	\$210,728 \$0	
Tilefishes	0	\$0	0	\$0	0	\$0 \$0	
Triggerfish	0	\$0 \$0	0	\$0 \$0	0	\$0 \$0	
Tunas	0	\$0	0	\$0	0	\$0	
Wahoo	0	\$0	0	\$0	0	\$0	
Weakfish	1,897,100	\$185,038	1,625,600	\$167,994	1,262,900	\$126,403	

Table II.3 Commercial landings of select species of finfish and shellfish (continued).

Species Pounds Value Amberjack 0 \$0 Bass, Striped 75,600 \$6,140 Bass, Striped 796,800 \$266,888 Blue Crabs, Hard 6,680,500 \$266,888 Blue Crabs, Soft 0 \$0 Blue Crabs, Soft and Peeler 208,800 \$24,753 Bluefish 1,272,200 \$181,088 Catfishes 671,300 \$53,805 Clams, Hard 836,400 \$157,132 Croaker, Atlantic 2,095,800 \$103,406 Dolphinfish 0 \$0 Drum, Red 200,900 \$20,793 Eel, American 174,600 \$21,490 Finfish, Other 2,254,700 \$115,379 Flounder, Summer 1,221,500 \$184,491 Goosefish 0 \$0 Groupers 0 \$0 Mackerel, King 0 \$23,725 Menhaden, Atlantic 124,900 \$12,21,488 Mullet, Striped 3,220,800 \$33,490 <th></th> <th colspan="4">1950</th>		1950			
Bass, Sea 75,600 \$6,140 Bass, Striped 796,800 \$165,207 Blue Crabs, Peeler 0 \$0 Blue Crabs, Soft 0 \$0 Blue Crabs, Soft and Peeler 208,800 \$24,753 Bluefish 1,272,200 \$181,088 Catfishes 671,300 \$53,805 Clams, Hard 2,095,800 \$103,406 Dolphinfish 0 \$0 Drum, Red 200,900 \$20,793 Eel, American 174,600 \$21,490 Flounder, Southern 618,200 \$93,432 Flounder, Southern 6142,200 \$115,379 Flounder, Southern 6,422,500 \$128,459 Herring, River 6,422,500 \$128,459 Herring, River 6,422,500 \$126,800 Mackerel, King 0 \$0 Mackerel, King 0 \$0 Scalup, Bay 71,600 \$38,906 Scalup, Bay 71,600 \$34,900 Perch, White 510,200	Species	Pounds	Value		
Bass, Striped 796,800 \$165,207 Blue Crabs, Hard 6,680,500 \$266,888 Blue Crabs, Soft 0 \$0 Blue Crabs, Soft and Peeler 208,800 \$24,753 Bluefish 1,272,200 \$181,088 Catfishes 671,300 \$53,805 Clams, Hard 836,400 \$117,132 Croaker, Atlantic 2,099,800 \$103,406 Dolphinfish 0 \$0 Drum, Red 200,900 \$20,793 Eel, American 174,600 \$21,490 Finfish, Other 2,254,700 \$118,431 Flounder, Southern 618,200 \$30,432 Flounder, Summer 1,221,500 \$128,459 Herring, River 6,422,500 \$128,459 Herring, River 6,422,500 \$128,459 Mackerel, King 0 \$0 Mackerel, Spanish 147,500 \$23,725 Menhaden, Atlantic 124,904,900 \$1,221,468 Mullet, Striped 3,220,800 \$3,7194	Amberjack	0	\$0		
Blue Crabs, Hard 6,680,500 \$266,888 Blue Crabs, Soft 0 \$0 Blue Crabs, Soft and Peeler 208,800 \$24,753 Bluefish 1,272,200 \$181,088 Caffishes 671,300 \$53,805 Clams, Hard 836,400 \$157,132 Croaker, Atlantic 2,095,800 \$103,406 Dolphinfish 0 \$0 Drum, Red 200,900 \$20,793 Eel, American 174,600 \$21,490 Finfish, Other 2,254,700 \$115,379 Flounder, Southern 618,200 \$24,490 Goosefish 0 \$0 Groupers 0 \$0 Groupers 0 \$0 Mackerel, King 0 \$23,725 Menhaden, Atlantic 124,904,900 \$1,221,468 Mullet, Striped 3,220,800 \$357,194 Oysters 1,322,100 \$55,686 Perch, White 510,200 \$36,901 Porgies 59,400 \$4,193 <td>Bass, Sea</td> <td>75,600</td> <td>\$6,140</td>	Bass, Sea	75,600	\$6,140		
Blue Crabs, Hard 6,680,500 \$266,888 Blue Crabs, Soft 0 \$0 Blue Crabs, Soft and Peeler 208,800 \$24,753 Bluefish 1,272,200 \$181,088 Caffishes 671,300 \$53,805 Clams, Hard 836,400 \$157,132 Croaker, Atlantic 2,095,800 \$103,406 Dolphinfish 0 \$0 Drum, Red 200,900 \$20,793 Eel, American 174,600 \$21,490 Finfish, Other 2,254,700 \$115,379 Flounder, Southern 618,200 \$24,490 Goosefish 0 \$0 Groupers 0 \$0 Groupers 0 \$0 Mackerel, King 0 \$23,725 Menhaden, Atlantic 124,904,900 \$1,221,468 Mullet, Striped 3,220,800 \$357,194 Oysters 1,322,100 \$55,686 Perch, White 510,200 \$36,901 Porgies 59,400 \$4,193 <td></td> <td>796,800</td> <td></td>		796,800			
Blue Crabs, Peeler 0 \$0 Blue Crabs, Soft 0 \$0 Blue Crabs, Soft and Peeler 208,800 \$24,753 Bluefish 1,272,200 \$181,088 Catfishes 671,300 \$53,805 Clams, Hard 836,400 \$157,132 Croaker, Atlantic 2,095,800 \$103,406 Dolphinfish 0 \$0 Drum, Red 200,900 \$22,793 Eel, American 174,600 \$21,490 Flounder, Southern 618,200 \$93,432 Flounder, Southern 618,200 \$93,432 Flounder, Summer 1,221,500 \$1184,491 Goosefish 0 \$0 Groupers 0 \$0 Herring, River 6,422,500 \$128,459 Herring, Thread 32,000 \$240 Kingfishes 1,398,600 \$122,1468 Mullet, Striped 3,220,800 \$357,194 Oysters 1,322,100 \$555,686 Perch, White 510,200	-				
Blue Crabs, Soft 0 \$0 Blue Crabs, Soft and Peeler 208,800 \$24,753 Bluefish 1,272,200 \$181,088 Catfishes 671,300 \$53,805 Clams, Hard 836,400 \$157,132 Croaker, Atlantic 2,095,800 \$103,406 Dolphinfish 0 \$0 Drum, Red 200,900 \$20,793 Eel, American 174,600 \$21,490 Finfish, Other 2,254,700 \$115,379 Flounder, Southern 618,200 \$93,432 Flounder, Summer 1,221,500 \$184,491 Goosefish 0 \$0 Groupers 0 \$0 Herring, River 6,422,500 \$128,459 Herring, Thread 32,2000 \$23,725 Menhaden, Atlantic 124,904,900 \$1,221,468 Mullet, Striped 3,220,800 \$357,194 Oysters 1,322,100 \$555,686 Perch, White 510,200 \$38,906 Scaluop, Bay 7	Blue Crabs, Peeler				
Blue Crabs, Soft and Peeler 208,800 \$24,753 Bluefish 1,272,200 \$181,088 Caffishes 671,300 \$53,805 Clams, Hard 836,400 \$157,132 Croaker, Atlantic 2,095,800 \$103,406 Dolphinfish 0 \$0 Drum, Red 200,900 \$20,793 Eel, American 174,600 \$21,490 Finfish, Other 2,254,700 \$115,379 Flounder, Suthern 618,200 \$93,432 Flounder, Suthern 618,200 \$124,459 Groupers 0 \$0 Groupers 0 \$0 Mackerel, King 0 \$0 Mackerel, King 0 \$124,750 Mullet, Striped 3,220,800 \$31,221,468 Mullet, Striped 3,220,800 \$34,900 Perch, White 510,200 \$55,686 Perch, Yellow 34,900 \$4,198 Scalup, Bay 71,600 \$38,906 Scup 0 \$0		0			
Bluefish 1,272,200 \$181,088 Catfishes 671,300 \$53,805 Clams, Hard 836,400 \$157,132 Croaker, Atlantic 2,095,800 \$103,406 Dolphinfish 0 \$0 Drum, Red 200,900 \$20,793 Eel, American 174,600 \$21,490 Finfish, Other 2,254,700 \$115,379 Flounder, Southern 618,200 \$93,432 Flounder, Summer 1,221,500 \$184,491 Gossefish 0 \$0 Groupers 0 \$0 Herring, River 6,422,500 \$128,459 Herring, Thread 32,000 \$2400 Kingfishes 1,398,600 \$126,800 Mackerel, King 0 \$0 Mackerel, Spanish 147,500 \$23,725 Menhaden, Atlantic 124,904,900 \$1,221,468 Mullet, Striped 3,220,800 \$357,194 Oysters 1,322,100 \$555,686 Perch, White 510,200		-			
Catfishes 671,300 \$53,805 Clams, Hard 836,400 \$1157,132 Croaker, Atlantic 2,095,800 \$103,406 Dolphinfish 0 \$00 Drum, Red 200,900 \$20,793 Eel, American 174,600 \$21,490 Finfish, Other 2,254,700 \$115,379 Flounder, Southern 618,200 \$93,432 Flounder, Summer 1,221,500 \$1184,491 Goosefish 0 \$00 Groupers 0 \$00 Herring, River 6,422,500 \$128,459 Herring, Thread 32,000 \$240 Kingfishes 1,398,600 \$126,800 Mackerel, King 0 \$0 Mackerel, Spanish 147,500 \$23,725 Menhaden, Atlantic 124,904,900 \$1,221,468 Mullet, Striped 3,220,800 \$357,194 Oysters 1,322,100 \$550,686 Perch, White 510,200 \$50,913 Perch, Yellow 34,900 <td></td> <td></td> <td></td>					
Clams, Hard 836,400 \$157,132 Croaker, Atlantic 2,095,800 \$103,406 Dolphinfish 0 \$00 Drum, Red 200,900 \$22,793 Eel, American 174,600 \$21,490 Finfish, Other 2,254,700 \$115,379 Flounder, Southern 618,200 \$93,432 Flounder, Summer 1,221,500 \$184,491 Goosefish 0 \$0 Groupers 0 \$0 Herring, River 6,422,500 \$128,459 Herring, Thread 32,000 \$240 Kingfishes 1,398,600 \$126,800 Mackerel, King 0 \$0 Mackerel, King 0 \$123,725 Menhaden, Atlantic 124,904,900 \$14,221,468 Mullet, Striped 3,220,800 \$3,490 Porgies 59,400 \$4,198 Scallop, Bay 71,600 \$33,906 Scallop, Bay 71,600 \$33,997 Shad, Gizzard 0 \$0					
Croaker, Atlantic 2,095,800 \$103,406 Dolphinfish 0 \$0 Drum, Red 200,900 \$20,793 Eel, American 174,600 \$21,490 Finfish, Other 2,254,700 \$113,379 Flounder, Southern 618,200 \$93,432 Flounder, Summer 1,221,500 \$184,491 Goosefish 0 \$0 Groupers 0 \$0 Herring, River 6,422,500 \$128,459 Herring, Thread 32,000 \$240 Kingfishes 1,398,600 \$126,800 Mackerel, King 0 \$0 Mackerel, Spanish 147,500 \$23,725 Menhaden, Atlantic 124,904,900 \$1,221,468 Mullet, Striped 3,220,800 \$34,900 Oysters 1,322,100 \$555,686 Perch, White \$10,200 \$34,900 Scallop, Bay 71,600 \$38,906 Scalp, Bay 71,600 \$38,906 Shad, American 1,100,300					
Dolphinfish 0 \$0 Drum, Red 200,900 \$20,793 Eel, American 174,600 \$21,490 Finfish, Other 2,254,700 \$1115,379 Flounder, Southern 618,200 \$93,432 Flounder, Summer 1,221,500 \$1184,491 Goosefish 0 \$0 Groupers 0 \$0 Herring, River 6,422,500 \$128,459 Herring, Thread 32,000 \$240 Kingfishes 1,398,600 \$126,800 Mackerel, King 0 \$0 Mackerel, Spanish 147,500 \$23,725 Menhaden, Atlantic 124,904,900 \$1,221,468 Mullet, Striped 3,220,800 \$357,194 Oysters 1,322,100 \$555,686 Perch, White 510,200 \$50,913 Scallop, Bay 71,600 \$38,906 Scup 0 \$0 Scallop, Bay 71,600 \$339,970 Shad, Gizzard 0 \$0					
Drum, Red 200,900 \$20,793 Eel, American 174,600 \$21,490 Finfish, Other 2,254,700 \$115,379 Flounder, Southern 618,200 \$93,432 Flounder, Summer 1,221,500 \$184,491 Gossefish 0 \$0 Groupers 0 \$0 Herring, River 6,422,500 \$128,459 Herring, Thread 32,000 \$240 Kingfishes 1,398,600 \$126,800 Mackerel, King 0 \$0 Mackerel, Spanish 147,500 \$23,725 Menhaden, Atlantic 124,904,900 \$1,221,468 Mullet, Striped 3,220,800 \$357,194 Oysters 1,322,100 \$555,686 Perch, White 510,200 \$50,913 Perch, Yellow 34,900 \$34,900 Scallop, Bay 71,600 \$38,906 Scallop, Bay 71,600 \$38,906 Scallop, Cizzard 0 \$0 Shad, Hickory 294,900					
Eel, American 174,600 \$21,490 Finfish, Other 2,254,700 \$115,379 Flounder, Southern 618,200 \$93,432 Flounder, Summer 1,221,500 \$184,491 Goosefish 0 \$0 Groupers 0 \$0 Herring, River 6,422,500 \$128,459 Herring, Thread 32,000 \$240 Kingfishes 1,398,600 \$126,800 Mackerel, King 0 \$0 Mackerel, Spanish 147,500 \$23,725 Menhaden, Atlantic 124,904,900 \$1,221,468 Mullet, Striped 3,220,800 \$357,194 Oysters 1,322,100 \$555,686 Perch, White 510,200 \$50,913 Perch, Yellow 34,900 \$3,490 Porgies 59,400 \$41,198 Scallop, Bay 71,600 \$38,906 Stad, American 1,100,300 \$339,970 Shad, Hickory 294,900 \$13,684 Sharks 5,500	•	-			
Finfish, Other 2,254,700 \$115,379 Flounder, Southern 618,200 \$93,432 Flounder, Summer 1,221,500 \$184,491 Goosefish 0 \$0 Groupers 0 \$0 Herring, River 6,422,500 \$128,459 Herring, Thread 32,000 \$240 Kingfishes 1,398,600 \$126,800 Mackerel, King 0 \$0 Mackerel, Spanish 147,500 \$23,725 Menhaden, Atlantic 124,904,900 \$1,221,468 Mullet, Striped 3,220,800 \$355,686 Perch, White 510,200 \$50,913 Perch, Yellow 34,900 \$3,490 Porgies 59,400 \$41,198 Scallop, Bay 71,600 \$338,906 Scup 0 \$0 Shad, American 1,100,300 \$339,970 Shad, Gizzard 0 \$0 Shad, Hickory 294,900 \$13,684 Sharks 5,500 \$550 <td></td> <td></td> <td></td>					
Flounder, Southern 618,200 \$93,432 Flounder, Summer 1,221,500 \$184,491 Goosefish 0 \$0 Groupers 0 \$0 Herring, River 6,422,500 \$128,459 Herring, Thread 32,000 \$240 Kingfishes 1,398,600 \$126,800 Mackerel, King 0 \$0 Mackerel, Spanish 147,500 \$23,725 Menhaden, Atlantic 124,904,900 \$1,221,468 Mullet, Striped 3,220,800 \$357,194 Oysters 1,322,100 \$555,686 Perch, White 510,200 \$50,913 Perch, Yellow 34,900 \$3,490 Porgies 59,400 \$4,198 Scallop, Bay 71,600 \$38,906 Scup 0 \$0 Shad, American 1,100,300 \$339,970 Shad, Gizzard 0 \$0 Sharks 5,500 \$555 Sharks, Dogfishes 0 \$0 S					
Flounder, Summer 1,221,500 \$184,491 Goosefish 0 \$0 Groupers 0 \$0 Herring, River 6,422,500 \$128,459 Herring, Thread 32,000 \$240 Kingfishes 1,398,600 \$126,800 Mackerel, King 0 \$0 Mackerel, Spanish 147,500 \$23,725 Menhaden, Atlantic 124,904,900 \$1,221,468 Mullet, Striped 3,220,800 \$357,194 Oysters 1,322,100 \$555,686 Perch, White 510,200 \$50,913 Perch, Yellow 34,900 \$3,490 Porgies 59,400 \$4,198 Scallop, Bay 71,600 \$38,906 Scup 0 \$0 Seatrout, Spotted 482,000 \$143,719 Shad, American 1,100,300 \$339,970 Shad, Hickory 294,900 \$13,684 Sharks 5,500 \$550 Sharks, Dogfishes 0 \$0					
Goosefish 0 \$0 Groupers 0 \$0 Herring, River 6,422,500 \$128,459 Herring, Thread 32,000 \$240 Kingfishes 1,398,600 \$126,800 Mackerel, King 0 \$0 Mackerel, Spanish 147,500 \$23,725 Menhaden, Atlantic 124,904,900 \$1,221,468 Mullet, Striped 3,220,800 \$357,194 Oysters 1,322,100 \$555,686 Perch, White 510,200 \$50,913 Perch, Yellow 34,900 \$3,490 Porgies 59,400 \$4,198 Scallop, Bay 71,600 \$38,906 Scup 0 \$0 Seatrout, Spotted 482,000 \$1143,719 Shad, American 1,100,300 \$339,970 Shad, Hickory 294,900 \$13,684 Sharks 5,500 \$550 Sharks, Dogfishes 0 \$0 Shrimp, Brown 0 \$0 <					
Groupers 0 \$0 Herring, River 6,422,500 \$128,459 Herring, Thread 32,000 \$240 Kingfishes 1,398,600 \$126,800 Mackerel, King 0 \$0 Mackerel, Spanish 147,500 \$23,725 Menhaden, Atlantic 124,904,900 \$1,221,468 Mullet, Striped 3,220,800 \$357,194 Oysters 1,322,100 \$555,686 Perch, White 510,200 \$50,913 Perch, Yellow 34,900 \$3,490 Porgies 59,400 \$44,198 Scallop, Bay 71,600 \$38,906 Scup 0 \$0 Shad, American 1,100,300 \$339,970 Shad, Gizzard 0 \$0 Sharks 5,500 \$550 Sharks, Dogfishes 0 \$0 Shrimp, Brown 0 \$0 Shrimp, Pink 0 \$0 Shrimp, White 0 \$0 Spot <td< td=""><td></td><td></td><td></td></td<>					
Herring, River 6,422,500 \$128,459 Herring, Thread 32,000 \$240 Kingfishes 1,398,600 \$126,800 Mackerel, King 0 \$0 Mackerel, Spanish 147,500 \$23,725 Menhaden, Atlantic 124,904,900 \$1,221,468 Mullet, Striped 3,220,800 \$357,194 Oysters 1,322,100 \$555,686 Perch, White 510,200 \$50,913 Perch, Yellow 34,900 \$3,490 Porgies 59,400 \$44,198 Scallop, Bay 71,600 \$38,906 Scup 0 \$0 Shad, American 1,100,300 \$339,970 Shad, Gizzard 0 \$0 Sharks 5,500 \$550 Sharks 5,500 \$550 Sharks 5,500 \$550 Sharks, Dogfishes 0 \$0 Shrimp, Brown 0 \$0 Shrimp, Unclassified 8,311,200 \$1,999,358					
Herring, Thread 32,000 \$240 Kingfishes 1,398,600 \$126,800 Mackerel, King 0 \$0 Mackerel, Spanish 147,500 \$23,725 Menhaden, Atlantic 124,904,900 \$1,221,468 Mullet, Striped 3,220,800 \$357,194 Oysters 1,322,100 \$555,686 Perch, White 510,200 \$50,913 Perch, Yellow 34,900 \$3,490 Porgies 59,400 \$4,198 Scallop, Bay 71,600 \$38,906 Scup 0 \$0 Seatrout, Spotted 482,000 \$1143,719 Shad, American 1,100,300 \$339,970 Shad, Gizzard 0 \$0 Sharks 5,500 \$550 Sharks 5,500 \$550 Sharks, Dogfishes 0 \$0 Shrimp, Brown 0 \$0 Shrimp, Pink 0 \$0 Shrimp, White 0 \$0 Spot					
Kingfishes 1,398,600 \$126,800 Mackerel, King 0 \$0 Mackerel, Spanish 147,500 \$23,725 Menhaden, Atlantic 124,904,900 \$1,221,468 Mullet, Striped 3,220,800 \$357,194 Oysters 1,322,100 \$555,686 Perch, White 510,200 \$50,913 Perch, Yellow 34,900 \$3,490 Porgies 59,400 \$4,198 Scallop, Bay 71,600 \$38,906 Scup 0 \$0 Seatrout, Spotted 482,000 \$143,719 Shad, American 1,100,300 \$339,970 Shad, Gizzard 0 \$0 Shad, Hickory 294,900 \$13,684 Sharks 5,500 \$550 Sharks, Dogfishes 0 \$0 Shrimp, Brown 0 \$0 Shrimp, Pink 0 \$0 Shrimp, Unclassified 8,311,200 \$1,999,358 Shrimp, White 0 \$0	Herring, River				
Mackerel, King 0 \$0 Mackerel, Spanish 147,500 \$23,725 Menhaden, Atlantic 124,904,900 \$1,221,468 Mullet, Striped 3,220,800 \$357,194 Oysters 1,322,100 \$555,686 Perch, White 510,200 \$50,913 Perch, Yellow 34,900 \$3,490 Porgies 59,400 \$4,198 Scallop, Bay 71,600 \$38,906 Scup 0 \$0 Seatrout, Spotted 482,000 \$143,719 Shad, American 1,100,300 \$339,970 Shad, Gizzard 0 \$0 Shad, Hickory 294,900 \$13,684 Sharks 5,500 \$550 Sharks, Dogfishes 0 \$0 Shrimp, Brown 0 \$0 Shrimp, Pink 0 \$0 Shrimp, White 0 \$0 Shrimp, White 0 \$0 Spot 5,172,300 \$234,090 Spot <t< td=""><td></td><td></td><td></td></t<>					
Mackerel, Spanish 147,500 \$23,725 Menhaden, Atlantic 124,904,900 \$1,221,468 Mullet, Striped 3,220,800 \$357,194 Oysters 1,322,100 \$555,686 Perch, White 510,200 \$50,913 Perch, Yellow 34,900 \$3,490 Porgies 59,400 \$4,198 Scallop, Bay 71,600 \$38,906 Scup 0 \$0 Seatrout, Spotted 482,000 \$143,719 Shad, American 1,100,300 \$339,970 Shad, Gizzard 0 \$0 Shad, Hickory 294,900 \$13,684 Sharks 5,500 \$550 Sharks, Dogfishes 0 \$0 Shrimp, Brown 0 \$0 Shrimp, Pink 0 \$0 Shrimp, White 0 \$0 Shrimp, White 0 \$0 Spot 5,172,300 \$234,090 Spot 5,172,300 \$234,090 Spot	-	1,398,600			
Menhaden, Atlantic 124,904,900 \$1,221,468 Mullet, Striped 3,220,800 \$357,194 Oysters 1,322,100 \$555,686 Perch, White 510,200 \$50,913 Perch, Yellow 34,900 \$3,490 Porgies 59,400 \$4,198 Scallop, Bay 71,600 \$38,906 Scup 0 \$0 Seatrout, Spotted 482,000 \$1143,719 Shad, American 1,100,300 \$339,970 Shad, Gizzard 0 \$0 Sharks 5,500 \$550 Sharks, Dogfishes 0 \$0 Shellfish, Other 27,800 \$4,093 Shrimp, Brown 0 \$0 Shrimp, Unclassified 8,311,200 \$1,999,358 Shrimp, White 0 \$0 Spadefish 0 \$0 Spot 5,172,300 \$234,090 Swordfish 0 \$0 Shrimp, White 0 \$0 Spot					
Mullet, Striped 3,220,800 \$357,194 Oysters 1,322,100 \$555,686 Perch, White 510,200 \$50,913 Perch, Yellow 34,900 \$3,490 Porgies 59,400 \$4,198 Scallop, Bay 71,600 \$38,906 Scup 0 \$0 Seatrout, Spotted 482,000 \$143,719 Shad, American 1,100,300 \$339,970 Shad, Gizzard 0 \$0 Shad, Hickory 294,900 \$13,684 Sharks 5,500 \$550 Sharks, Dogfishes 0 \$0 Shellfish, Other 27,800 \$4,093 Shrimp, Brown 0 \$0 Shrimp, Unclassified 8,311,200 \$1,999,358 Shrimp, White 0 \$0 Spadefish 0 \$0 Spot 5,172,300 \$234,090 Swordfish 0 \$0 Spot 5,172,300 \$234,090 Swordfish <td< td=""><td>Mackerel, Spanish</td><td></td><td></td></td<>	Mackerel, Spanish				
Oysters 1,322,100 \$555,686 Perch, White 510,200 \$50,913 Perch, Yellow 34,900 \$3,490 Porgies 59,400 \$4,198 Scallop, Bay 71,600 \$38,906 Scup 0 \$0 Seatrout, Spotted 482,000 \$143,719 Shad, American 1,100,300 \$339,970 Shad, Gizzard 0 \$0 Shad, Hickory 294,900 \$13,684 Sharks 5,500 \$550 Sharks, Dogfishes 0 \$0 Shellfish, Other 27,800 \$4,093 Shrimp, Brown 0 \$0 Shrimp, Unclassified 8,311,200 \$1,999,358 Shrimp, White 0 \$0 Spadefish 0 \$0 Spot 5,172,300 \$234,090 Swordfish 0 \$0 Tilefishes 0 \$0 Tilefishes 0 \$0 Tunas 141,000 \$4,23	Menhaden, Atlantic				
Perch, White 510,200 \$50,913 Perch, Yellow 34,900 \$3,490 Porgies 59,400 \$4,198 Scallop, Bay 71,600 \$38,906 Scup 0 \$00 Seatrout, Spotted 482,000 \$143,719 Shad, American 1,100,300 \$339,970 Shad, Gizzard 0 \$0 Shad, Hickory 294,900 \$13,684 Sharks 5,500 \$550 Sharks, Dogfishes 0 \$0 Shellfish, Other 27,800 \$4,093 Shrimp, Brown 0 \$0 Shrimp, Pink 0 \$0 Shrimp, Unclassified 8,311,200 \$1,999,358 Shrimp, White 0 \$0 Snapper, Hog 4,400 \$132 Snappers 0 \$0 Spot 5,172,300 \$234,090 Swordfish 0 \$0 Spot 5,172,300 \$234,090 Swordfish 0	Mullet, Striped		\$357,194		
Perch, Yellow 34,900 \$3,490 Porgies 59,400 \$4,198 Scallop, Bay 71,600 \$38,906 Scup 0 \$0 Seatrout, Spotted 482,000 \$143,719 Shad, American 1,100,300 \$339,970 Shad, Gizzard 0 \$0 Shad, Hickory 294,900 \$13,684 Sharks 5,500 \$550 Sharks, Dogfishes 0 \$0 Shellfish, Other 27,800 \$4,093 Shrimp, Brown 0 \$0 Shrimp, Unclassified 8,311,200 \$1,999,358 Shrimp, White 0 \$0 Snapper, Hog 4,400 \$132 Snappers 0 \$0 Spot 5,172,300 \$234,090 Swordfish 0 \$0 Spot 5,172,300 \$234,090 Swordfish 0 \$0 Tilefishes 0 \$0 Tunas 141,000 \$4,231	Oysters	1,322,100	\$555,686		
Porgies 59,400 \$4,198 Scallop, Bay 71,600 \$38,906 Scup 0 \$0 Seatrout, Spotted 482,000 \$143,719 Shad, American 1,100,300 \$339,970 Shad, Gizzard 0 \$0 Shad, Gizzard 0 \$0 Shad, Hickory 294,900 \$13,684 Sharks 5,500 \$550 Sharks, Dogfishes 0 \$0 Shellfish, Other 27,800 \$4,093 Shrimp, Brown 0 \$0 Shrimp, Unclassified 8,311,200 \$1,999,358 Shrimp, Unclassified 8,311,200 \$1,999,358 Shrimp, White 0 \$0 Snapper, Hog 4,400 \$132 Snappers 0 \$0 Spot 5,172,300 \$234,090 Swordfish 0 \$0 Tilefishes 0 \$0 Tilefishes 0 \$0 Tunas 141,000 \$4,23	Perch, White	510,200	\$50,913		
Scallop, Bay 71,600 \$38,906 Scup 0 \$0 Seatrout, Spotted 482,000 \$143,719 Shad, American 1,100,300 \$339,970 Shad, Gizzard 0 \$0 Shad, Gizzard 0 \$0 Shad, Hickory 294,900 \$13,684 Sharks 5,500 \$550 Sharks, Dogfishes 0 \$0 Shellfish, Other 27,800 \$4,093 Shrimp, Brown 0 \$0 Shrimp, Pink 0 \$0 Shrimp, Unclassified 8,311,200 \$1,999,358 Shrimp, White 0 \$0 Snapper, Hog 4,400 \$132 Snappers 0 \$0 Spot 5,172,300 \$234,090 Swordfish 0 \$0 Tilefishes 0 \$0 Tilefishes 0 \$0 Tunas 141,000 \$4,231	Perch, Yellow	34,900	\$3,490		
Scup 0 \$0 Seatrout, Spotted 482,000 \$143,719 Shad, American 1,100,300 \$339,970 Shad, Gizzard 0 \$0 Shad, Gizzard 0 \$0 Shad, Hickory 294,900 \$13,684 Sharks 5,500 \$550 Sharks, Dogfishes 0 \$0 Shellfish, Other 27,800 \$4,093 Shrimp, Brown 0 \$0 Shrimp, Pink 0 \$0 Shrimp, White 0 \$0 Snapper, Hog 4,400 \$132 Snappers 0 \$0 Spot 5,172,300 \$234,090 Swordfish 0 \$0 Tilefishes 0 \$0 Tilegerfish 0 \$0 Swordfish 0 \$0 Shrimp, White 0 \$0 Spot 5,172,300 \$234,090 Swordfish 0 \$0 Tilefishes <	Porgies	59,400	\$4,198		
Scup 0 \$0 Seatrout, Spotted 482,000 \$143,719 Shad, American 1,100,300 \$339,970 Shad, Gizzard 0 \$0 Shad, Gizzard 0 \$0 Shad, Hickory 294,900 \$13,684 Sharks 5,500 \$550 Sharks, Dogfishes 0 \$0 Shellfish, Other 27,800 \$4,093 Shrimp, Brown 0 \$0 Shrimp, Pink 0 \$0 Shrimp, White 0 \$0 Snapper, Hog 4,400 \$132 Snappers 0 \$0 Spot 5,172,300 \$234,090 Swordfish 0 \$0 Tilefishes 0 \$0 Tilegerfish 0 \$0 Swordfish 0 \$0 Shrimp, White 0 \$0 Spot 5,172,300 \$234,090 Swordfish 0 \$0 Tilefishes <	Scallop, Bay	71,600	\$38,906		
Shad, American 1,100,300 \$339,970 Shad, Gizzard 0 \$0 Shad, Hickory 294,900 \$13,684 Sharks 5,500 \$550 Sharks, Dogfishes 0 \$0 Shellfish, Other 27,800 \$4,093 Shrimp, Brown 0 \$0 Shrimp, Pink 0 \$0 Shrimp, White 0 \$0 Snapper, Hog 4,400 \$132 Snappers 0 \$0 Spot 5,172,300 \$234,090 Swordfish 0 \$0 Tilefishes 0 \$0 Triggerfish 0 \$0 Wahoo 0 \$0	Scup	-	\$0		
Shad, American 1,100,300 \$339,970 Shad, Gizzard 0 \$0 Shad, Hickory 294,900 \$13,684 Sharks 5,500 \$550 Sharks, Dogfishes 0 \$0 Shellfish, Other 27,800 \$4,093 Shrimp, Brown 0 \$0 Shrimp, Pink 0 \$0 Shrimp, White 0 \$0 Snapper, Hog 4,400 \$132 Snappers 0 \$0 Spot 5,172,300 \$234,090 Swordfish 0 \$0 Tilefishes 0 \$0 Triggerfish 0 \$0 Wahoo 0 \$0	Seatrout, Spotted	482,000	\$143,719		
Shad, Gizzard 0 \$0 Shad, Hickory 294,900 \$13,684 Sharks 5,500 \$550 Sharks, Dogfishes 0 \$0 Shellfish, Other 27,800 \$4,093 Shrimp, Brown 0 \$0 Shrimp, Pink 0 \$0 Shrimp, Unclassified 8,311,200 \$1,999,358 Shrimp, White 0 \$0 Snapper, Hog 4,400 \$132 Snappers 0 \$0 Spot 5,172,300 \$234,090 Swordfish 0 \$0 Tilefishes 0 \$0 Tunas 141,000 \$4,231		1,100,300			
Shad, Hickory 294,900 \$13,684 Sharks 5,500 \$550 Sharks, Dogfishes 0 \$0 Shellfish, Other 27,800 \$4,093 Shrimp, Brown 0 \$0 Shrimp, Pink 0 \$0 Shrimp, Unclassified 8,311,200 \$1,999,358 Shrimp, White 0 \$0 Snapper, Hog 4,400 \$132 Snappers 0 \$0 Spadefish 0 \$0 Spot 5,172,300 \$234,090 Swordfish 0 \$0 Tilefishes 0 \$0 Tunas 141,000 \$4,231 Wahoo 0 \$0	Shad, Gizzard	0	\$0		
Sharks 5,500 \$550 Sharks, Dogfishes 0 \$0 Shellfish, Other 27,800 \$4,093 Shrimp, Brown 0 \$0 Shrimp, Pink 0 \$0 Shrimp, Unclassified 8,311,200 \$1,999,358 Shrimp, White 0 \$0 Snapper, Hog 4,400 \$132 Snappers 0 \$0 Spadefish 0 \$0 Swordfish 0 \$0 Tilefishes 0 \$0 Tunas 141,000 \$4,231		294,900	\$13,684		
Sharks, Dogfishes 0 \$0 Shellfish, Other 27,800 \$4,093 Shrimp, Brown 0 \$0 Shrimp, Pink 0 \$0 Shrimp, Unclassified 8,311,200 \$1,999,358 Shrimp, White 0 \$0 Snapper, Hog 4,400 \$132 Snappers 0 \$0 Spadefish 0 \$0 Spot 5,172,300 \$234,090 Swordfish 0 \$0 Tilefishes 0 \$0 Tunas 141,000 \$4,231 Wahoo 0 \$0					
Shellfish, Other 27,800 \$4,093 Shrimp, Brown 0 \$0 Shrimp, Pink 0 \$0 Shrimp, Unclassified 8,311,200 \$1,999,358 Shrimp, White 0 \$0 Snapper, Hog 4,400 \$132 Snappers 0 \$0 Spadefish 0 \$0 Spot 5,172,300 \$234,090 Swordfish 0 \$0 Tilefishes 0 \$0 Tunas 141,000 \$4,231 Wahoo 0 \$0					
Shrimp, Brown 0 \$0 Shrimp, Pink 0 \$0 Shrimp, Unclassified 8,311,200 \$1,999,358 Shrimp, White 0 \$0 Snapper, Hog 4,400 \$132 Snappers 0 \$0 Spadefish 0 \$0 Spot 5,172,300 \$234,090 Swordfish 0 \$0 Tilefishes 0 \$0 Triggerfish 0 \$0 Wahoo 0 \$0					
Shrimp, Pink 0 \$0 Shrimp, Unclassified 8,311,200 \$1,999,358 Shrimp, White 0 \$0 Snapper, Hog 4,400 \$132 Snappers 0 \$0 Spadefish 0 \$0 Spot 5,172,300 \$234,090 Swordfish 0 \$0 Tilefishes 0 \$0 Triggerfish 0 \$0 Wahoo 0 \$0					
Shrimp, Unclassified 8,311,200 \$1,999,358 Shrimp, White 0 \$0 Snapper, Hog 4,400 \$132 Snappers 0 \$0 Spadefish 0 \$0 Spot 5,172,300 \$234,090 Swordfish 0 \$0 Tilefishes 0 \$0 Triggerfish 0 \$0 Wahoo 0 \$0	•				
Shrimp, White 0 \$0 Snapper, Hog 4,400 \$132 Snappers 0 \$0 Spadefish 0 \$0 Spot 5,172,300 \$234,090 Swordfish 0 \$0 Tilefishes 0 \$0 Triggerfish 0 \$0 Wahoo 0 \$0					
Snapper, Hog 4,400 \$132 Snappers 0 \$0 Spadefish 0 \$0 Spot 5,172,300 \$234,090 Swordfish 0 \$0 Tilefishes 0 \$0 Triggerfish 0 \$0 Wahoo 0 \$0		_			
Snappers 0 \$0 Spadefish 0 \$0 Spot 5,172,300 \$234,090 Swordfish 0 \$0 Tilefishes 0 \$0 Triggerfish 0 \$0 Tunas 141,000 \$4,231 Wahoo 0 \$0					
Spadefish 0 \$0 Spot 5,172,300 \$234,090 Swordfish 0 \$0 Tilefishes 0 \$0 Triggerfish 0 \$0 Tunas 141,000 \$4,231 Wahoo 0 \$0		-			
Spot 5,172,300 \$234,090 Swordfish 0 \$0 Tilefishes 0 \$0 Triggerfish 0 \$0 Tunas 141,000 \$4,231 Wahoo 0 \$0					
Swordfish 0 \$0 Tilefishes 0 \$0 Triggerfish 0 \$0 Tunas 141,000 \$4,231 Wahoo 0 \$0		-			
Tilefishes 0 \$0 Triggerfish 0 \$0 Tunas 141,000 \$4,231 Wahoo 0 \$0					
Triggerfish 0 \$0 Tunas 141,000 \$4,231 Wahoo 0 \$0		-			
Tunas 141,000 \$4,231 Wahoo 0 \$0					
Wahoo 0 \$0					
vveakīisn 1.567.400 \$155.245					
.,_0.,.00, _ 10	vveakrisn	1,567,400	\$155,245		

Table II.3	Commercial landings of select species of finfish and shellfish (continued).

	-	2022		2021 2020				2020		
Species	Participants	Trips	Vessels	Participants	Trips	Vessels	Participants	Trips	Vessels	
Amberjack	78	724	84	89	797	100	<u>99</u>	850	110	
Bass, Sea	97	822	110	135	862	150	145	903	164	
Bass, Striped	100	587	86	130	1,008	108	163	3,394	164	
Blue Crabs, Hard	470	24,313	530	539	30,003	650	540	32,219	670	
Blue Crabs, Peeler	249	6,903	296	299	9,312	354	311	8,361	372	
Blue Crabs, Soft	146	3,431	160	145	3,855	164	149	3,834	170	
Bluefish	565	8,252	634	573	8,368	643	649	3,834 8,874	741	
Catfishes	277	8,252 7,044	291	328	0,300 7,480	340	315	6,690	327	
Clams, Hard	292	6,652	228	278	5,640	236	302	5,799	237	
Croaker, Atlantic	435	4,755	471	405	4,188	454	426	3,985	478	
Dolphinfish	108	382	113	102	354	106	139	397	144	
Drum, Red	551	6,717	594	593	7,879	649	617	7,525	671	
Eel, American	20	57	19	19	71	20	19	73	20	
Finfish, Other	948	12,971	1,048	990	12,797	1,090	989	12,116	1,104	
Flounder, Southern	476	1,888	482	541	3,142	564	522	3,486	534	
Flounder, Summer	75	244	78	129	394	135	135	503	144	
Goosefish	31	56	32	62	113	65	64	149	68	
Groupers	73	1,041	83	84	1,121	91	94	1,232	111	
Herring, River	0	0	0	0	0	0	0	0	0	
Herring, Thread	4	21	4	3	20	3	4	40	4	
Mackerel, King	167	1,216	181	215	1,515	226	220	1,904	243	
Mackerel, Spanish	416	4,758	467	442	5,176	494	474	5,171	533	
Menhaden, Atlantic	233	2,096	256	178	1,585	200	218	2,107	223	
Mullet, Sea	502	5,694	552	543	6,284	594	552	6,144	612	
Mullet, Striped	671	11,371	744	664	11,445	747	610	9,074	697	
Oysters	600	16,575	554	564	14,936	539	566	13,227	531	
Perch, White	274	3,779	291	251	3,543	277	263	3,264	271	
Perch, Yellow	88	535	87	81	465	81	77	510	82	
Porgies	58	526	61	74	630	82	77	700	88	
Scallop, Bay	2	2	2	0	0	0	2	7	1	
Scup	17	23	16	35	54	37	39	56	39	
Seatrout, Spotted	707	12,238	778	676	12,100	766	719	11,462	820	
Shad, American	82	303	74	126	771	112	127	849	116	
Shad, Gizzard	87	766	77	94	1,243	87	98	1,717	96	
Shad, Hickory	164	1,153	166	184	1,436	189	142	1,137	135	
Sharks	113	1,136	127	104	1,361	114	113	1,353	117	
Sharks, Dogfishes	62	237	68	54	235	54	65	570	71	
Shellfish, Other	251	2,215	239	275	2,376	284	288	2,519	292	
Shrimp	299	3,429	329	373	5,575	409	397	6,215	453	
Snapper, Hog	233	142	31	22	137	26	30	166	38	
Snappers	72	920	79	80	995	88	90	1,073	105	
	117	474	121	99	489	107	90 69	349	74	
Spadefish	474		517			498				
Spot Swordfich		5,108		451	5,199		519	5,537	581	
Swordfish	33	379	31	28	295	26	44	337	42	
Tilefishes	65	612	67	73	608	76	71	581	79	
Triggerfish T	74	723	79	76	715	85	84	811	97	
Tunas	326	2,757	347	328	2,542	353	430	3,545	467	
Wahoo	64	118	65	58	105	56	72	145	74	
Weakfish	431	4,275	471	371	3,704	414	422	4,654	475	

Table II.4 Number of participants, trips, and vessels for specific species.

	•	2019	• •		2018		,	2017	
Species	Dorticipanto		Vessele	Dortioinonto		Vessele	Dorticipanto		Vessela
<u>Species</u> Amberjack	Participants 99	Trips 776	Vessels 110	Participants 87	Trips 701	Vessels 98	Participants 86	Trips 660	Vessels 89
Bass, Sea	175	1,235	195	186	1,284	203	187	1,530	197
Bass, Striped	173	3,328	193	274	4,397	203	274	3,525	285
Blue Crabs, Hard	623	34,720	715	656	33,359	740	704	37,392	831
Blue Crabs, Peeler	351	9,070	404	375	7,818	399	385	9,246	438
Blue Crabs, Soft	164	4,050	177	169	3,822	176	203	9,240 4,737	230
Bluefish			704						749
Catfishes	623 301	7,408		601	6,427	663	679	8,005	49
		6,323 8,635	306	379	6,917	390	390	7,286	
Clams, Hard	318		266	462	12,828	367	559	19,037	401
Croaker, Atlantic	366	3,056	397	365	2,405	388	470	3,794	507
Dolphinfish	167	719	177	188	705	190	182	764	182
Drum, Red	432	3,553	472	579	7,207	644	705	10,150	778
Eel, American	19	56	22	20	69	20	32	100	32
Finfish, Other	1,101	13,936	1,210	1,145	15,064	1,264	1,280	19,226	1,436
Flounder, Southern	781	10,041	874	912	13,325	980	1,050	17,985	1,154
Flounder, Summer	211	586	222	222	552	228	247	832	264
Goosefish	97	229	101	100	210	102	91	180	96
Groupers	111	1,549	123	97	1,321	110	98	1,273	101
Herring, River	0	0	0	0	0	0	0	0	0
Herring, Thread	5	49	5	5	67	5	8	65	9
Mackerel, King	219	1,937	243	187	1,493	209	208	1,744	223
Mackerel, Spanish	408	3,298	445	343	3,086	378	313	2,783	341
Menhaden, Atlantic	184	1,795	200	254	2,348	267	282	2,619	304
Mullet, Sea	530	5,733	587	515	4,367	549	647	6,893	723
Mullet, Striped	632	6,912	727	687	6,798	747	760	7,745	842
Oysters	600	14,718	522	623	12,447	523	810	17,504	647
Perch, White	231	2,433	247	269	2,639	273	298	3,332	335
Perch, Yellow	80	463	81	96	591	94	113	697	124
Porgies	89	837	100	87	776	98	89	710	92
Scallop, Bay	1	2	1	0	0	0	0	0	0
Scup	62	96	63	58	83	60	50	76	51
Seatrout, Spotted	694	8,553	811	536	3,726	578	841	9,759	919
Shad, American	132	981	118	131	910	126	188	1,347	179
Shad, Gizzard	116	1,625	98	115	1,541	107	83	1,048	82
Shad, Hickory	168	1,265	162	149	1,027	141	203	1,568	202
Sharks	110	1,168	125	114	1,153	125	137	1,224	137
Sharks, Dogfishes	74	495	81	95	629	98	86	369	86
Shellfish, Other	376	3,062	381	467	4,260	461	628	7,467	623
Shrimp	379	5,916	429	475	6,096	509	505	9,572	575
Snapper, Hog	32	194	38	31	152	34	32	139	35
Snappers	106	1,421	119	92	1,235	104	88	1,033	91
Spadefish	96	475	99	87	414	87	165	1,006	177
Spot	474	4,016	534	462	3,354	498	567	4,646	617
Swordfish	44	289	44	30	258	29	28	259	26
Tilefishes	76	618	79	73	523	78	74	511	76
Triggerfish	93	793	100	102	952	112	107	1,042	111
Tunas	395	3,326	422	340	2,747	358	389	3,507	418
Wahoo	121	265	122	103	235	105	106	261	105
Weakfish	399	4,463	438	370	3,130	399	498	4,644	546

	2016		2015			2014			
o .			N/ 1	<u> </u>) (I	D (: :)		N/ 1
Species	Participants	Trips	Vessels	Participants	Trips	Vessels	Participants	Trips	Vessels
Amberjack	78 168	736 1,516	81 180	84 170	688 1,481	87 180	94 180	807 1,720	96 189
Bass, Sea Bass, Striped	280	4,931	271	337	4,852	341	331	3,660	325
Blue Crabs, Hard	864	4,931	1,021	883	4,652 52,058	1,092	887	51,222	1,052
Blue Crabs, Peeler	477	40,570	552	534		611	534	14,096	600
	237	6,071	259	241	13,481 5,509	270	259		290
Blue Crabs, Soft Bluefish	571	6,903	259 596		5,509 6,405	604	682	5,712 7,672	290 754
Catfishes	422	7,579	430	549 448	8,186	487	405	6,404	428
			430				405 607		420
Clams, Hard	626 489	20,466 3,675	436 511	650 557	21,393 4,398	456 583		19,644	754
Croaker, Atlantic	184	780	188	557	4,396	172	685	6,346 911	
Dolphinfish	464			160		493	185 554		195
Drum, Red		4,777	495	451	4,126			3,924	570
Eel, American	26	89	26	29	129	32	34	154	39
Finfish, Other	1,191	15,709	1,285	1,185	15,977	1,306	1,252	15,531	1,371
Flounder, Southern	945	13,378	1,004	1,032	13,881	1,126	1,222	18,121	1,321
Flounder, Summer	247	883	261	208	724	216	217	777	222
Goosefish	111	277	116	88	203	93	97	290	102
Groupers	94	1,329	96	100	1,232	104	108	1,352	113
Herring, River	0	0	0	0	0	0	6	13	5
Herring, Thread	3	36	3	5	105	5	5	66	5
Mackerel, King	195	1,431	208	195	1,389	205	202	1,840	216
Mackerel, Spanish	339	3,062	361	305	2,966	325	357	3,108	390
Menhaden, Atlantic	291	2,580	294	309	2,673	325	359	3,195	377
Mullet, Sea	601	6,449	656	601	6,004	662	684	7,294	764
Mullet, Striped	688	6,825	735	751	7,339	823	864	8,368	925
Oysters	841	16,402	670	868	17,142	705	970	20,520	800
Perch, White	298 147	4,398	313	338	4,182	365 172	319	3,937	334
Perch, Yellow		1,443 724	142	163	1,781		169	1,973	181
Porgies	79		79	85	723	88	96	848	101
Scallop, Bay	0	0	0	0	0	0	0	0	0
Scup	44	70	47	42	59	45	45	86	49
Seatrout, Spotted	685	7,152	740	626	4,833	682	849	7,223	905
Shad, American	157	1,088	151	200	1,510	189	209	1,594	201
Shad, Gizzard	98	1,236	96	91	842	79	55	476	50
Shad, Hickory	197	1,667	191	244	1,875	243	206	1,796	205
Sharks	150	1,508	148	136	1,172	143	126	1,219	128
Sharks, Dogfishes	109	813	108	124	1,180	133	143	1,718	156
Shellfish, Other	636	6,872	610	690	7,913	659	688	8,214	679
Shrimp	517	9,728	565	495	8,182	558	417	6,477	467
Snapper, Hog	21	134	25	31	130	36	29	127	33
Snappers	77	771	78	80	664	81	88	748	90
Spadefish	130	506	129	118	607	121	134	609	142
Spot Swardfish	482	3,481	524	588	4,349	626	787	7,590	859
Swordfish	32	241	30	26	252	27	31	283	31
Tilefishes	73	606	70	60	223	59	67	324	69
Triggerfish	84	756	87	74	581	75	57	325	58
Tunas	356	2,949	367	373	2,742	389	344	3,207	371
Wahoo	112	288	115	106	214	108	95	221	100
Weakfish	443	4,437	479	469	4,467	506	582	5,885	637

	•	2013			2012		,	2011	
Species	Darticipanta		Vessele	Dortioinanto		Veccele	Darticipanta		Vessela
Species	Participants 95	Trips 616	Vessels 97	Participants 100	Trips 659	Vessels 98	Participants	Trips 695	Vessels 92
Amberjack	132	1,204	139	100	840	133	92 158	588	92 166
Bass, Sea							494		489
Bass, Striped Blue Crabs, Hard	350	3,648	348	329	4,207	315		5,569	
	815	46,739	968	837	46,891	988	883	48,226	1,047
Blue Crabs, Peeler	502	13,687	601	505	10,748	576	511	8,081	572
Blue Crabs, Soft	253	6,393	281	228	5,812	243	209	4,308	219
Bluefish	742	8,282	793	676	8,215	741	699	8,444	775
Catfishes	462	8,565	491	416	7,134	429	384	5,745	400
Clams, Hard	517	16,496	415	489	16,793	394	565	17,597	419
Croaker, Atlantic	677	5,629	720	626	5,316	674	549	4,838	602
Dolphinfish	193	953	204	190	964	194	194	861	204
Drum, Red	977	15,872	1,065	576	4,273	627	550	5,187	595
Eel, American	27	82	27	38	186	38	37	138	41
Finfish, Other	1,459	21,573	1,600	1,339	20,420	1,508	1,196	15,643	1,298
Flounder, Southern	1,286	23,585	1,439	1,202	20,926	1,333	1,040	15,810	1,141
Flounder, Summer	189	741	196	185	636	190	184	658	193
Goosefish	56	107	60	84	247	86	76	234	81
Groupers	104	1,313	108	106	1,317	105	102	1,394	105
Herring, River	12	19	11	10	18	8	16	30	14
Herring, Thread	5	26	5	3	70	3	5	28	5
Mackerel, King	230	1,382	240	245	1,407	243	245	1,416	252
Mackerel, Spanish	340	2,846	359	361	3,703	394	336	3,610	357
Menhaden, Atlantic	359	2,534	382	309	2,166	332	294	1,905	312
Mullet, Sea	742	8,122	801	678	6,843	738	608	5,028	657
Mullet, Striped	971	9,802	1,063	890	8,433	967	827	7,578	903
Oysters	908	18,576	747	961	16,534	761	1,115	22,641	932
Perch, White	375	4,983	400	356	4,060	369	325	3,653	339
Perch, Yellow	170	1,946	183	166	1,359	172	172	1,490	177
Porgies	86	857	88	92	881	90	92	992	96
Scallop, Bay	23	41	22	0	0	0	0	0	0
Scup	26	41	28	11	13	11	45	81	48
Seatrout, Spotted	1,093	15,302	1,229	945	9,459	1,056	673	4,402	728
Shad, American	226	2,984	225	250	3,252	243	234	2,889	236
Shad, Gizzard	73	762	62	86	1,074	83	75	866	68
Shad, Hickory	305	2,829	303	255	2,204	263	232	1,692	233
Sharks	149	1,118	153	171	1,529	175	128	956	130
Sharks, Dogfishes	146	1,517	158	225	1,852	235	208	1,819	213
Shellfish, Other	639	8,784	658	615	8,000	616	547	6,305	531
Shrimp	454	8,691	500		8,922	517	390	5,359	408
Snapper, Hog	21	112	24	25	126	27	27	132	28
Snappers	76	724	80	81	641	78	79	654	82
Spadefish	193	844	199	189	1,062	195	138	624	144
	827		899			657			
Spot Swardfish		7,393		598	4,115		679	5,502	751
Swordfish	33	371	33	28	303	28	29	267	30
Tilefishes	70	400	69	73	418	69	55	258	56
Triggerfish	104	562	106	102	822	99	97	955	99
Tunas	347	2,774	361	360	2,852	372	278	1,948	295
Wahoo	128	271	128	108	281	110	108	194	109
Weakfish	697	7,119	754	582	5,487	638	460	3,986	497

	•	2010	• •		2009		• 	2008	
Species	Participants	Trips	Vessels	Participants	Trips	Vessels	Participants	Trips	Vessels
Amberjack	141	905	143	256	1,353	261	248	1,554	265
Bass, Sea	198	1,124	203	274	1,941	296	240	1,784	314
Bass, Striped	492	7,199	498	484	4,784	495	636	4,394	606
Blue Crabs, Hard	944	49,620	1,115	943	53,929	1,113	857	46,152	1,014
Blue Crabs, Peeler	551	10,530	616	561	12,644	617	525	12,726	588
Blue Crabs, Soft	238	5,621	251	245	5,911	267	245	6,334	272
	677		741	834			831		910
Bluefish		8,104			9,175	918		9,300	
Catfishes	448	7,194	473	487	9,295	536	427	7,894	452
Clams, Hard	698	20,874	484	738	21,479	523	776	23,126	557
Croaker, Atlantic	752	7,274	816	757	7,189	834	659	6,105	715
Dolphinfish	241	987	248	320	1,432	329	283	1,127	295
Drum, Red	678	8,884	749	802	11,646	883	827	12,002	899
Eel, American	37	163	39	35	128	36	23	64	25
Finfish, Other	1,271	16,358	1,383	1,436	21,937	1,597	1,458	21,143	1,614
Flounder, Southern	1,182	20,408	1,329	1,300	29,395	1,464	1,235	28,964	1,410
Flounder, Summer	224	1,015	226	239	1,184	249	224	998	234
Goosefish	88	240	91	104	359	112	106	376	111
Groupers	148	1,808	152	243	2,474	258	274	2,728	292
Herring, River	16	41	17	14	27	13	9	25	11
Herring, Thread	0	0	0	0	0	0	0	0	0
Mackerel, King	300	1,615	308	486	3,267	509	458	3,412	478
Mackerel, Spanish	408	3,606	431	555	4,028	600	416	2,429	438
Menhaden, Atlantic	261	1,632	280	297	2,062	313	310	1,896	322
Mullet, Sea	653	6,134	713	751	7,199	828	760	7,233	834
Mullet, Striped	896	9,953	990	870	8,423	963	833	8,343	908
Oysters	1,181	24,612	1,009	953	17,233	800	874	16,295	713
Perch, White	351	4,150	360	370	5,188	410	357	5,153	388
Perch, Yellow	172	1,989	168	189	2,341	204	164	1,788	173
Porgies	120	1,065	122	168	1,218	173	213	1,521	225
Scallop, Bay	3	5	2	208	1,094	165	0	0	0
Scup	38	63	41	27	55	28	36	90	39
Seatrout, Spotted	726	6,540	809	966	11,889	1,086	921	10,600	1,026
Shad, American	296	3,568	291	219	2,739	223	235	2,344	237
Shad, Gizzard	92	802	80	38	569	38	42	479	42
Shad, Hickory	286	2,045	283	238	1,929	241	261	2,186	263
Sharks	117	925	117	114	862	116	120	893	123
Sharks, Dogfishes	174	1,579	186	190	1,505	195	117	932	117
Shellfish, Other	522	5,966	502	594	6,626	574	574	6,878	555
Shrimp	484	7,861	530	459	7,770	506	515	8,079	556
Snapper, Hog	39	168	38	49	194	50	58	266	59
Snappers	107	661	106	190	1,469	196	223	1,874	238
Spadefish	122	485	124	185	1,125	203	188	894	194
Spot	652	483	711	948	8,888	1,064	821	7,095	899
Swordfish	23	4,773	22	21	221	1,004	26	222	29
Tilefishes	69	546	67	77	582	78	72 197	533	72
Triggerfish	142	1,193	141	217	1,615	229	187	1,558	200
Tunas	312	2,031	318	462	2,832	474	437	2,677	445
Wahoo	86	160	87	115	229	116	108	199	114
Weakfish	534	4,776	575	675	4,718	731	756	6,404	823

	-	2007			2006			2005	
Species	Participants	Trips	Vessels	Participants	Trips	Vessels	Participants	Trips	Vessels
Amberjack	239	1,477	254	159	1,028	170	147	949	161
Bass, Sea	304	1,841	329	265	2,196	290	266	1,886	290
Bass, Striped	812	8,240	716	614	7,962	655	1,028	10,877	985
Blue Crabs, Hard	890	47,135	1,018	945	46,790	1,074	1,143	56,191	1,332
Blue Crabs, Peeler	548	12,457	603	547	9,013	599	722	11,941	791
Blue Crabs, Soft	270	6,818	284	241	5,753	260	286	6,655	319
Bluefish	768	9,736	848	733	8,778	812	784	8,376	876
Catfishes	490	8,905	535	463	8,042	513	486	7,480	539
Clams, Hard	895	27,964	632	840	24,970	606	899	23,519	690
Croaker, Atlantic	691	5,948	750	637	5,900	701	682	6,510	747
Dolphinfish	335	1,305	345	258	972	273	233	877	251
Drum, Red	806	12,431	901	748	9,985	842	696	8,307	797
Eel, American	34	137	36	29	142	32	36	223	40
Finfish, Other	1,439	20,727	1,611	1,335	18,292	1,474	1,164	14,015	1,291
Flounder, Southern	1,248	28,397	1,428	1,182	26,202	1,369	1,177	23,374	1,359
Flounder, Summer	245	1,283	262	241	1,230	249	228	1,082	238
Goosefish	113	433	118	120	499	128	103	367	107
Groupers	268	2,890	288	212	2,227	235	186	2,025	203
Herring, River	10	2,030	9	99	1,029	104	144	1,792	154
Herring, Thread	0	0	0	2	1,029	2	3	13	3
Mackerel, King	547	4,540	601	448	3,913	487	448	3,741	476
Mackerel, Spanish	401	2,755	424	332	2,479	352	365	2,712	389
Menhaden, Atlantic	316	3,059	344	355	4,162	386	392	3,976	430
Mullet, Sea	662	6,892	747	653	6,613	719	576	5,082	627
Mullet, Striped	817	9,155	916	794	7,819	894	819	3,082 8,041	922
Oysters	873	15,738	707	789	14,326	666	726	12,111	628
Perch, White	387	4,907	409	363	4,792	400	386	4,821	420
Perch, Yellow	142	1,427	144	131	1,223	145	155	1,180	160
Porgies	209	1,477	223	156	1,225	143	155	1,132	164
Scallop, Bay	0	0	0	0	0	0	0	0	0
Scup	38	67	39	44	108	46	49	103	51
Seatrout, Spotted	859	11,092	978	875	9,640	973	732	5,823	817
Shad, American	280	3,689	283	263	3,641	272	328	3,791	341
Shad, Gizzard	88	878	81	203 65	870	62	92	893	94
Shad, Hickory	233	1,769	237	257	2,062	251	299	2,302	308
Sharks	129	845	135	116	924	124	117	906	120
Sharks, Dogfishes	123	988	135	81	924 845	88	88	662	94
Shellfish, Other	535	6,092	518	467	5,261	473	450	4,426	446
Shrimp	482	9,287	534	407	8,021	475	400	6,578	440
Snapper, Hog	60	209	61	440 56	221	60	400 51	247	55
Snappers	214	1,691	231	157	1,306	170	163	1,266	171
	182	974	190	203	1,144	221	186	1,200	206
Spadefish Spot	813	974 7,600	905	203 892	8,612	987	920	9,637	
Spot Swordfish	27	292	905 26	20	258	22	920 25	9,637	1,036 25
	55	292 417	26 58	20 51	258 395	52	25 54	391	25 54
Tilefishes	198		208			158			
Triggerfish		1,415		146	1,158		132	1,080	144
Tunas Wabaa	430	3,322	457	438	3,192	460	474	2,624	493
Wahoo Weekfish	173	385	177	135	260	139	134	248	141
Weakfish	703	6,092	771	716	7,240	796	726	7,804	798

	•	2004	• •		2003		,	2002	
Spacios	Participants	Trips	Vessels	Participants	Trips	Vessels	Participants	Trips	Vessels
<u>Species</u> Amberjack	166	941	175	Participants 184	1,117	196	Participants 176	1,178	183
Bass, Sea	285	2,216	308	279	2,063	296	305	2,480	327
Bass, Striped	846	9,347	891	771	11,455	894	814	11,278	948
Blue Crabs, Hard	1,430	74,171	1,641	1,510	83,769	1,833	1,597	82,083	1,900
Blue Crabs, Peeler	778	12,728	857	850	15,027	984	919	16,353	1,071
Blue Crabs, Soft	357	7,174	386	429	10,683	477	449	13,445	505
Bluefish	749	8,031	819	760	8,594	869	885	10,133	1,004
Catfishes	467	7,995	524	760 565	10,729	663	507	10,133	616
	1,067	30,429	754	1,206	30,837	848		35,597	922
Clams, Hard	826	7,878	916	796		892	1,411	8,815	
Croaker, Atlantic					7,361		957		1,081
Dolphinfish	291	1,116	312	255	963	275	318	1,434	336
Drum, Red	513	3,543	563	682	6,845	798	737	6,709	841
Eel, American	55	353	60	67	427	72	49	287	51
Finfish, Other	1,296	15,258	1,415	1,411	18,579	1,639	1,641	23,573	1,874
Flounder, Southern	1,361	27,072	1,569	1,438	27,514	1,708	1,584	33,409	1,881
Flounder, Summer	296	1,948	299	269	1,797	281	262	1,737	273
Goosefish	160	597	161	142	651	149	140	642	143
Groupers	196	2,039	215	204	2,108	223	208	2,677	219
Herring, River	136	1,503	148	180	2,087	205	146	1,902	163
Herring, Thread	0	0	0	1	3	1	2	9	2
Mackerel, King	446	3,227	484	405	2,752	455	447	3,155	479
Mackerel, Spanish	297	2,189	314	335	2,485	369	478	3,261	521
Menhaden, Atlantic	334	3,271	362	390	4,312	446	420	6,089	476
Mullet, Sea	665	6,783	717	620	6,750	697	663	6,474	739
Mullet, Striped	796	7,829	884	920	9,616	1,051	1,032	10,622	1,171
Oysters	725	11,889	608	636	9,282	530	644	9,061	540
Perch, White	362	5,049	405	439	8,070	519	429	7,595	510
Perch, Yellow	181	1,896	201	259	3,491	298	226	3,156	275
Porgies	131	1,077	148	146	1,216	159	156	1,409	163
Scallop, Bay	1	2	1	68	243	58	74	335	68
Scup	36	84	37	18	26	17	2	4	2
Seatrout, Spotted	713	5,736	783	817	5,963	935	989	8,855	1,146
Shad, American	359	3,947	365	422	4,574	458	401	4,292	432
Shad, Gizzard	66	990	64	68	1,027	73	84	1,478	93
Shad, Hickory	313	2,325	324	295	2,004	316	272	1,781	280
Sharks	151	828	153	131	1,014	137	156	1,111	163
Sharks, Dogfishes	122	809	119	82	502	86	65	469	67
Shellfish, Other	550	5,676	505	561	6,819	538	558	5,660	547
Shrimp	584	11,881	625	599	14,057	673	798	18,342	884
Snapper, Hog	52	218	59	50	282	54	67	306	70
Snappers	158	1,202	175	136	1,131	144	173	1,715	181
Spadefish	179	1,146	193	158	663	170	215	1,152	232
Spot	1,044	10,573	1,157	1,065	10,996	1,203	1,260	13,128	1,432
Swordfish	22	182	22	23	173	23	26	182	25
Tilefishes	43	346	47	46	431	50	63	578	66
Triggerfish	156	1,268	167	122	1,083	131	177	1,385	186
Tunas	578	3,257	607	442	2,672	476	411	2,869	433
Wahoo	152	337	158	144	306	148	147	299	156
Weakfish	792	8,554	882	818	8,791	936	970	10,092	1,098

	2001 2000					1999			
Species	Participants	Trips	Vessels	Participants	Trips	Vessels	Participants	Trips	Vessels
Amberjack	196	1,247	210	205	1,331	227	201	1,356	239
Bass, Sea	292	2,624	319	309	2,314	360	376	3,021	455
Bass, Striped	751	12,066	885	698	11,706	847	699	9,021	855
Blue Crabs, Hard	1,719	96,742	2,265	1,671	94,034	2,212	1,832	105,028	2,875
Blue Crabs, Peeler	1,007	25,159	1,238	1,001	26,008	1,214	1,002	25,951	1,394
Blue Crabs, Soft	534	15,966	620	524	14,785	628	513	12,888	682
Bluefish	945	10,900	1,097	959	11,643	1,108	974	12,000	1,189
Catfishes	584	12,296	720	630	12,213	767	636	14,376	877
Clams, Hard	1,828	48,759	1,210	1,640	41,989	1,279	1,486	32,889	1,374
Croaker, Atlantic	1,123	12,954	1,299	1,040	11,810	1,275	1,116	12,980	1,463
Dolphinfish	305	1,199	317	272	1,238	289	331	1,423	367
Drum, Red	781	8,863	905	981	9,753	1,151	909	10,603	1,222
Eel, American	71	460	81	108	576	1,131	101	574	119
Finfish, Other	1,547	20,259	1,809	1,707	24,043	2,004	1,734	25,630	2,264
Flounder, Southern	1,736	36,006	2,124	1,896	37,490	2,004	1,734	35,413	2,204
Flounder, Summer	275	1,713	2,124	359	2,532	392	347	3,028	2,310
Goosefish	147	548	151	173	2,332	184	173	3,020 812	183
	216	2,404	237	211	2,278	253	267	2,821	314
Groupers	151	1,418	172	211	2,278	253	207	2,821	222
Herring, River	0	1,410	0	210	2,401	247	204	2,015	222
Herring, Thread	456	3,652	497	477	4,064	529	437	3,617	2 538
Mackerel, King Mackerel, Spanish	518	3,052	586	603	4,064	529 684	437 540	3,543	536 640
	482		550	380		451		3,809	511
Menhaden, Atlantic	662	5,431	781		4,145	874	419		951
Mullet, Sea	1,070	7,222 10,726	1,245	750 1,230	8,656	1,460	783	9,428 10,391	1,247
Mullet, Striped	651	9,402	612	560	13,631 7,709	546	990 521	7,459	556
Oysters Perch, White	472	9,402 6,857	571	561	8,224	678	530	9,177	710
Perch, Yellow	297	3,465	347	342	4,271	406	374	9,177 5,650	478
	159	1,400	177	108	4,271	116	202	1,539	235
Porgies Scallop, Bay	26	56	21	71	341	71	81	441	235
					0		1	441	
Scup Seatrout, Spotted	0 901	0 6,490	0 1,056	0 1,159	11,241	0 1,357	1,291	15,319	1 1,689
Shad, American	461	5,037	520	537	5,277	601	463	4,718	507
Shad, Gizzard	83	1,114	91	142	2,476	165	403	2,780	198
	389	3,351	430	391	2,470	435	434	3,644	474
Shad, Hickory Sharks	187	1,235	202	190	1,368	204	434	3,044 1,207	196
Sharks, Dogfishes	89 629	556 5,868	92 589	179 586	1,555	193 609	180 542	1,886 4,547	197
Shellfish, Other					4,668				589
Shrimp	722	14,072	836	936	18,441	1,138	832	19,821	1,082
Snapper, Hog	53	273	60	57	322	63	74	391	88
Snappers	175	1,702	194	166	1,603	193	200	1,810	232
Spadefish	229	1,082	246	231	1,287	259	298	1,613	377
Spot	1,258	11,912	1,457	1,389	13,229	1,569	1,275	12,382	1,598
Swordfish	32	235	33	25	155	23	30	179	33
Tilefishes	66	539	75	56	425	59	73	582	95
Triggerfish	155	1,347	171	151	1,194	175	187	1,503	219
Tunas	479	3,503	521	421	3,201	464	415	3,266	474
Wahoo	168	373	176	154	354	158	181	460	194
Weakfish	1,029	12,030	1,206	1,128	13,992	1,306	1,170	17,075	1,527

	1998 1997				,	1996			
0	Deuticia ente		Manada	Deuticiu euste			Deuticia ente		\/l-
Species	Participants	Trips	Vessels	Participants	Trips	Vessels	Participants	Trips	Vessels
Amberjack	199 423	1,209	206 454	270 428	1,535	280 444	238	1,345	247
Bass, Sea		3,873			3,990		505	3,616	535
Bass, Striped	706	6,702	793	814	8,715	896	612	6,639	655
Blue Crabs, Hard	1,896	119,570	2,238	2,187	110,754	2,553	2,187	107,379	2,701
Blue Crabs, Peeler	981	31,433	1,115	1,070	28,507	1,220	996	21,116	1,143
Blue Crabs, Soft	525	13,733	610	609	12,541	703	492	8,596	566
Bluefish	1,080	13,743	1,171	1,195	16,520	1,317	1,038	10,997	1,141
Catfishes	646	13,578	752	800	16,594	897	787	13,668	917
Clams, Hard	1,326	40,820	1,402	1,535	45,047	1,559	1,568	43,055	1,652
Croaker, Atlantic	1,092	10,662	1,226	1,358	15,214	1,503	1,311	15,419	1,508
Dolphinfish	273	1,295	280	363	1,528	362	340	1,422	352
Drum, Red	694	5,613	782	571	2,440	636	849	4,891	940
Eel, American	102	554	109	109	618	124	108	547	125
Finfish, Other	1,673	21,138	1,861	2,004	27,080	2,227	2,134	27,063	2,432
Flounder, Southern	1,837	39,433	2,137	2,216	46,540	2,553	2,194	40,604	2,589
Flounder, Summer	355	2,538	382	403	2,770	428	419	2,577	441
Goosefish	165	694	167	149	725	151	194	909	183
Groupers	309	3,558	323	340	3,674	349	327	3,096	364
Herring, River	223	2,809	248	231	2,673	246	265	3,215	282
Herring, Thread	4	15	5	1	15	2	1	11	2
Mackerel, King	578	4,074	589	693	5,331	696	553	3,196	593
Mackerel, Spanish	589	4,138	671	784	5,989	875	580	3,958	654
Menhaden, Atlantic	250	2,385	286	309	2,421	323	264	1,640	291
Mullet, Sea	745	8,768	829	871	11,021	976	830	8,907	940
Mullet, Striped	1,183	12,848	1,330	1,411	14,363	1,566	1,423	13,961	1,599
Oysters	502	7,568	540	498	8,130	492	504	8,047	554
Perch, White	506	7,027	588	577	7,048	634	588	7,224	672
Perch, Yellow	347	4,776	397	385	5,016	426	389	4,038	446
Porgies	264	2,604	277	295	2,536	305	305	2,478	332
Scallop, Bay	134	1,059	139	96	674	97	89	446	94
Scup	27	38	29	15	21	16	47	95	50
Seatrout, Spotted	1,147	12,384	1,293	1,217	10,924	1,360	1,210	9,503	1,364
Shad, American	483	5,098	515	566	5,666	605	614	5,202	640
Shad, Gizzard	153	2,763	172	186	2,556	205	261	3,473	279
Shad, Hickory	430	2,538	459	439	2,701	460	516	3,635	540
Sharks	228	1,293	235	269	1,798	267	292	1,563	285
Sharks, Dogfishes	208	2,049	221	252	2,792	257	290	3,378	294
Shellfish, Other	562	5,802	622	526	5,008	587	620	5,854	688
Shrimp	692	14,969	795	911	20,442	1,057	865	17,084	1,073
Snapper, Hog	78	434	83	85	454	95	82	456	94
Snappers	229	2,050	234	260	2,207	261	247	1,903	265
Spadefish	223	1,154	246	301	1,907	354	213	1,375	244
Spot	1,176	11,355	1,339	1,396	13,762	1,568	1,357	12,334	1,545
Swordfish	30	208	19	28	171	15	32	198	23
Tilefishes	94	621	93	106	775	103	78	562	75
Triggerfish	223	1,901	228	300	2,297	311	253	1,745	270
Tunas	444	2,959	449	553	4,524	550	483	3,228	484
Wahoo	165	359	150	178	401	172	189	439	187
Weakfish	1,170	16,854	1,327	1,420	21,235	1,578	1,319	17,655	1,467
	1,170	10,001	1,021	1,120	21,200	1,070	1,010	,000	1,107

		1995			1994	
Species	Participants	Trips	Vessels	Participants	Trips	Vessels
Amberjack	269	1,673	285	293	1,653	314
Bass, Sea	524	3,952	575	578	5,068	643
Bass, Striped	747	6,540	816	546	3,346	587
Blue Crabs, Hard	2,104	110,219	2,664	2,008	109,603	2,445
Blue Crabs, Peeler	865	19,522	1,034	722	14,181	801
Blue Crabs, Soft	487	8,958	545	404	7,196	451
Bluefish	1,161	13,898	1,276	1,054	11,044	1,159
Catfishes	792	14,693	904	763	16,017	876
Clams, Hard	1,753	50,606	1,877	1,686	53,019	1,760
Croaker, Atlantic	1,432	18,269	1,637	1,287	14,348	1,495
Dolphinfish	506	2,430	531	403	1,853	452
Drum, Red	1,036	7,496	1,151	804	4,066	893
Eel, American	108	438	115	89	358	98
Finfish, Other	1,998	25,415	2,222	2,002	24,434	2,236
Flounder, Southern	2,277	45,741	2,708	2,196	42,458	2,568
Flounder, Summer	481	2,168	470	456	3,459	490
Goosefish	202	751	175	151	838	152
Groupers	382	3,918	411	413	4,505	458
Herring, River	232	2,912	241	232	3,658	248
Herring, Thread	4	17	5	18	39	18
Mackerel, King	666	4,675	720	712	4,983	767
Mackerel, Spanish	609	4,309	678	658	4,713	742
Menhaden, Atlantic	137	964	141	125	1,104	137
Mullet, Sea	937	12,495	1,059	830	11,089	945
Mullet, Striped	1,457	13,819	1,603	1,366	13,649	1,523
Oysters	582	8,754	625	549	7,247	563
Perch, White	517	6,077	578	533	7,404	604
Perch, Yellow	330	3,622	357	362	4,567	407
Porgies	350	3,017	384	412	3,563	444
Scallop, Bay	284	2,108	291	191	788	201
Scup	65	124	66	40	122	45
Seatrout, Spotted	1,548	16,856	1,778	1,399	13,659	1,570
Shad, American	578	4,312	608	488	4,088	514
Shad, Gizzard	198	2,576	212	178	2,922	199
Shad, Hickory	427	2,738	445	351	2,116	356
Sharks	312	2,156	313	353	2,338	381
Sharks, Dogfishes	267	2,608	269	212	2,436	219
Shellfish, Other	688	6,786	743	664	6,063	741
Shrimp	1,080	23,890	1,255	989	21,746	1,229
Snapper, Hog	118	643	138	100	520	114
Snappers	289	2,328	310	342	2,805	359
Spadefish	236	1,470	270	192	1,097	218
Spot	1,298	11,468	1,437	1,246	10,895	1,404
Swordfish	38	222	19	19	142	19
Tilefishes	90	553	99	105	547	118
Triggerfish	277	2,071	297	317	2,326	348
Tunas	577	4,107	569	533	4,101	554
Wahoo	281	784	268	192	447	201
Weakfish	1,455	20,565	1,640	1,355	17,414	1,491
	1,700	20,000	1,040	1,000	·· , · · · ·	1,701

		2022	
Waterbody	Species	Pounds	Rank
Albemarle Sound	Blue Crabs, Hard	3,473,443	1
	Catfishes	1,157,336	2
	Mullet, Striped	155,553	3
	Perch, White	139,917	4
	Blue Crabs, Peeler	74,269	5
Alligator River	Blue Crabs, Hard	1,015,350	1
	Blue Crabs, Peeler	32,905	2
	Catfishes	8,205	3
	Perch, White	4,126	4
	Shad, Gizzard	***	5
Back Bay (VA)	Blue Crabs, Hard	***	1
Bay River	Blue Crabs, Hard	65,914	1
	Oysters	48,140	2
	Mullet, Striped	42,623	3
	Seatrout, Spotted	23,774	4
	Spot	15,885	5
Bogue Sound	Mullet, Striped	127,351	1
Dogao obalia	Blue Crabs, Hard	53,074	2
	Menhaden, Atlantic	35,468	3
	Oysters	18,508	4
	Clams, Hard	14,599	5
Cape Fear River	Blue Crabs, Hard	503,282	1
	Shrimp, White	28,123	2
	Blue Crabs, Peeler	21,355	3
	Mullet, Striped	9,918	4
	Flounder, Southern	6,255	5
Chowan River	Catfishes	1,085,694	1
	Shad, Gizzard	57,337	2
	Blue Crabs, Hard	41,934	3
	Perch, White	26,128	4
	Bass, Striped	10,706	5
Core Sound	Mullet, Striped	384,062	1
	Oysters	185,891	2
	Shrimp, Brown	185,181	3
	Menhaden, Atlantic	137,956	4
	Spot	93,282	5
Croatan Sound	Blue Crabs, Hard	298,973	1
	Blue Crabs, Peeler	31,783	2
	Mullet, Striped	27,559	3
	Blue Crabs, Soft	12,924	4
	Dige Claps, Soil		

Table II.5 Top five species landed by waterbody.

		2022	
Waterbody	Species	Pounds	Rank
Currituck Sound	Blue Crabs, Hard	873,827	1
	Perch, White	201,454	2
	Catfishes	94,168	3
	Blue Crabs, Peeler	46,855	4
	Shad, Gizzard	28,029	5
nland Waterway (Brunswick)	Blue Crabs, Hard	45,857	1
	Mullet, Striped	8,975	2
	Spot	7,290	3
	Shrimp, White	5,292	4
	Seatrout, Spotted	4,507	5
nland Waterway (Onslow)	Mullet, Striped	23,418	1
	Blue Crabs, Hard	22,687	2
	Spot	11,467	3
	Shrimp, Brown	8,632	4
	Clams, Hard	7,971	4
	Ciams, Haiu	7,971	5
Lockwood's Folly River	Oysters	7,972	1
	Blue Crabs, Hard	***	2
	Seatrout, Spotted	2,278	3
	Mullet, Striped	1,135	4
	Drum, Red	353	5
Masonboro Sound	Blue Crabs, Hard	91,595	1
	Oysters	29,198	2
	Flounder, Southern	9,114	3
	Shellfish, Other	6,800	4
	Clams, Hard	6,538	5
Neuse River	Shrimp, Brown	866,726	1
	Blue Crabs, Hard	272,916	2
	Mullet, Striped	252,485	3
	Seatrout, Spotted	62,541	4
	Spot	38,959	5
	Dhua Craha Llard	405 474	4
New River	Blue Crabs, Hard	185,174	1
	Shrimp, White	72,768	2
	Oysters	64,216	3
	Mullet, Striped	61,829	4
	Shrimp, Brown	30,872	5
Newport River	Oysters	147,902	1
	Blue Crabs, Hard	34,923	2
	Shrimp, White	33,799	3
	Shrimp, Brown	13,630	4
	Mullet, Striped	6,124	5
	Oysters	80,595	1
North River/Back Sound	-	26,151	2
North River/Back Sound	Blue Crabs Hard	20.1.11	
North River/Back Sound	Blue Crabs, Hard Shrimp White		
North River/Back Sound	Blue Crabs, Hard Shrimp, White Shrimp, Brown	11,906 10,774	3

Waterbody	Species	2022 Pounds	Rank
Waterbody	•		
Ocean 0-3 mi, N of Cape Hatteras	Shrimp, White	544,201	1
	Kingfishes	151,131	2
	Sharks	66,652	3
	Croaker, Atlantic	61,547	4
	Mackerel, Spanish	58,848	5
Ocean 0-3 mi, S of Cape Hatteras	Shrimp, White	884,763	1
·	Kingfishes	589,648	2
	Mackerel, Spanish	398,861	3
	Sharks	343,589	4
	Spot	241,616	5
Dcean >3 mi, N of Cape Hatteras	Flounder, Summer	2,189,017	1
	Tunas	1,748,665	2
	Swordfish	313,519	3
	Shellfish, Other		4
		153,622	
	Croaker, Atlantic	144,798	5
Ocean >3 mi, S of Cape Hatteras	Mackerel, King	294,746	1
	Snappers	245,981	2
	Amberjack	173,731	3
	Groupers	149,172	4
	Triggerfish	87,346	5
Pamlico River	Blue Crabs, Hard	470,672	1
	Seatrout, Spotted	104,109	2
	Mullet, Striped	69,276	3
	Menhaden, Atlantic	19,161	4
	Spot	12,089	5
Pamlico Sound	Shrimp, Brown	1,680,960	1
	Mullet, Striped	1,092,747	2
	Blue Crabs, Hard	794,953	3
	Bluefish	527,285	4
	Mackerel, Spanish	426,934	5
Pasquotank River	Blue Crabs, Hard	176,043	1
	Catfishes	3,976	2
	Blue Crabs, Peeler	2,727	3
	Mullet, Striped	2,215	4
	Perch, White	1,314	5
^D erquimans River	Blue Crabs, Hard	***	1
	Catfishes	***	2
	Shad, Gizzard	***	3
	Mullet, Striped	***	4
	Bass, Striped	***	5
	Blue Crobe Hard	62 000	4
Pungo River	Blue Crabs, Hard	63,202	1
	Seatrout, Spotted	5,348	2
	Menhaden, Atlantic	4,238	3
	Mullet, Striped	2,047	4
	Perch, White	1,607	5

		2022	
Waterbody	Species	Pounds	Rank
Roanoke River	Catfishes	38,838	1
Roanoke Sound	Blue Crabs, Hard	291,518	1
	Mullet, Striped	206,495	2
	Seatrout, Spotted	***	3
	Blue Crabs, Soft	23,557	4
	Drum, Red	17,544	5
Shallotte River	Oysters	9,792	1
	Blue Crabs, Hard	***	2
	Clams, Hard	1,420	3
	Flounder, Southern	***	4
	Blue Crabs, Peeler	***	5
Stump Sound	Oysters	141,565	1
	Blue Crabs, Hard	52,855	2
	Mullet, Striped	14,406	3
	Shrimp, Brown	10,064	4
	Shrimp, White	3,313	5
Topsail Sound	Oysters	122,273	1
	Blue Crabs, Hard	56,114	2
	Mullet, Striped	34,750	3
	Clams, Hard	9,703	4
	Spot	5,489	5
White Oak River	Blue Crabs, Hard	32,461	1
	Mullet, Striped	14,871	2
	Oysters	***	3
	Menhaden, Atlantic	7,144	4
	Seatrout, Spotted	4,004	5

		2021	
Waterbody	Species	Pounds	Rank
Albemarle Sound	Blue Crabs, Hard	5,314,857	1
	Catfishes	1,036,899	2
	Mullet, Striped	181,985	3
	Blue Crabs, Peeler	160,460	4
	Blue Crabs, Soft	115,126	5
Alligator River	Blue Crabs, Hard	1,117,359	1
	Blue Crabs, Peeler	63,110	2
	Catfishes	4,749	3
	Shad, Gizzard	***	4
	Mullet, Striped	4,170	5
Back Bay (VA)	Blue Crabs, Hard	***	1
Bay River	Mullet, Striped	49,357	1
20, 100	Blue Crabs, Hard	41,164	2
	Seatrout, Spotted	36,478	3
	Oysters	12,650	4
	Flounder, Southern	6,554	5
Bogue Sound	Mullet, Striped	108,656	1
5	Blue Crabs, Hard	64,499	2
	Menhaden, Atlantic	40,941	3
	Oysters	30,915	4
	Shrimp, White	30,565	5
Cape Fear River	Blue Crabs, Hard	333,978	1
	Mullet, Striped	15,800	2
	Blue Crabs, Peeler	14,589	3
	Shrimp, White	10,066	4
	Flounder, Southern	5,568	5
Chowan River	Catfishes	781,170	1
	Shad, Gizzard	93,688	2
	Perch, White	9,200	3
	Shad, American	4,932	4
	Menhaden, Atlantic	***	5
Core Sound	Oysters	251,339	1
	Mullet, Striped	218,977	2
	Shrimp, Brown	184,190	3
	Flounder, Southern	140,360	4
	Spot	102,365	5
Croatan Sound	Blue Crabs, Hard	411,140	1
	Blue Crabs, Peeler	61,195	2
	Mullet, Striped	30,084	3
	Blue Crabs, Soft	22,019	4
	Shrimp, Brown	19,067	5

		2021	
Waterbody	Species	Pounds	Rank
Currituck Sound	Blue Crabs, Hard	1,216,875	1
	Perch, White	100,047	2
	Catfishes	77,082	3
	Blue Crabs, Peeler	43,701	4
	Shad, Gizzard	21,286	5
nland Waterway (Brunswick)	Blue Crabs, Hard	60,156	1
	Mullet, Striped	10,069	2
	Seatrout, Spotted	8,673	3
	Spot	7,872	4
	Shrimp, White	6,899	5
Inland Waterway (Onslow)	Blue Crabs, Hard	34,076	1
	Mullet, Striped	21,477	2
	Spot	7,905	3
	Clams, Hard	5,659	4
	Flounder, Southern	5,355	5
	Flounder, Southern	5,355	5
Lockwood's Folly River	Blue Crabs, Hard	***	1
	Oysters	5,597	2
	Seatrout, Spotted	1,918	3
	Mullet, Striped	1,328	4
	Flounder, Southern	725	5
Masonboro Sound	Blue Crabs, Hard	109,274	1
	Oysters	28,337	2
	Flounder, Southern	9,471	3
	Mullet, Striped	7,795	4
	Spot	6,306	5
Neuse River	Shrimp, Brown	441,641	1
	Blue Crabs, Hard	350,605	2
	Mullet, Striped	203,011	3
	Seatrout, Spotted	122,228	4
	Spot	46,053	5
New River	Blue Crabs, Hard	129,827	1
	Oysters	66,873	2
	Mullet, Striped	14,908	3
	Flounder, Southern	13,516	4
	Clams, Hard	10,110	5
	Ciallis, Halu	10,110	J
Newport River	Oysters	147,360	1
	Shrimp, White		2
	Blue Crabs, Hard	39,454	3
	Mullet, Striped	23,045	4
	Clams, Hard	6,213	5
North River/Back Sound	Oysters	81,548	1
	Shrimp, White	74,912	2
	Blue Crabs, Hard	13,506	3
	Shrimp, Brown	9,206	4
		5,643	5

Waterbody	Spacios	2021 Bounds	Dort
Waterbody	Species	Pounds	Rank
Ocean 0-3 mi, N of Cape Hatteras	Shrimp, White	2,862,267	1
	Mackerel, Spanish	122,111	2
	Kingfishes	113,579	3
	Croaker, Atlantic	91,171	4
	Sharks	66,421	5
Ocean 0-3 mi, S of Cape Hatteras	Shrimp, White	2,651,297	1
	Kingfishes	620,402	2
	Mackerel, Spanish	565,332	3
	Sharks	400,103	4
	Spot	256,542	5
⊃cean >3 mi, N of Cape Hatteras	Flounder, Summer	2,040,093	1
	Tunas	1,419,519	2
	Croaker, Atlantic	300,356	3
	Swordfish	253,352	4
	Bass, Sea	200,565	5
		004 500	
Ocean >3 mi, S of Cape Hatteras	Mackerel, King	294,596	1
	Snappers	224,160	2
	Amberjack	212,871	3
	Groupers	178,478	4
	Tunas	112,526	5
Pamlico River	Blue Crabs, Hard	669,201	1
	Seatrout, Spotted	103,684	2
	Mullet, Striped	88,370	3
	Flounder, Southern	9,848	4
	Spot	9,187	5
Pamlico Sound	Shrimp, Brown	1,248,026	1
	Blue Crabs, Hard	1,200,895	2
	Shrimp, White	1,170,737	3
	Mullet, Striped	823,510	4
	Bluefish	665,476	5
	Dhua Craha Hard	142.000	4
Pasquotank River	Blue Crabs, Hard	113,866	1
	Catfishes	7,465	2
	Blue Crabs, Peeler		3
	Flounder, Southern	718	4
	Perch, White	***	5
Perquimans River	Blue Crabs, Hard	35,611	1
	Catfishes	18,093	2
	Mullet, Striped	***	3
	Bass, Striped	***	4
	Shad, Gizzard	***	5
² ungo River	Blue Crabs, Hard	212,517	1
	Seatrout, Spotted	8,253	2
	Blue Crabs, Peeler	6,123	3
	Perch, White	5,801	4
	Menhaden, Atlantic	4,686	5

		2021	
Waterbody	Species	Pounds	Rank
Roanoke River	Catfishes	***	1
Roanoke Sound	Blue Crabs, Hard	282,820	1
	Mullet, Striped	93,043	2
	Blue Crabs, Soft	60,659	3
	Seatrout, Spotted	28,230	4
	Blue Crabs, Peeler	19,752	5
Shallotte River	Oysters	12,680	1
	Blue Crabs, Hard	***	2
	Seatrout, Spotted	***	3
	Clams, Hard	1,396	4
	Mullet, Striped	***	5
Stump Sound	Oysters	135,937	1
	Blue Crabs, Hard	57,513	2
	Mullet, Striped	3,427	3
	Clams, Hard	3,056	4
	Blue Crabs, Peeler	2,018	5
Topsail Sound	Oysters	173,339	1
	Blue Crabs, Hard	85,802	2
	Mullet, Striped	40,365	3
	Clams, Hard	8,665	4
	Flounder, Southern	6,174	5
White Oak River	Blue Crabs, Hard	29,079	1
	Oysters	***	2
	Mullet, Striped	4,178	3
	Spot	2,029	4
	Flounder, Southern	1,829	5

		2020	
Waterbody	Species	Pounds	Rank
Albemarle Sound	Blue Crabs, Hard	4,285,364	1
	Catfishes	583,093	2
	Mullet, Striped	140,504	3
	Shad, Gizzard	122,035	4
	Shad, American	96,322	5
Alligator River	Blue Crabs, Hard	991,387	1
	Blue Crabs, Peeler	25,008	2
	Catfishes	1,648	3
	Seatrout, Spotted	540	4
	Perch, White	426	5
Back Bay (VA)	Blue Crabs, Hard	32,568	1
,(,	,	,	
Bay River	Seatrout, Spotted	77,248	1
,	Blue Crabs, Hard	40,857	2
	Oysters	22,943	3
	Mullet, Striped	19,278	4
	Spot	13,173	5
Bogue Sound	Blue Crabs, Hard	139,574	1
bogue ocuna	Mullet, Striped	100,647	2
	Menhaden, Atlantic	31,843	3
	Oysters	29,260	4
	Shrimp, White	26,338	5
Cape Fear River	Blue Crabs, Hard	515,040	1
	Shrimp, White	18,685	2
	Blue Crabs, Peeler	18,027	3
	Mullet, Striped	10,027	4
	Shrimp, Unclassified	9,577	5
Chowan River		500 400	4
Chowan River	Catfishes	523,193 178,535	1
	Shad, Gizzard		
	Perch, White	20,323	3
	Bass, Striped	20,107	4
	Shad, American	17,797	5
Core Sound	Blue Crabs, Hard	193,581	1
	Shrimp, Brown	191,780	2
	Oysters	146,576	3
	Flounder, Southern	143,741	4
	Mullet, Striped	109,809	5
Croatan Sound	Blue Crabs, Hard	570,084	1
	Shrimp, White	47,743	2
	Blue Crabs, Peeler	37,224	3
		- ,	
	Shrimp, Brown	22,366	4

		2020	
Waterbody	Species	Pounds	Rank
Currituck Sound	Blue Crabs, Hard	840,388	1
	Perch, White	69,872	2
	Catfishes	54,104	3
	Blue Crabs, Peeler	33,472	4
	Flounder, Southern	24,225	5
Inland Waterway (Brunswick)	Blue Crabs, Hard	108,411	1
	Seatrout, Spotted	17,694	2
	Spot	12,829	3
	Mullet, Striped	11,368	4
	Flounder, Southern	4,068	5
nland Waterway (Onslow)	Blue Crabs, Hard	22,641	1
(0.000)	Mullet, Striped	10,444	2
	Spot	8,289	3
	Shrimp, Brown	***	4
	Shrimp, White	5,502	5
	Shininp, white	5,502	5
Lockwood's Folly River	Blue Crabs, Hard	***	1
	Oysters	10,088	2
	Seatrout, Spotted	1,539	3
	Flounder, Southern	779	4
	Clams, Hard	654	5
Masonboro Sound	Blue Crabs, Hard	138,160	1
	Oysters	31,162	2
	Spot	9,179	3
	Mullet, Striped	6,615	4
	Flounder, Southern	6,489	5
Neuse River	Blue Crabs, Hard	750,979	1
	Mullet, Striped	156,494	2
	Seatrout, Spotted	95,610	3
	Menhaden, Atlantic	87,730	4
	Shrimp, Brown	87,325	5
New River	Blue Crabs, Hard	257,633	1
	Shrimp, White	41,466	2
	Oysters	40,915	3
	Mullet, Striped	23,914	4
	Spot	22,828	5
Newport River	Blue Crabs, Hard	67,520	4
			1
	Oysters	53,251	
	Shrimp, White	41,464	3
	Mullet, Striped Shrimp, Brown	25,443 7,078	4 5
	-		
North River/Back Sound	Oysters	59,513	1
	Blue Crabs, Hard	38,969	2
	Shrimp, White	29,228	3
	Shrimp, Brown	11,308	4
	Clams, Hard	4,881	5

		2020	
Waterbody	Species	Pounds	Rank
Ocean 0-3 mi, N of Cape Hatteras	Shrimp, White	1,705,955	1
	Sharks, Dogfishes	774,564	2
	Kingfishes	101,342	3
	Sharks	99,805	4
	Mackerel, Spanish	77,216	5
Ocean 0-3 mi, S of Cape Hatteras	Shrimp, White	2,541,840	1
	Sharks, Dogfishes	608,622	2
	Mackerel, Spanish	506,671	3
	Kingfishes	488,449	4
	Sharks	333,477	5
⊃cean >3 mi, N of Cape Hatteras	Flounder, Summer	1,741,634	1
	Tunas	1,363,844	2
	Croaker, Atlantic	355,522	3
			4
	Swordfish	307,521	
	Bass, Sea	218,494	5
Ocean >3 mi, S of Cape Hatteras	Mackerel, King	416,661	1
	Tunas	296,181	2
	Snappers	276,348	3
	Sharks	236,968	4
	Groupers	196,941	5
Pamlico River	Blue Crabs, Hard	769,685	1
	Mullet, Striped	37,361	2
	Seatrout, Spotted	34,261	3
	Blue Crabs, Peeler	13,653	4
	Perch, White	10,019	5
Pamlico Sound	Shrimp, White	3,125,871	1
	Blue Crabs, Hard	1,799,516	2
	Shrimp, Brown	1,286,451	3
	Bluefish	633,612	4
	Mullet, Striped	474,522	5
	Dhua Craha Hard	454.000	4
Pasquotank River	Blue Crabs, Hard	154,930	1
	Catfishes		2
	Mullet, Striped	***	3
	Perch, White	***	4
	Flounder, Southern	***	5
Perquimans River	Blue Crabs, Hard	321,062	1
	Shad, Gizzard	4,185	2
	Catfishes	3,897	3
	Blue Crabs, Peeler	***	4
	Bass, Striped	1,191	5
Pungo River	Blue Crabs, Hard	209,786	1
	Menhaden, Atlantic	***	2

	Oysters		3
	Blue Crabs, Peeler	6,247	4
	Perch, White	5,674	5

		2020	
Waterbody	Species	Pounds	Rank
Roanoke River	Catfishes	***	1
Roanoke Sound	Blue Crabs, Hard	457,511	1
	Mullet, Striped	35,735	2
	Blue Crabs, Soft	30,048	3
	Shrimp, Brown	15,326	4
	Menhaden, Atlantic	14,802	5
Shallotte River	Blue Crabs, Hard	***	1
	Oysters	10,665	2
	Clams, Hard	1,605	3
	Flounder, Southern	1,444	4
	Seatrout, Spotted	517	5
Stump Sound	Blue Crabs, Hard	171,144	1
	Oysters	107,740	2
	Shrimp, White	15,292	3
	Flounder, Southern	3,951	4
	Mullet, Striped	2,315	5
Topsail Sound	Blue Crabs, Hard	160,533	1
	Oysters	82,285	2
	Mullet, Striped	19,164	3
	Flounder, Southern	11,568	4
	Spot	11,088	5
White Oak River	Blue Crabs, Hard	43,620	1
	Mullet, Striped	6,837	2
	Seatrout, Spotted	6,328	3
	Spot	2,626	4
	Blue Crabs, Peeler	***	5

		2019	
Waterbody	Species	Pounds	Rank
Albemarle Sound	Blue Crabs, Hard	8,348,460	1
	Catfishes	509,947	2
	Bass, Striped	106,959	3
	Mullet, Striped	99,583	4
	Blue Crabs, Peeler	97,223	5
Alligator River	Blue Crabs, Hard	1,835,207	1
	Blue Crabs, Peeler	46,291	2
	Catfishes	***	3
	Blue Crabs, Soft	***	4
	Menhaden, Atlantic	***	5
Back Bay (VA)	Blue Crabs, Hard	20,154	1
Bay River	Blue Crabs, Hard	107,965	1
	Seatrout, Spotted	46,780	2
	Oysters	30,323	3
	Mullet, Striped	24,661	4
	Flounder, Southern	9,057	5
Bogue Sound	Blue Crabs, Hard	149,521	1
0	Mullet, Striped	78,548	2
	Shrimp, White	45,253	3
	Menhaden, Atlantic	37,623	4
	Seatrout, Spotted	28,511	5
Cape Fear River	Blue Crabs, Hard	649,330	1
•	Flounder, Southern	27,418	2
	Shrimp, White	18,682	3
	Blue Crabs, Peeler	11,003	4
	Shrimp, Unclassified	9,158	5
Chowan River	Catfishes	619,732	1
	Shad, Gizzard	197,777	2
	Bass, Striped	13,165	3
	Perch, White	7,342	4
	Shad, American	1,369	5
Core Sound	Flounder, Southern	244,847	1
	Blue Crabs, Hard	211,184	2
	Oysters	210,945	3
	Mullet, Striped	178,609	4
	Spot	125,626	5
Croatan Sound	Blue Crabs, Hard	894,455	1
	Blue Crabs, Peeler	56,293	2
			3
	Shrimp, Brown	20,000	r.
	Shrimp, Brown Blue Crabs, Soft	28,058 17,416	4

Pounds	Rank
1,450,219	1
55,426	2
35,588	3
27,742	4
18,201	5
55,675	1
17,918	2
16,792	3
11,362	4
9,133	5
24,137	1
6,507	2
5,143	3
4,470	4
3,921	4
3,921	5
17,388	1
12,465	2
4,608	3
4,110	4
1,288	5
152,262	1
34,983	2
17,378	3
11,767	4
9,547	5
937,826	1
117,647	2
82,459	3
77,819	4
65,553	5
200 240	4
280,240	1
100,028	2
78,208	3
21,050	4
12,634	5
87,901	1
70,208	2
61,617	3
15,116	4
10,970	5
45,652	1
45,467	2
	3
	4
	31,842 6,902 4,757

		2019	
Waterbody	Species	Pounds	Rank
Ocean 0-3 mi, N of Cape Hatteras	Shrimp, White	2,426,612	1
	Sharks, Dogfishes	328,350	2
	Croaker, Atlantic	203,804	3
	Sharks	119,668	4
	Kingfishes	106,898	5
Ocean 0-3 mi, S of Cape Hatteras	Shrimp, White	3,473,463	1
•	Sharks, Dogfishes	824,693	2
	Kingfishes	471,088	3
	Sharks	396,650	4
	Mackerel, Spanish	285,958	5
Ocean >3 mi, N of Cape Hatteras	Flounder, Summer	2,020,085	1
occar so mi, nor oupe national	Tunas	1,096,625	2
	Croaker, Atlantic	943,781	3
	Bass, Sea		4
		279,008	
	Scup	216,632	5
Ocean >3 mi, S of Cape Hatteras	Mackerel, King	479,849	1
	Snappers	422,786	2
	Groupers	297,482	3
	Sharks	295,159	4
	Tunas	248,211	5
Pamlico River	Blue Crabs, Hard	1,305,051	1
	Menhaden, Atlantic	41,027	2
	Seatrout, Spotted	19,321	3
	Mullet, Striped	12,009	4
	Blue Crabs, Peeler	11,682	5
Pamlico Sound	Blue Crabs, Hard	3,607,283	1
	Shrimp, White	1,623,491	2
	Shrimp, Brown	1,071,302	3
	Bluefish	642,929	4
	Mullet, Striped	561,199	5
Pasquotank River	Blue Crabs, Hard	153,691	1
Fasquotarik River	Catfishes		2
	Bass, Striped	7,946	
		5,583	3
	Shad, Gizzard Mullet, Striped	585	4 5
	•		-
Perquimans River	Blue Crabs, Hard	199,795	1
	Catfishes	13,032	2
	Mullet, Striped	6,417	3
	Bass, Striped	5,696	4
	Shad, Gizzard	4,680	5
Pungo River	Blue Crabs, Hard	652,869	1
-	Menhaden, Atlantic	20,392	2
	Perch, White	8,398	3
	, =		
	Oysters	***	4

		2019	
Waterbody	Species	Pounds	Rank
Roanoke River	Catfishes	***	1
Roanoke Sound	Blue Crabs, Hard	678,428	1
	Mullet, Striped	55,643	2
	Blue Crabs, Soft	45,048	3
	Blue Crabs, Peeler	22,454	4
	Shrimp, Brown	18,955	5
Shallotte River	Oysters	16,674	1
	Blue Crabs, Hard	***	2
	Clams, Hard	4,879	3
	Seatrout, Spotted	***	4
	Flounder, Southern	1,233	5
Stump Sound	Blue Crabs, Hard	195,986	1
	Oysters	76,139	2
	Flounder, Southern	4,694	3
	Mullet, Striped	3,044	4
	Shrimp, White	1,765	5
Topsail Sound	Blue Crabs, Hard	251,825	1
	Oysters	104,045	2
	Spot	19,531	3
	Clams, Hard	12,254	4
	Mullet, Striped	11,176	5
White Oak River	Blue Crabs, Hard	54,430	1
	Mullet, Striped	15,777	2
	Seatrout, Spotted	6,520	3
	Flounder, Southern	6,398	4
	Shrimp, Brown	***	5

		2018	
Waterbody	Species	Pounds	Rank
Albemarle Sound	Blue Crabs, Hard	7,497,673	1
	Catfishes	467,658	2
	Mullet, Striped	200,012	3
	Blue Crabs, Soft	152,729	4
	Flounder, Southern	147,510	5
Alligator River	Blue Crabs, Hard	1,047,099	1
	Blue Crabs, Peeler	34,557	2
	Perch, White	***	3
	Catfishes	1,379	4
	Mullet, Striped	***	5
Back Bay (VA)	Blue Crabs, Hard	***	1
Bay River	Blue Crabs, Hard	151,271	1
Day River	Oysters	45,518	2
	Seatrout, Spotted	22,139	3
	Mullet, Striped	19,253	4
	Flounder, Southern	11,179	5
	riounder, Southern	11,175	5
Bogue Sound	Blue Crabs, Hard	170,942	1
	Mullet, Striped	48,062	2
	Clams, Hard	27,602	3
	Shrimp, White	26,000	4
	Shrimp, Brown	24,600	5
Cape Fear River	Blue Crabs, Hard	351,938	1
	Flounder, Southern	23,469	2
	Shad, American	14,931	3
	Blue Crabs, Peeler	14,225	4
	Oysters	11,375	5
Chowan River	Catfishes	539,295	1
	Shad, Gizzard	107,957	2
	Blue Crabs, Hard	47,459	3
	Bass, Striped	17,701	4
	Perch, White	7,677	5
Core Sound	Menhaden, Atlantic	187,872	1
	Mullet, Striped	180,694	2
	Blue Crabs, Hard	165,330	3
	Oysters	147,618	4
	Shrimp, Brown	123,493	5
Croatan Sound	Blue Crabs, Hard	657,892	1
	Blue Crabs, Peeler	45,633	2
	Mullet, Striped	31,423	3
	Shrimp, Brown	19,986	4

		2018	
Waterbody	Species	Pounds	Rank
Currituck Sound	Blue Crabs, Hard	1,058,653	1
	Catfishes	42,666	2
	Flounder, Southern	38,463	3
	Blue Crabs, Peeler	36,941	4
	Perch, White	14,583	5
nland Waterway (Brunswick)	Blue Crabs, Hard	53,915	1
, , , , , , , , , , , , , , , , , , ,	Spot	9,110	2
	Seatrout, Spotted	8,713	3
	Mullet, Striped	8,610	4
	Flounder, Southern	6,331	5
pland Watanway (Opalow)	Plue Crobe Hord	44.004	1
nland Waterway (Onslow)	Blue Crabs, Hard	44,234	1
	Shrimp, White	12,334	2
	Clams, Hard	9,811	3
	Shrimp, Brown	9,489	4
	Oysters	4,147	5
_ockwood's Folly River	Oysters	9,588	1
	Blue Crabs, Hard	***	2
	Flounder, Southern	2,999	3
	Seatrout, Spotted	2,184	4
	Clams, Hard	1,066	5
Masonboro Sound	Blue Crabs, Hard	133,947	1
	Oysters	30,462	2
	Flounder, Southern	23,130	3
	Clams, Hard	9,197	4
	Mullet, Striped	6,465	5
Neuse River	Blue Crabs, Hard	472,343	1
Neuse River			1
	Menhaden, Atlantic	198,620	2
	Mullet, Striped	131,532	3
	Shrimp, Brown	100,104	4
	Seatrout, Spotted	31,920	5
New River	Blue Crabs, Hard	285,552	1
	Clams, Hard	43,145	2
	Shrimp, White	37,052	3
	Oysters	27,206	4
	Flounder, Southern	19,716	5
Newport River	Blue Crabs, Hard	78,504	1
•	Shrimp, White	53,729	2
	Oysters	46,590	3
	Mullet, Striped	34,329	4
	Shrimp, Brown	32,492	5
North River/Back Sound	Shrimp, White	39,421	1
NOTHINING / DACK SOULIN	-		
	Blue Crabs, Hard	33,527	2
	Oysters	32,702	3
	Shrimp, Brown	22,199	4
	Clams, Hard	7,654	5

Waterbady	Species	2018 Doundo	Deals
Waterbody	Species	Pounds	Rank
Ocean 0-3 mi, N of Cape Hatteras	Shrimp, White	440,603	1
	Croaker, Atlantic	347,372	2
	Sharks	91,838	3
	Mackerel, Spanish	76,337	4
	Kingfishes	73,941	5
Ocean 0-3 mi, S of Cape Hatteras	Sharks, Dogfishes	1,268,962	1
	Shrimp, White	1,049,201	2
	Sharks	387,013	3
	Mackerel, Spanish	386,957	4
	Kingfishes	257,707	5
Ocean >3 mi, N of Cape Hatteras	Flounder, Summer	1,645,491	1
· ·	Croaker, Atlantic	1,228,139	2
	Tunas	1,062,866	3
	Bass, Sea	315,977	4
	Bluefish	188,646	5
Ocean >3 mi, S of Cape Hatteras	Mackerel, King	347,597	1
	Tunas	327,704	2
	Snappers	322,607	3
	Swordfish		4
	Sharks	288,062 244,980	4
		000.000	
Pamlico River	Blue Crabs, Hard	988,203	1
	Flounder, Southern	28,428	2
	Perch, White	27,532	3
	Menhaden, Atlantic	27,239	4
	Blue Crabs, Peeler	17,853	5
Pamlico Sound	Shrimp, Brown	5,598,167	1
	Blue Crabs, Hard	1,829,118	2
	Shrimp, White	1,662,623	3
	Mullet, Striped	466,966	4
	Flounder, Southern	396,319	5
Pasquotank River	Blue Crabs, Hard	149,942	1
-	Catfishes	15,362	2
	Bass, Striped	2,968	3
	Flounder, Southern	***	4
	Mullet, Striped	***	5
^D erquimans River	Blue Crabs, Hard	43,947	1
	Catfishes	12,310	2
	Shad, Gizzard	5,353	3
	Mullet, Striped	3,735	4
	Bass, Striped	2,013	5
Pungo River	Blue Crabs, Hard	281,978	4
			1
	Perch, White	12,657	2
	Menhaden, Atlantic	6,720	3
	Blue Crabs, Peeler	4,423	4
	Flounder, Southern	1,712	5

		2018	
Waterbody	Species	Pounds	Rank
Roanoke River	Catfishes	***	1
	Shad, Hickory	***	2
Roanoke Sound	Blue Crabs, Hard	430,693	1
	Blue Crabs, Soft	55,177	2
	Mullet, Striped	40,564	3
	Oysters	28,734	4
	Shrimp, Brown	9,818	5
Shallotte River	Blue Crabs, Hard	18,006	1
	Oysters	12,894	2
	Clams, Hard	3,590	3
	Flounder, Southern	1,878	4
	Blue Crabs, Peeler	***	5
Stump Sound	Blue Crabs, Hard	186,954	1
	Oysters	28,162	2
	Shrimp, White	17,701	3
	Flounder, Southern	9,377	4
	Mullet, Striped	8,875	5
Topsail Sound	Blue Crabs, Hard	158,894	1
	Oysters	72,507	2
	Flounder, Southern	18,203	3
	Clams, Hard	16,450	4
	Mullet, Striped	12,722	5
White Oak River	Blue Crabs, Hard	63,567	1
	Flounder, Southern	10,340	2
	Mullet, Striped	9,632	3
	Shrimp, White	***	4
	Clams, Hard	4,829	5

		2017	
Waterbody	Species	Pounds	Rank
Albemarle Sound	Blue Crabs, Hard	7,412,957	1
	Catfishes	473,867	2
	Flounder, Southern	258,221	3
	Blue Crabs, Soft	249,050	4
	Blue Crabs, Peeler	173,713	5
Alligator River	Blue Crabs, Hard	1,455,164	1
	Blue Crabs, Peeler	27,608	2
	Flounder, Southern	2,634	3
	Catfishes	934	4
	Perch, White	198	5
Back Bay (VA)	Blue Crabs, Hard	***	1
Bay River	Blue Crabs, Hard	183,467	1
Bay River	Oysters	170,167	2
	Mullet, Striped	52,687	3
	Seatrout, Spotted	15,246	4
	Flounder, Southern	9,553	4
	Thounder, Southern	9,000	5
Bogue Sound	Mullet, Striped	109,885	1
	Blue Crabs, Hard	109,737	2
	Clams, Hard	31,071	3
	Shrimp, White	26,986	4
	Menhaden, Atlantic	24,446	5
Cape Fear River	Blue Crabs, Hard	431,930	1
	Shrimp, White	59,255	2
	Oysters	26,327	3
	Flounder, Southern	20,071	4
	Blue Crabs, Peeler	13,910	5
Chowan River	Catfishes	530,774	1
	Shad, Gizzard	99,267	2
	Bass, Striped	14,071	3
	Perch, White	6,346	4
	Shad, American	5,262	5
Core Sound	Blue Crabs, Hard	221,242	1
	Flounder, Southern	180,230	2
	Shrimp, White	152,378	3
	Mullet, Striped	144,933	4
	Oysters	125,747	5
Croatan Sound	Blue Crabs, Hard	713,318	1
	Blue Crabs, Peeler	173,970	2
	Shrimp, White	89,983	3
		00,000	Ŭ
	Blue Crabs, Soft	56,052	4

		2017	
Waterbody	Species	Pounds	Rank
Currituck Sound	Blue Crabs, Hard	1,163,268	1
	Blue Crabs, Peeler	51,600	2
	Catfishes	42,426	3
	Flounder, Southern	39,424	4
	Blue Crabs, Soft	13,466	5
nland Waterway (Brunswick)	Blue Crabs, Hard	63,308	1
	Shrimp, White	13,623	2
	Spot	10,322	3
	Seatrout, Spotted	9,566	4
	Mullet, Striped	7,495	5
nland Waterway (Onslow)	Blue Crabs, Hard	39,705	1
	Clams, Hard	12,901	2
	Shrimp, White	9,693	3
	Oysters	9,391	4
	Flounder, Southern	5,679	5
aduuaada Fally Divar	Plue Crobe Hard	***	1
_ockwood's Folly River	Blue Crabs, Hard		1
	Oysters	20,160	2
	Flounder, Southern	3,020	3
	Clams, Hard	1,896	4
	Seatrout, Spotted	1,670	5
Masonboro Sound	Blue Crabs, Hard	114,098	1
	Oysters	39,390	2
	Flounder, Southern	33,214	3
	Spot	14,301	4
	Clams, Hard	8,401	5
Neuse River	Blue Crabs, Hard	617,656	1
	Mullet, Striped	143,925	2
	Shrimp, Brown	111,558	3
	Menhaden, Atlantic	57,783	4
	Seatrout, Spotted	48,132	5
New River	Blue Crabs, Hard	241,671	1
	Clams, Hard	87,050	2
	Shrimp, White	77,039	3
	Mullet, Striped	44,632	4
	Oysters	34,272	5
Newport River	Shrimp, White	127,331	1
	Oysters	78,942	2
	Blue Crabs, Hard	62,223	3
	Shrimp, Brown	38,067	4
	Mullet, Striped	24,403	5
North Divor/Pools Sourd	Chrima White	E0 407	
North River/Back Sound	Shrimp, White	58,167	1
	Blue Crabs, Hard	54,826	2
	Oysters	30,200	3
	Clams, Hard	24,493	4
	Shrimp, Brown	13,235	5

		2017	
Waterbody	Species	Pounds	Rank
Ocean 0-3 mi, N of Cape Hatteras	Shrimp, White	1,204,872	1
	Sharks, Dogfishes	323,233	2
	Croaker, Atlantic	247,305	3
	Bluefish	176,615	4
	Sharks	161,583	5
Ocean 0-3 mi, S of Cape Hatteras	Shrimp, White	2,799,886	1
	Kingfishes	706,425	2
	Mackerel, Spanish	454,036	3
	Sharks	424,983	4
	Shrimp, Brown	323,488	5
Ocean >3 mi, N of Cape Hatteras	Tunas	1,584,095	1
Ocean >5 mi, N of Cape Hatteras		1,560,236	2
	Flounder, Summer		
	Croaker, Atlantic	656,013	3
	Bluefish	475,591	4
	Bass, Sea	388,711	5
Ocean >3 mi, S of Cape Hatteras	Mackerel, King	421,705	1
	Tunas	346,088	2
	Snappers	286,745	3
	Swordfish	255,767	4
	Bass, Sea	243,822	5
Pamlico River	Blue Crabs, Hard	1,178,907	1
	Mullet, Striped	54,214	2
	Flounder, Southern	34,365	3
	Perch, White	32,557	4
	Menhaden, Atlantic	22,558	5
Pamlico Sound	Shrimp, White	4,368,986	1
	Shrimp, Brown	3,914,910	2
	Blue Crabs, Hard	2,405,882	3
	Flounder, Southern	623,327	4
	Bluefish	449,077	4
Pasquotank River	Blue Crabs, Hard	215,103	1
	Flounder, Southern	***	2
	Catfishes	2,739	3
	Mullet, Striped	***	4
	Shad, American	***	5
Perquimans River	Blue Crabs, Hard	24,585	1
	Shad, American	***	2
	Catfishes	7,773	3
	Mullet, Striped	3,097	4
	Perch, Yellow	2,594	5
Pungo River	Blue Crabs, Hard	508,439	1
	Menhaden, Atlantic	506,459	2
	Perch, White	17,371	3
	Blue Crabs, Peeler	11,431	4
	Flounder, Southern	4,453	5

		2017	
Waterbody	Species	Pounds	Rank
Roanoke River	Catfishes	65,049	1
	Shellfish, Other	***	2
	Shad, American	***	3
Roanoke Sound	Blue Crabs, Hard	434,846	1
	Blue Crabs, Soft	84,769	2
	Oysters	45,673	3
	Mullet, Striped	41,232	4
	Bluefish	20,892	5
Shallotte River	Blue Crabs, Hard	***	1
	Oysters	16,822	2
	Seatrout, Spotted	8,912	3
	Clams, Hard	5,444	4
	Mullet, Striped	5,112	5
Stump Sound	Blue Crabs, Hard	137,210	1
	Oysters	26,964	2
	Flounder, Southern	10,392	3
	Shrimp, White	10,138	4
	Clams, Hard	6,406	5
Topsail Sound	Blue Crabs, Hard	167,599	1
	Oysters	84,372	2
	Spot	30,865	3
	Flounder, Southern	27,774	4
	Mullet, Striped	25,873	5
White Oak River	Blue Crabs, Hard	52,993	1
	Mullet, Striped	28,686	2
	Shrimp, White	15,877	3
	Flounder, Southern	13,756	4
	Clams, Hard	7,293	5

		2016	
Waterbody	Species	Pounds	Rank
Albemarle Sound	Blue Crabs, Hard	8,693,313	1
	Catfishes	485,322	2
	Blue Crabs, Soft	208,362	3
	Blue Crabs, Peeler	141,235	4
	Perch, White	133,237	5
Alligator River	Blue Crabs, Hard	2,593,026	1
	Blue Crabs, Peeler	24,310	2
	Flounder, Southern	1,512	3
	Catfishes	1,377	4
	Perch, White	1,290	5
Back Bay (VA)	Blue Crabs, Hard	***	1
	Blue Crabs, Peeler	***	2
Bay River	Blue Crabs, Hard	184,812	1
	Oysters	27,229	2
	Seatrout, Spotted	26,207	3
	Flounder, Southern	16,349	4
	Mullet, Striped	16,210	5
		10,210	0
Bogue Sound	Blue Crabs, Hard	173,603	1
	Mullet, Striped	83,978	2
	Shrimp, White	50,272	3
	Menhaden, Atlantic	28,091	4
	Clams, Hard	25,296	5
Cape Fear River	Blue Crabs, Hard	521,687	1
	Shrimp, White	75,747	2
	Oysters	19,997	3
	Flounder, Southern	18,126	4
	Shad, American	12,937	5
Chowan River	Catfishes	420,269	1
	Shad, Gizzard	103,912	2
	Perch, White	11,071	3
	Bass, Striped	9,297	4
	Shad, American	2,449	5
Core Sound	Blue Crabs, Hard	359,489	1
	Shrimp, White	241,527	2
	Flounder, Southern	109,314	3
	Shrimp, Brown	104,292	4
	Mullet, Striped	101,784	5
Croatan Sound	Blue Crabs, Hard	1,545,102	1
Croatan Sound	Blue Crabs, Peeler	63,290	2
	Blue Crabs. Soft	28.928	3
	Blue Crabs, Soft Shrimp, White	28,928 19,852	3

		2016	
Waterbody	Species	Pounds	Rank
Currituck Sound	Blue Crabs, Hard	1,477,884	1
	Flounder, Southern	40,836	2
	Blue Crabs, Peeler	26,750	3
	Catfishes	23,151	4
	Blue Crabs, Soft	13,357	5
nland Waterway (Brunswick)	Blue Crabs, Hard	85,240	1
mana waterway (Branswick)	Seatrout, Spotted	9,671	2
	Flounder, Southern	5,515	3
		4,406	4
	Shrimp, White Mullet, Striped	2,970	5
nland Waterway (Onslow)	Blue Crabs, Hard	39,848	1
	Clams, Hard	25,429	2
	Shrimp, White	12,420	3
	Oysters	6,835	4
	Flounder, Southern	5,096	5
_ockwood's Folly River	Blue Crabs, Hard	21,156	1
	Oysters	13,247	2
	Flounder, Southern	2,520	3
	Seatrout, Spotted	2,235	4
	Clams, Hard	1,544	5
Assemble and Council	Dive Crehe Lland	404.074	4
Masonboro Sound	Blue Crabs, Hard	124,074	1
	Oysters	34,587	2
	Flounder, Southern	29,128	3
	Spot	16,379	4
	Mullet, Striped	10,026	5
Neuse River	Blue Crabs, Hard	744,339	1
	Shrimp, Brown	119,391	2
	Mullet, Striped	76,518	3
	Shrimp, White	41,612	4
	Seatrout, Spotted	36,928	5
New River	Shrimp, White	172,732	1
	Clams, Hard	145,642	2
	Blue Crabs, Hard	135,040	3
	Mullet, Striped	60,012	4
	Shrimp, Brown	36,251	5
Newport Divor	Chrimp W/hite	040.000	
Newport River	Shrimp, White	249,293	1
	Blue Crabs, Hard	144,241	2
	Shrimp, Brown	65,104	3
	Oysters	52,656	4
	Clams, Hard	14,595	5
North River/Back Sound	Shrimp, White	188,401	1
North River/Dack Sound	Blue Crabs, Hard	69,853	2
		•	
	Shrimp. Brown	29.308	3
	Shrimp, Brown Oysters	29,308 21,391	3

		2016	_ ·
Waterbody	Species	Pounds	Rank
Ocean 0-3 mi, N of Cape Hatteras	Shrimp, White	1,579,281	1
	Sharks, Dogfishes	966,937	2
	Croaker, Atlantic	641,704	3
	Sharks	146,598	4
	Bluefish	126,102	5
Ocean 0-3 mi, S of Cape Hatteras	Shrimp, White	2,640,916	1
	Sharks, Dogfishes	1,242,504	2
	Kingfishes	629,201	3
	Sharks	495,236	4
	Shrimp, Brown	370,920	5
Ocean >3 mi, N of Cape Hatteras	Flounder, Summer	2,052,053	1
	Croaker, Atlantic	1,156,705	2
	Tunas	977,944	3
	Bluefish	313,647	4
	Bass, Sea	225,051	5
Ocean >3 mi, S of Cape Hatteras	Tunas	313,719	1
	Mackerel, King	304,688	2
	Swordfish	281,835	3
	Snappers	279,276	4
	Dolphinfish	258,412	5
		4 050 000	
Pamlico River	Blue Crabs, Hard	1,953,966	1
	Mullet, Striped	39,468	2
	Flounder, Southern	22,188	3
	Blue Crabs, Peeler	19,568	4
	Perch, White	14,788	5
Pamlico Sound	Blue Crabs, Hard	4,166,833	1
	Shrimp, Brown	4,059,278	2
	Shrimp, White	2,912,981	3
	Bluefish	459,094	4
	Flounder, Southern	386,097	5
Desquetant Diver	Blue Crabs, Hard	***	1
Pasquotank River		***	1
	Catfishes	***	2
	Flounder, Southern	***	3
	Blue Crabs, Soft	***	4
	Perch, White	***	5
Perquimans River	Blue Crabs, Hard	***	1
	Perch, Yellow	***	2
	Catfishes	***	3
	Flounder, Southern	***	4
	Perch, White	***	5
Pungo River	Blue Crabs, Hard	606,681	1
	Perch, White	12,647	2
	Flounder, Southern	5,602	3
	Blue Crabs, Peeler	4,550	4
	Catfishes	2,280	5

		2016	
Waterbody	Species	Pounds	Rank
Roanoke River	Catfishes	***	1
	Perch, White	***	2
Roanoke Sound	Blue Crabs, Hard	563,209	1
	Oysters	37,605	2
	Mullet, Striped	32,879	3
	Blue Crabs, Soft	25,093	4
	Shrimp, White	11,549	5
Shallotte River	Blue Crabs, Hard	25,430	1
	Oysters	12,511	2
	Clams, Hard	5,151	3
	Shrimp, White	***	4
	Seatrout, Spotted	3,048	5
Stump Sound	Blue Crabs, Hard	59,520	1
	Oysters	36,569	2
	Flounder, Southern	13,624	3
	Shrimp, White	12,991	4
	Clams, Hard	10,336	5
Topsail Sound	Blue Crabs, Hard	209,060	1
	Oysters	82,832	2
	Mullet, Striped	26,566	3
	Flounder, Southern	20,911	4
	Clams, Hard	18,603	5
White Oak River	Shrimp, White	44,327	1
	Blue Crabs, Hard	33,155	2
	Mullet, Striped	22,367	3
	Flounder, Southern	10,851	4
	Drum, Red	4,696	5

Table II.5Top five species landed by waterbody (continued).

Year ¹	Pounds Meat	Bushels ²	Value
2022	1,142,911	216,051	\$6,685,193
2021	1,227,374	232,018	\$6,904,735
2020	829,106	156,731	\$4,553,647
2019	832,708	157,412	\$4,889,462
2018	625,278	118,200	\$3,834,874
2017	852,848	161,219	\$5,634,893
2016	668,423	126,356	\$4,091,155
2015	648,444	122,579	\$3,936,572
2014	727,775	137,576	\$4,544,236
2013	586,625	110,893	\$3,353,126
2012	440,063	83,188	\$2,572,073
2011	800,543	151,331	\$4,486,741
2010	1,040,407	196,674	\$5,045,127
2009	573,630	108,437	\$2,655,463
2008	466,176	88,124	\$2,039,175
2007	441,415	83,443	\$2,244,626
2006	447,889	84,667	\$2,234,558
2005	378,014	71,458	\$1,682,646
2003	367,961	69,558	\$1,551,870
2003	261,043	49,347	\$1,017,887
2003	243,775	46,082	\$991,004
2002	258,086	48,788	\$1,068,352
2000	203,427	38,455	\$804,212
1999	216,831	40,989	\$922,797
1998	224,214	40,909	\$925,559
1997	218,970	42,303	\$888,963
1997	210,970	39,874	\$793,123
1995	220,661	41,713	\$815,070
1995	183,704	34,727	\$632,634
1994	223,993	35,420	\$843,617
1993	223,995	49,933	
			\$1,172,397
1991 1990	319,040	48,215	\$1,229,293
	328,850	51,902	\$1,160,171
1989	529,858	91,687	\$1,575,634
1988	913,100	157,350	\$2,162,931
1987	1,425,584	226,283	\$2,875,406
1986	745,548	120,405	\$1,452,056
1985	545,439	99,824	\$1,037,153
1984	724,557	127,675	\$1,207,277
1983	724,509	123,237	\$1,124,147
1982	611,998	154,506	\$908,676
1981	550,502	118,796	\$730,293
1980	723,099	138,419	\$987,958
1979	665,439	131,770	\$925,964
1978	449,544	83,589	\$547,783
1977	365,714	68,717	\$353,581
1976	333,315	61,395	\$292,058
1975	424,831	84,042	\$329,794
1974	558,821	109,465	\$435,804
1973	548,351	111,977	\$446,485
1972	470,112	102,937	\$344,217
1971	423,675	88,321	\$288,800
1970	381,978 statistics were not available for all years prior	78,758	\$269,138

 Table II.6
 Commercial oyster landings by year.

¹Commercial landing statistics were not available for all years prior to 1950. These years are indicated by a "-". ²Bushels were calculated based on conversion rates from Chestnut and Davis (1975) for 1887 to 1971. From 1972 to 1993, conversion rates came from NMFS and NCDMF tables. From 1994 to the present, a standard conversion rate of 5.29 was adopted. Bushels calculated from Trip Tickets are not the same as those from the Shellfish Lease Program.

Year ¹	Pounds Meat	Bushels ²	Value
1969	369,928	80,245	\$259,600
1968	402,959	83,601	\$268,743
1967	518,514	98,203	\$316,379
1966	726,209	137,801	\$398,993
1965	863,700	165,460	\$473,549
1964	727,700	152,558	\$414,775
1963	694,000	133,462	\$356,705
1962		192,280	
	961,400		\$485,589
1961	1,209,100	232,967	\$615,467
1960	1,216,200	288,884	\$560,442
1959	1,311,000	286,871	\$587,607
1958	1,041,500	228,399	\$434,311
1957	1,086,500	239,317	\$395,870
1956	1,318,000	285,281	\$563,777
1955	731,000	149,489	\$286,395
1954	1,008,400	211,849	\$395,870
1953	1,525,300	310,652	\$536,015
1952	1,620,900	331,472	\$600,238
1951	1,531,900	253,626	\$632,122
1950	1,322,100	237,788	\$555,686
1949	1,022,100	231,100	\$555,000
1948	-	-	-
	-	-	-
1947	-	-	-
1946	-	-	-
1945	1,707,100	554,253	\$400,210
1944	-	-	-
1943	-	-	-
1942	-	-	-
1941	-	-	-
1940	690,400	204,260	\$52,560
1939	1,055,600	313,234	\$72,964
1938	1,426,900	334,169	\$98,468
1937	1,940,900	457,759	\$112,051
1936	2,480,500	651,050	\$160,631
1935		-	¢100,001
1934	1,160,700	271,192	\$53,092
1933	1,100,700	271,132	ψ00,002
1932	1,201,356	274,282	- \$51,339
1931	1,500,571	353,076	\$92,061
1930	2,205,674	536,660	\$155,148
1933	-	-	-
1932	1,201,356	274,282	\$51,339
1931	1,500,571	353,076	\$92,061
1930	2,205,674	536,660	\$155,148
1929	2,828,420	404,060	\$245,533
1928	2,286,610	326,659	\$167,490
1927	2,397,750	342,536	\$200,742
1926		_	-
1925	-	-	-
1924			
1924	3,089,146	- 441,307	- \$229,576
	3,089,140	441,307	\$229,576
1922	-	-	-
1921	-	-	-
1920	-	-	-

 Table II.6
 Commercial oyster landings by year (continued).

¹Commercial landing statistics were not available for all years prior to 1950. These years are indicated by a "-".
 ² Bushels were calculated based on conversion rates from Chestnut and Davis (1975) for 1887 to 1971. From 1972 to 1993, conversion rates came from NMFS and NCDMF tables. From 1994 to the present, a standard conversion rate of 5.29 was adopted. Bushels calculated from Trip Tickets are not the same as those from the Shellfish Lease Program.

Year ¹	Pounds Meat	Bushels ²	Value
1919	-	-	-
1918	1,197,630	171,090	\$70,280
1917	-	-	-
1916	-	-	-
1915	-	-	-
1914	-	-	-
1913	-	-	-
1912	-	-	-
1911	-	-	-
1910	1,834,058	262,008	\$63,405
1909	-	-	-
1908	4,159,320	594,189	\$227,300
1907	-	-	-
1906	-	-	-
1905	-	-	-
1904	-	-	-
1903	-	-	-
1902	5,645,928	806,561	\$268,363
1901	-	-	-
1900	-	-	-
1899	-	-	-
1898	-	-	-
1897	4,740,675	677,239	\$241,099
1896	-	-	-
1895	-	-	-
1894	-	-	-
1893	-	-	-
1892	-	-	-
1891	-	-	-
1890	4,456,075	636,582	\$175,567
1889	5,528,942	789,849	\$194,272
1888	1,129,960	161,423	\$46,129
1887	1,175,650	167,950	\$48,353

Table II.6	Commercial oyster landings by year (continued).
------------	---

¹Commercial landing statistics were not available for all years prior to 1950. These years are indicated by a "-".
 ² Bushels were calculated based on conversion rates from Chestnut and Davis (1975) for 1887 to 1971. From 1972 to 1993, conversion rates came from NMFS and NCDMF tables. From 1994 to the present, a standard conversion rate of 5.29 was adopted. Bushels calculated from Trip Tickets are not the same as those from the Shellfish Lease Program.

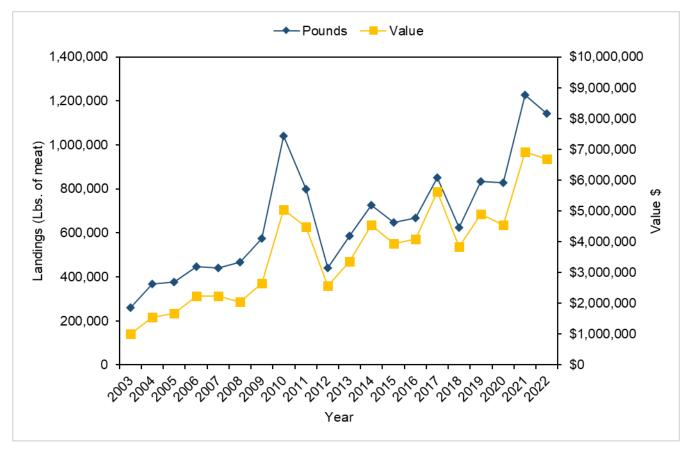


Figure II.3 Commercial oyster landings and ex-vessel value.

Year	Dredge	Miscellaneous Gears ²	Total
2022	53,949	1,088,962	1,142,911
2021	51,384	1,175,989	1,227,374
2020	35,749	793,356	829,106
2019	8,431	824,277	832,708
2018	14,276	611,001	625,278
2017	66,627	786,221	852,848
2016	123,357	545,066	668,423
2015	201,425	447,020	648,444
2014	337,897	389,878	727,775
2013	231,910	354,715	586,625
2012	120,106	319,957	440,063
2011	452,956	347,587	800,543
2010	730,694	309,713	1,040,407
2009	297,680	275,949	573,630
2008	156,924	309,253	466,176
2007	106,260	335,155	441,415
2006	147,000	300,889	447,889
2005	129,456	248,559	378,014
2004	110,410	257,551	367,961
2003	48,917	212,126	261,043
2002	33,081	210,694	243,775
2001	39,127	218,959	258,086
2000	18,626	184,800	203,427
1999	46,112	170,719	216,831
1998	34,446	189,768	224,214
1997	1,957	217,013	218,970
1996 ¹	***	210,915	210,931
1995	2,820	217,842	220,661
1994	11,522	172,182	183,704
1993	7,807	214,316	222,123
1992	30,852	263,104	293,956
1991	74,649	244,391	319,040
1990	122,481	206,316	328,797
1989	244,788	285,070	529,858
1988	675,698	237,402	913,100
1987	1,108,060	317,524	1,425,584
1986	446,762	298,786	745,548
1985	336,754	208,685	545,439
1984	502,266	222,291	724,557
1983	432,037	292,472	724,509
1982	281,027	330,971	611,998
1981	244,388	306,114	550,502
1980	377,785	344,831	722,616
1979			
1979	282,726	379,584	662,310
	120,890 216,345	328,597 149,369	449,487
1977			365,714
1976	170,698	162,617	333,315
1975	248,842	175,989	424,831
1974	335,722	223,099	558,821
1973 *** Indicates confiden	349,963	198,388	548,351

Table II.7 Commercial oyster landings (pounds of meat) by gear.

*** Indicates confidential data.
 ¹Confidential dredge data were added to "Miscellaneous Gears."
 ²"Miscellaneous Gears" includes all gears that were not recorded as oyster dredge.

	,	,,,,,,,,,,,,,,,,,,,,,,,,,,,,,,,,,,,,,,,	,
Year	Dredge	Miscellaneous Gears ²	Total
1972	215,030	255,082	470,112
1971	247,000	176,400	423,400
1970	155,400	227,100	382,500
1969	138,400	231,900	370,300
1968	114,100	288,500	402,600
1967	195,500	319,400	514,900
1966	213,600	512,600	726,200
1965	267,300	596,400	863,700
1964	266,800	460,900	727,700
1963	164,400	529,600	694,000
1962	378,700	582,700	961,400
1961	538,200	670,900	1,209,100
1960	664,000	552,200	1,216,200
1959	782,000	529,000	1,311,000
1958	576,300	465,200	1,041,500
1957	766,900	319,600	1,086,500
1956	1,053,300	264,700	1,318,000
1955	493,000	238,000	731,000
1954	822,800	175,600	998,400
1953	1,319,700	205,600	1,525,300
1952	1,418,500	202,247	1,620,747
1951	1,229,200	302,700	1,531,900
1950	1,021,000	301,100	1,322,100

Commercial oyster landings (pounds of meat) by gear (continued). Table II.7

¹Confidential dredge data were added to "Miscellaneous Gears."
 ² "Miscellaneous Gears" includes all gears that were not recorded as oyster dredge.

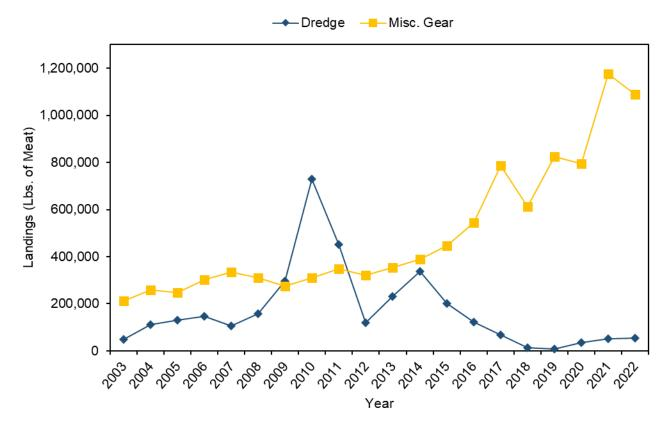


Figure II.4 Commercial oyster landings by gear type.

	2022	2	202	1	202	0
County	Pounds	Value	Pounds	Value	Pounds	Value
Beaufort	1,033,730	\$1,813,080	1,440,295	\$2,600,813	1,513,641	\$2,391,462
Bertie	***	***	***	***	***	***
Brunswick	767,111	\$2,832,177	1,112,706	\$3,790,959	1,078,623	\$3,204,709
Camden	1,076,378	\$1,737,338	1,835,382	\$3,779,718	1,495,670	\$2,557,531
Carteret	6,082,867	\$13,481,123	7,302,856	\$17,674,285	7,389,082	\$16,770,146
Chowan	821,768	\$257,426	872,702	\$265,344	921,665	\$311,424
Craven	308,887	\$1,219,196	312,901	\$791,263	349,559	\$678,947
Currituck	1,321,553	\$2,084,224	1,412,362	\$2,653,249	1,217,624	\$1,787,323
Dare	9,947,107	\$21,232,498	10,879,281	\$22,594,053	12,311,187	\$18,790,249
Hertford	***	***	***	***	0	\$0
Hyde	3,727,560	\$6,716,425	4,407,157	\$8,984,023	4,820,304	\$8,214,279
Inland Counties ¹	1,020,610	\$1,208,456	1,047,271	\$1,365,665	168,230	\$374,686
New Hanover	1,191,850	\$3,025,844	1,132,940	\$2,874,948	1,248,657	\$2,790,603
Onslow	987,357	\$2,687,564	1,276,225	\$3,658,366	1,280,804	\$3,536,819
Pamlico	2,291,413	\$4,591,654	4,107,614	\$11,050,579	4,177,019	\$9,157,743
Pasquotank	***	***	***	***	412,012	\$494,551
Pender	839,811	\$2,202,430	882,314	\$2,358,860	859,216	\$2,040,403
Perquimans	1,389,712	\$1,364,884	1,089,089	\$1,136,325	1,040,509	\$1,152,928
Tyrrell	2,244,850	\$2,360,368	3,260,218	\$4,201,310	2,695,701	\$3,276,519
Washington	***	***	***	***	***	***

Table II.8	Commercial seafood landings by county of landing.
------------	---

^{***} Indicates confidential data. ¹Confidential data were added to "Inland Counties" totals.

	201	9	201	8	201	7
County	Pounds	Value	Pounds	Value	Pounds	Value
Beaufort	2,279,622	\$2,378,045	2,096,939	\$2,307,721	2,489,730	\$2,636,031
Bertie	***	***	***	***	***	***
Brunswick	1,652,079	\$4,878,701	1,113,915	\$3,278,621	1,648,618	\$4,558,704
Camden	2,844,898	\$3,456,794	2,363,115	\$2,736,295	2,916,790	\$3,884,037
Carteret	7,440,927	\$18,663,688	6,743,677	\$16,597,862	8,682,629	\$20,669,552
Chowan	989,991	\$300,643	792,796	\$299,936	735,952	\$304,320
Craven	373,948	\$657,717	389,913	\$629,376	324,944	\$442,415
Currituck	1,643,501	\$1,851,977	1,344,051	\$1,571,343	1,416,051	\$1,699,968
Dare	13,967,431	\$19,823,900	12,619,222	\$19,282,376	14,138,748	\$23,683,749
Hertford	***	***	***	***	***	***
Hyde	6,454,595	\$9,210,140	6,385,772	\$10,817,966	7,316,600	\$12,818,311
Inland Counties ¹	119,331	\$331,813	114,572	\$241,251	158,370	\$332,580
New Hanover	1,476,483	\$3,022,672	1,035,801	\$2,223,716	1,259,341	\$2,699,377
Onslow	2,058,937	\$5,369,638	1,460,036	\$3,582,051	2,316,563	\$5,794,726
Pamlico	4,239,713	\$9,040,913	3,726,906	\$8,051,828	4,281,749	\$9,919,977
Pasquotank	625,129	\$688,648	672,481	\$796,834	892,232	\$1,154,145
Pender	778,964	\$1,625,648	609,985	\$1,354,538	845,685	\$1,929,209
Perquimans	1,375,277	\$1,441,073	1,612,047	\$1,922,785	1,570,223	\$1,770,108
Tyrrell	4,779,513	\$4,100,869	2,684,793	\$2,149,152	3,430,334	\$2,397,800
Washington	0	\$0	0	\$0	0	\$0

	201	6	201	5	201	4
County	Pounds	Value	Pounds	Value	Pounds	Value
Beaufort	3,404,104	\$3,224,480	4,495,364	\$4,932,428	3,249,440	\$4,403,721
Bertie	***	***	***	***	***	***
Brunswick	1,669,337	\$4,519,352	1,278,243	\$3,204,982	1,112,667	\$2,909,351
Camden	3,371,202	\$3,696,546	5,446,271	\$5,343,108	4,630,240	\$6,091,805
Carteret	7,999,971	\$18,219,584	8,661,886	\$18,307,561	7,299,214	\$14,583,443
Chowan	685,110	\$237,713	591,584	\$219,963	446,182	\$199,679
Craven	391,139	\$518,017	498,110	\$710,452	389,014	\$608,256
Currituck	1,542,398	\$1,677,367	1,914,901	\$2,196,555	2,079,441	\$2,944,797
Dare	16,100,333	\$21,279,105	18,184,762	\$20,975,965	22,252,532	\$26,596,445
Hertford	***	***	15,305	\$7,175	***	***
Hyde	7,860,845	\$12,864,331	6,753,795	\$10,981,681	5,239,588	\$10,352,880
Inland Counties ¹	185,001	\$355,267	200,443	\$351,430	219,048	\$367,843
New Hanover	1,254,588	\$2,411,557	1,071,911	\$2,094,550	1,252,362	\$2,386,070
Onslow	2,568,549	\$6,574,507	1,822,159	\$6,034,795	1,706,415	\$4,639,413
Pamlico	4,415,991	\$10,592,524	4,054,267	\$8,503,740	2,513,620	\$6,465,954
Pasquotank	1,552,129	\$1,631,780	1,923,425	\$2,028,290	1,989,500	\$2,660,992
Pender	892,147	\$1,808,730	891,802	\$1,724,204	830,158	\$1,611,802
Perquimans	1,388,517	\$1,632,778	1,738,222	\$2,226,655	1,693,013	\$2,560,722
Tyrrell	4,714,422	\$2,928,358	6,427,149	\$4,922,453	5,072,978	\$4,727,104
Washington	***	***	0	\$0	0	\$0

Table II.8	Commercial seafood landings by county of landing (continued).

¹Confidential data were added to "Inland Counties" totals.

	201	3	201	2	201	1
County	Pounds	Value	Pounds	Value	Pounds	Value
Beaufort	2,159,564	\$3,237,300	3,330,657	\$3,079,367	5,023,479	\$4,152,472
Bertie	***	***	***	***	38,388	\$10,280
Brunswick	1,245,193	\$3,237,803	1,237,742	\$2,752,532	1,326,416	\$2,768,919
Camden	4,096,064	\$5,870,489	4,322,362	\$4,330,807	4,150,476	\$3,131,750
Carteret	6,382,837	\$11,664,336	6,503,851	\$11,228,715	5,351,174	\$8,278,250
Chowan	546,029	\$287,406	574,843	\$335,009	413,085	\$239,763
Craven	443,793	\$608,423	593,407	\$608,674	717,493	\$807,931
Currituck	1,565,378	\$2,300,567	1,945,318	\$1,965,199	1,603,352	\$1,380,009
Dare	16,100,995	\$21,313,461	16,751,090	\$21,073,926	24,599,293	\$22,467,509
Hertford	***	***	***	***	***	***
Hyde	4,144,541	\$7,376,227	6,918,378	\$7,977,500	9,031,765	\$9,423,787
Inland Counties ¹	155,787	\$287,453	162,666	\$266,182	153,995	\$246,178
New Hanover	1,197,792	\$2,348,682	1,441,653	\$2,389,181	1,460,422	\$2,371,088
Onslow	1,747,666	\$4,560,542	2,017,616	\$4,583,456	1,820,271	\$3,895,819
Pamlico	1,861,628	\$4,497,168	2,765,390	\$4,620,865	3,539,844	\$6,477,985
Pasquotank	1,716,958	\$2,637,912	1,423,397	\$1,603,366	1,652,881	\$1,206,310
Pender	848,278	\$1,592,380	814,900	\$1,419,408	840,520	\$1,417,835
Perquimans	1,586,832	\$2,558,658	1,433,640	\$1,686,005	1,242,962	\$964,818
Tyrrell	4,397,899	\$4,724,874	4,454,024	\$2,650,899	4,536,197	\$1,943,304
Washington	***	***	***	***	0	\$0

	201	0	200	9	200	8
County	Pounds	Value	Pounds	Value	Pounds	Value
Beaufort	4,823,056	\$4,644,690	3,837,501	\$3,474,466	4,580,352	\$4,099,403
Bertie	***	***	***	***	***	***
Brunswick	1,589,966	\$3,171,766	1,888,512	\$3,537,939	1,925,722	\$4,150,575
Camden	3,645,964	\$3,189,118	3,832,549	\$4,104,569	4,245,487	\$3,647,911
Carteret	6,065,270	\$9,253,177	5,577,356	\$9,553,217	6,027,191	\$11,233,558
Chowan	451,643	\$389,701	765,565	\$657,421	1,024,048	\$896,818
Craven	614,054	\$729,869	515,899	\$523,023	579,851	\$604,878
Currituck	1,814,522	\$1,803,842	2,738,120	\$3,085,818	2,506,118	\$2,405,503
Dare	25,613,593	\$22,016,773	25,447,498	\$21,932,021	22,712,673	\$23,004,813
Hertford	13,462	\$8,808	***	***	***	***
Hyde	9,230,270	\$10,582,384	7,007,500	\$8,108,650	8,691,794	\$10,817,732
Inland Counties ¹	664,463	\$541,248	131,344	\$184,936	110,631	\$171,278
New Hanover	1,475,560	\$2,272,778	1,463,768	\$2,127,668	1,723,248	\$2,492,705
Onslow	2,015,763	\$4,447,869	2,028,589	\$3,952,355	2,623,174	\$6,108,333
Pamlico	4,410,038	\$8,425,325	3,559,703	\$6,240,605	4,566,908	\$7,679,743
Pasquotank	1,829,314	\$1,696,429	1,781,300	\$1,808,029	1,499,484	\$1,452,721
Pender	840,187	\$1,354,707	825,585	\$1,070,019	697,483	\$997,519
Perquimans	2,177,957	\$2,017,789	2,161,602	\$2,405,460	1,867,846	\$2,026,609
Tyrrell	4,726,778	\$3,320,459	4,526,443	\$3,709,536	4,569,584	\$3,763,164
Washington	***	***	874,490	\$720,229	1,248,633	\$1,256,436

Table II.8 Commercial seafood landings by county of landing (continued).

*** Indicates confidential data. ¹Confidential data were added to "Inland Counties" totals.

	200	7	200	6	200	5
County	Pounds	Value	Pounds	Value	Pounds	Value
Beaufort	3,642,129	\$3,465,846	4,613,054	\$3,072,633	4,733,634	\$3,499,329
Bertie	***	***	***	***	***	***
Brunswick	1,953,962	\$3,810,274	2,274,952	\$3,860,273	2,009,466	\$3,375,848
Camden	2,973,324	\$3,032,980	2,054,055	\$1,496,357	2,092,856	\$1,666,401
Carteret	6,577,692	\$11,758,106	6,690,483	\$10,542,777	19,297,720	\$11,424,679
Chowan	771,057	\$631,346	683,120	\$432,011	724,349	\$374,744
Craven	417,932	\$429,187	712,691	\$477,929	699,967	\$533,625
Currituck	1,982,875	\$2,247,667	1,508,778	\$1,241,688	1,313,922	\$1,237,746
Dare	22,379,838	\$23,135,374	26,592,842	\$22,810,417	27,042,154	\$20,870,848
Hertford	***	***	***	***	***	***
Hyde	6,387,897	\$9,961,043	6,618,692	\$7,406,151	7,365,279	\$6,158,221
Inland Counties ¹	132,942	\$219,479	150,229	\$209,561	169,526	\$170,108
New Hanover	1,575,024	\$2,661,608	1,709,296	\$2,325,840	1,381,366	\$1,984,655
Onslow	2,548,886	\$5,539,328	2,549,223	\$5,060,883	1,517,949	\$3,681,584
Pamlico	4,838,538	\$8,191,869	4,149,317	\$4,998,079	5,048,666	\$5,321,618
Pasquotank	766,193	\$1,053,125	782,475	\$843,482	1,057,464	\$954,930
Pender	693,528	\$1,080,950	632,104	\$751,226	624,065	\$565,453
Perquimans	1,147,958	\$1,452,648	1,669,396	\$1,452,089	1,063,408	\$927,389
Tyrrell	3,059,919	\$2,469,638	4,097,877	\$2,190,364	2,923,396	\$1,618,751
Washington	1,025,286	\$1,143,071	1,254,764	\$913,557	563,723	\$522,475

	200	4	200	3	200	2
County	Pounds	Value	Pounds	Value	Pounds	Value
Beaufort	5,218,169	\$3,671,694	6,247,212	\$5,290,595	6,409,978	\$5,702,674
Bertie	28,383	\$11,075	21,820	\$11,566	85,522	\$34,711
Brunswick	2,404,262	\$3,788,163	2,234,861	\$3,460,757	2,179,439	\$3,305,267
Camden	2,072,470	\$1,834,027	3,654,632	\$4,102,430	2,417,663	\$2,927,849
Carteret	61,071,095	\$19,414,006	59,161,337	\$18,759,619	82,063,534	\$19,750,593
Chowan	609,001	\$301,324	874,079	\$483,472	942,148	\$449,909
Craven	807,392	\$515,457	963,336	\$751,616	873,648	\$740,739
Currituck	2,097,390	\$1,643,460	2,014,165	\$2,151,322	3,320,548	\$3,614,111
Dare	31,185,781	\$20,518,707	32,531,807	\$20,075,541	28,885,154	\$23,012,023
Hertford	***	***	***	***	***	***
Hyde	9,230,668	\$7,875,959	10,576,504	\$8,823,278	10,647,958	\$9,540,277
Inland Counties ¹	177,503	\$178,113	231,504	\$209,012	249,709	\$206,296
New Hanover	1,725,600	\$2,224,553	1,811,094	\$2,677,715	1,763,671	\$2,556,967
Onslow	2,333,216	\$4,609,788	2,933,792	\$5,291,573	2,929,750	\$5,501,681
Pamlico	7,035,847	\$7,219,044	5,517,436	\$5,800,535	5,826,838	\$7,021,721
Pasquotank	1,897,746	\$1,541,135	3,239,107	\$3,006,559	3,341,211	\$2,996,952
Pender	554,400	\$620,866	610,732	\$730,963	549,404	\$747,503
Perquimans	1,318,462	\$1,153,182	1,758,319	\$1,524,524	2,369,701	\$2,374,948
Tyrrell	3,282,247	\$1,848,597	4,259,950	\$3,339,298	3,966,659	\$3,092,913
Washington	1,057,670	\$735,924	781,818	\$622,457	1,351,769	\$1,170,404

Table II.8 Commercial searcou landings by county of landing (continued).	Table II.8	Commercial seafood landings by county of landing (continued).
--	------------	---

^t Indicates confidential data. ¹Confidential data were added to "Inland Counties" totals.

	200	1	200	0	199	9
County	Pounds	Value	Pounds	Value	Pounds	Value
Beaufort	4,776,900	\$4,907,553	7,394,790	\$7,156,475	10,820,570	\$7,370,878
Bertie	74,534	\$29,393	109,037	\$46,188	147,642	\$62,508
Brunswick	2,410,822	\$3,694,046	2,600,902	\$4,294,369	2,946,186	\$5,300,956
Camden	2,308,912	\$2,689,077	2,768,148	\$3,330,128	2,023,684	\$1,527,574
Carteret	66,193,598	\$18,800,443	69,003,786	\$20,757,599	57,126,849	\$19,451,852
Chowan	1,036,071	\$440,313	1,566,293	\$697,358	1,394,165	\$685,535
Craven	755,321	\$628,082	669,274	\$548,526	877,582	\$644,186
Currituck	2,054,782	\$2,050,575	2,074,254	\$2,021,142	2,372,177	\$1,698,541
Dare	31,515,245	\$24,829,692	33,330,693	\$26,351,359	33,692,276	\$22,667,226
Hertford	***	***	28,013	\$11,379	60,776	\$23,118
Hyde	9,099,192	\$8,210,058	11,985,385	\$12,705,953	15,653,575	\$12,656,679
Inland Counties ¹	192,200	\$170,767	138,331	\$166,904	156,224	\$153,747
New Hanover	1,651,734	\$2,371,855	1,735,017	\$2,490,520	2,060,133	\$2,883,016
Onslow	2,766,666	\$5,434,469	3,014,737	\$6,429,094	2,679,071	\$5,668,797
Pamlico	4,943,147	\$6,448,001	8,754,679	\$12,476,980	11,050,890	\$10,683,357
Pasquotank	1,979,675	\$2,093,436	2,279,306	\$2,420,605	2,563,545	\$1,940,050
Pender	550,113	\$817,866	586,962	\$876,031	663,516	\$833,652
Perquimans	1,623,054	\$1,704,309	1,718,345	\$1,804,634	2,273,449	\$1,938,768
Tyrrell	3,032,481	\$2,612,295	3,760,970	\$3,068,124	4,427,709	\$2,875,156
Washington	200,844	\$209,883	701,177	\$661,440	751,025	\$613,989

	199	8	199	7	199	6
County	Pounds	Value	Pounds	Value	Pounds	Value
Beaufort	10,104,914	\$8,015,017	11,730,954	\$8,272,671	13,854,084	\$9,773,318
Bertie	***	***	***	***	***	***
Brunswick	2,996,541	\$4,845,754	2,785,412	\$4,604,358	2,784,278	\$4,593,194
Camden	1,690,689	\$1,532,161	1,357,224	\$928,689	1,040,711	\$721,420
Carteret	81,009,440	\$21,377,411	128,823,406	\$29,062,199	75,236,806	\$23,131,641
Chowan	1,801,899	\$918,753	1,612,346	\$866,035	2,045,417	\$1,052,106
Craven	836,710	\$624,378	751,578	\$604,430	962,425	\$719,359
Currituck	2,145,108	\$1,867,611	2,109,005	\$1,697,383	2,610,442	\$1,861,066
Dare	36,570,105	\$23,468,050	37,965,834	\$24,148,242	43,053,067	\$23,479,609
Hertford	60,557	\$22,062	17,232	\$8,345	97,697	\$24,685
Hyde	16,122,447	\$10,943,463	14,831,012	\$11,461,200	15,051,232	\$9,753,877
Inland Counties ¹	258,484	\$209,783	208,831	\$135,824	367,454	\$279,359
New Hanover	2,033,257	\$2,876,083	2,224,068	\$3,167,476	1,804,819	\$2,645,396
Onslow	2,664,600	\$5,217,762	2,522,319	\$5,122,150	2,388,049	\$4,444,469
Pamlico	10,471,211	\$9,252,962	12,829,209	\$11,800,957	13,460,405	\$11,832,468
Pasquotank	3,824,416	\$3,500,197	2,471,794	\$2,188,552	6,043,771	\$4,610,338
Pender	544,388	\$792,659	596,240	\$776,830	561,248	\$689,318
Perquimans	1,911,045	\$1,819,887	1,239,824	\$1,127,763	1,859,839	\$1,310,008
Tyrrell	4,750,585	\$3,329,741	4,031,660	\$2,543,786	7,173,036	\$4,091,821
Washington	434,161	\$404,801	457,383	\$471,216	727,822	\$517,718

Table II.8 Commercial seafood landings by county of landing (continued).

^t Indicates confidential data. ¹Confidential data were added to "Inland Counties" totals.

	100	-	400		400	•
-	199	5	199	4	199	3
County	Pounds	Value	Pounds	Value	Pounds	Value
Beaufort	9,905,250	\$8,658,047	10,076,108	\$6,442,223	4,918,238	\$2,272,079
Bertie	***	***	177,297	\$153,594	173,364	\$21,002
Brunswick	3,707,410	\$5,326,154	2,976,168	\$4,497,336	2,396,479	\$3,567,143
Camden	209,842	\$239,536	5,898	\$5,244	90,788	\$45,678
Carteret	80,532,098	\$24,906,873	96,559,262	\$20,535,169	89,947,140	\$18,309,071
Chowan	1,610,296	\$802,703	2,328,338	\$922,836	2,434,738	\$510,823
Craven	504,012	\$504,291	635,902	\$503,097	581,414	\$311,401
Currituck	2,684,864	\$1,940,097	2,001,798	\$1,013,342	1,295,049	\$476,743
Dare	38,983,539	\$27,251,217	38,183,420	\$21,336,692	34,035,050	\$14,040,502
Hertford	53,148	\$13,921	61,806	\$10,182	9,180	\$2,151
Hyde	10,980,132	\$9,682,910	13,586,291	\$10,639,438	12,189,360	\$6,131,467
Inland Counties ¹	259,769	\$222,045	120,116	\$129,309	51,500	\$49,175
New Hanover	2,218,600	\$3,218,894	2,365,571	\$3,073,359	1,954,103	\$2,847,124
Onslow	3,031,601	\$4,969,330	2,791,546	\$4,201,379	3,506,305	\$4,388,078
Pamlico	8,543,045	\$10,886,663	9,217,487	\$9,960,997	5,705,948	\$4,932,715
Pasquotank	6,191,765	\$5,471,849	6,522,378	\$4,400,584	6,780,917	\$3,237,332
Pender	683,842	\$800,128	637,684	\$737,368	1,483,311	\$1,873,426
Perquimans	1,168,039	\$1,070,720	214,815	\$135,216	8,996	\$2,112
Tyrrell	4,497,879	\$3,402,560	4,402,877	\$2,515,137	2,887,573	\$1,472,192
Washington	***	***	47,564	\$57,993	248,023	\$113,578

	199	2	199	1	199	0
County	Pounds	Value	Pounds	Value	Pounds	Value
Beaufort	2,108,611	\$1,170,303	4,377,009	\$1,989,928	5,556,306	\$2,493,771
Bertie	157,714	\$18,623	153,827	\$16,774	166,260	\$33,104
Brunswick	2,295,970	\$3,505,909	2,653,153	\$3,802,878	2,994,535	\$4,594,695
Camden	506,431	\$132,779	851,551	\$146,994	665,256	\$140,918
Carteret	78,968,484	\$16,506,222	136,587,982	\$22,665,854	101,254,152	\$22,683,982
Chowan	3,858,334	\$779,232	3,498,293	\$539,760	2,396,190	\$491,418
Craven	597,943	\$293,949	864,408	\$325,093	345,500	\$121,045
Currituck	1,995,809	\$553,806	2,190,552	\$850,324	1,731,874	\$618,699
Dare	29,904,877	\$13,008,123	22,850,723	\$11,160,676	22,913,372	\$14,038,249
Hertford	154,549	\$15,458	17,561	\$1,534	11,754	\$1,788
Hyde	11,970,320	\$6,089,075	15,183,668	\$7,753,016	15,028,053	\$7,239,892
Inland Counties ¹	27,700	\$20,330	22,880	\$10,520	19,148	\$9,980
New Hanover	1,751,694	\$2,520,307	2,026,266	\$2,552,618	2,405,520	\$3,283,629
Onslow	2,722,744	\$2,809,277	4,067,256	\$4,217,004	4,166,198	\$4,605,631
Pamlico	7,081,927	\$5,946,775	10,119,620	\$7,660,184	10,342,871	\$7,774,458
Pasquotank	6,967,831	\$2,688,331	3,868,682	\$1,202,734	2,973,731	\$969,460
Pender	1,006,837	\$1,176,446	1,277,035	\$1,423,856	1,142,231	\$1,295,114
Perquimans	0	\$0	1,000	\$241	6,625	\$1,017
Tyrrell	2,064,389	\$759,571	1,863,839	\$455,515	639,345	\$253,359
Washington	287,657	\$30,128	165,843	\$12,203	233,948	\$42,081

Table II.8 Commercial seafood landings by county of landing (continued).

*** Indicates confidential data. ¹Confidential data were added to "Inland Counties" totals.

	198	<u>م</u>	198	8	198	7
		-		-		
County	Pounds	Value	Pounds	Value	Pounds	Value
Beaufort	2,632,337	\$1,675,668	4,069,784	\$2,528,514	3,296,819	\$1,550,486
Bertie	249,986	\$47,008	465,794	\$68,891	326,278	\$37,276
Brunswick	2,407,619	\$3,914,181	2,051,142	\$3,116,662	1,943,686	\$3,058,356
Camden	1,703,198	\$391,001	710,883	\$197,754	2,500	\$3,125
Carteret	93,410,724	\$25,431,593	109,943,042	\$26,105,193	85,811,501	\$22,790,252
Chowan	3,012,743	\$686,692	5,155,562	\$873,512	4,862,409	\$895,859
Craven	271,090	\$123,679	644,442	\$209,919	457,640	\$163,260
Currituck	2,447,521	\$722,743	1,723,722	\$531,990	2,024,397	\$489,706
Dare	24,739,171	\$15,597,018	30,682,803	\$16,698,565	28,781,569	\$15,892,184
Hertford	3,189	\$389	155,879	\$18,706	232,726	\$27,927
Hyde	13,925,983	\$6,819,235	13,395,274	\$7,698,443	8,922,881	\$4,829,627
Inland Counties ¹	4,700	\$4,100	0	\$0	88,092	\$14,801
New Hanover	2,058,831	\$2,918,980	1,277,604	\$1,963,640	1,476,499	\$2,828,109
Onslow	3,431,810	\$4,085,663	2,894,257	\$3,757,805	2,129,130	\$2,379,833
Pamlico	9,457,998	\$8,312,504	14,510,649	\$11,504,691	11,089,384	\$8,334,103
Pasquotank	3,170,757	\$1,375,860	2,468,098	\$803,244	2,397,102	\$719,737
Pender	831,723	\$1,078,680	932,465	\$1,096,553	673,873	\$733,242
Perquimans	1,128	\$1,974	6,974	\$8,718	48,771	\$12,757
Tyrrell	1,185,008	\$730,988	1,459,083	\$552,078	2,724,132	\$930,477
Washington	251,963	\$39,651	145,719	\$21,876	34,530	\$16,169

	198	6	198	5	198	4
County	Pounds	Value	Pounds	Value	Pounds	Value
Beaufort	3,299,166	\$2,123,922	5,309,486	\$2,776,841	6,260,734	\$2,109,096
Bertie	1,079,174	\$158,461	1,605,101	\$166,555	1,002,168	\$108,705
Brunswick	2,108,991	\$3,309,899	1,854,634	\$2,435,251	12,405,410	\$4,248,812
Camden	4,803	\$4,103	11,199	\$2,086	0	\$0
Carteret	98,899,661	\$24,478,964	133,175,357	\$22,707,433	185,268,781	\$21,299,023
Chowan	6,999,375	\$872,745	9,622,835	\$991,933	5,280,668	\$666,081
Craven	688,710	\$218,442	857,433	\$342,586	558,570	\$204,978
Currituck	1,742,901	\$390,934	899,559	\$190,117	665,361	\$178,999
Dare	27,208,180	\$12,331,686	27,389,079	\$13,308,344	28,054,470	\$10,845,759
Hertford	759,300	\$66,118	1,211,850	\$75,179	258,448	\$25,597
Hyde	5,238,109	\$3,734,769	7,479,009	\$4,470,615	10,121,620	\$3,286,808
Inland Counties ¹	72,000	\$20,850	105,834	\$16,968	189,477	\$47,103
New Hanover	1,556,849	\$2,057,497	1,039,237	\$1,173,873	1,601,163	\$1,869,010
Onslow	2,481,480	\$2,539,348	3,039,006	\$2,905,366	2,829,568	\$3,217,880
Pamlico	10,734,563	\$8,858,206	15,301,487	\$11,082,686	17,564,259	\$7,112,074
Pasquotank	2,788,966	\$619,169	2,264,278	\$507,090	900,456	\$253,382
Pender	837,800	\$764,814	838,861	\$843,139	936,242	\$1,073,338
Perquimans	4,500	\$4,950	465,506	\$91,857	287,355	\$69,974
Tyrrell	1,858,472	\$554,089	1,731,373	\$442,711	1,503,822	\$455,028
Washington	518,625	\$121,883	672,964	\$62,236	1,480,419	\$191,421

Table II.8 Commercial seafood landings by county of landing (continued).

*** Indicates confidential data. ¹Confidential data were added to "Inland Counties" totals.

	198	3	198	2	198	1
Country -		-				-
County	Pounds	Value	Pounds	Value	Pounds	Value
Beaufort	4,729,171	\$1,944,485	5,552,376	\$2,446,716	6,895,157	\$2,006,372
Bertie	1,085,024	\$115,925	1,328,498	\$128,274	1,239,711	\$118,586
Brunswick	46,484,504	\$5,647,185	105,751,534	\$6,791,497	164,743,964	\$8,970,536
Camden	69,637	\$45,196	18,800	\$13,216	0	\$0
Carteret	167,199,484	\$21,620,473	116,427,330	\$20,028,014	177,208,124	\$17,406,837
Chowan	4,911,080	\$519,941	7,089,979	\$727,144	3,875,757	\$540,154
Craven	485,140	\$268,372	59,853	\$101,171	115,960	\$33,127
Currituck	1,493,431	\$371,745	2,319,182	\$487,810	1,178,710	\$253,846
Dare	27,018,184	\$9,387,301	32,476,683	\$12,998,991	39,421,902	\$12,892,976
Hertford	256,147	\$25,484	1,423,916	\$98,890	730,038	\$46,491
Hyde	9,190,366	\$3,632,096	9,537,139	\$3,457,336	10,251,802	\$2,956,529
Inland Counties ¹	142,435	\$48,259	98,207	\$16,472	131,124	\$22,375
New Hanover	1,551,832	\$1,610,953	2,223,125	\$2,460,660	2,416,735	\$2,168,425
Onslow	2,995,544	\$3,005,742	4,078,931	\$4,346,447	2,377,552	\$1,993,147
Pamlico	14,022,233	\$7,134,653	14,020,197	\$7,687,936	17,329,190	\$6,710,365
Pasquotank	2,735,308	\$657,014	1,590,704	\$400,674	963,225	\$295,913
Pender	729,642	\$808,587	1,055,175	\$1,087,334	684,544	\$622,902
Perquimans	168,828	\$30,444	241,808	\$33,653	151,507	\$18,849
Tyrrell	1,637,102	\$455,471	1,535,758	\$361,359	1,466,183	\$327,955
Washington	827,738	\$95,659	1,138,728	\$150,258	824,698	\$134,625

	198	1980 1979		9 1978		8
County	Pounds	Value	Pounds	Value	Pounds	Value
Beaufort	6,867,847	\$2,732,881	7,147,150	\$1,941,975	4,736,063	\$1,525,129
Bertie	1,507,313	\$120,242	1,752,034	\$174,717	2,234,582	\$133,638
Brunswick	72,507,742	\$6,515,337	85,555,801	\$5,746,083	94,461,695	\$5,762,468
Camden	0	\$0	0	\$0	0	\$0
Carteret	181,156,111	\$23,307,684	218,540,649	\$21,396,881	139,365,478	\$14,527,552
Chowan	5,837,756	\$527,714	4,659,482	\$467,946	5,427,526	\$498,335
Craven	206,261	\$43,747	160,471	\$35,463	42,300	\$8,638
Currituck	486,548	\$125,989	920,208	\$212,209	1,006,234	\$267,836
Dare	41,585,041	\$13,731,161	34,562,545	\$12,987,797	22,562,451	\$9,083,654
Hertford	1,043,865	\$73,353	0	\$0	0	\$0
Hyde	13,055,684	\$4,181,970	8,014,483	\$2,040,360	8,327,769	\$1,885,751
Inland Counties ¹	178,517	\$37,576	301,785	\$40,809	151,050	\$6,091
New Hanover	3,140,795	\$2,770,507	3,000,611	\$2,535,326	1,039,871	\$782,429
Onslow	4,092,464	\$3,385,907	3,472,332	\$3,066,936	1,623,357	\$899,741
Pamlico	21,380,720	\$9,736,730	19,525,274	\$6,573,003	15,412,700	\$4,317,501
Pasquotank	344,835	\$186,528	349,483	\$162,067	591,469	\$206,447
Pender	1,144,164	\$961,309	793,467	\$720,476	296,214	\$136,792
Perquimans	149,366	\$16,422	86,050	\$6,550	0	\$0
Tyrrell	976,122	\$228,303	1,250,187	\$276,583	1,729,385	\$440,298
Washington	531,655 al data	\$100,150	380,072	\$68,884	533,203	\$126,565

Table II.8 Commercial seafood landings by county of landing (continued).

^t Indicates confidential data. ¹Confidential data were added to "Inland Counties" totals.

	197	7	1976	2	197	
-				-		-
County	Pounds	Value	Pounds	Value	Pounds	Value
Beaufort	5,864,808	\$1,983,389	5,964,262	\$2,202,949	3,802,110	\$916,736
Bertie	1,604,374	\$81,238	2,214,413	\$118,241	1,540,042	\$64,246
Brunswick	67,319,250	\$2,332,580	74,949,763	\$3,415,740	86,944,826	\$2,764,349
Camden	0	\$0	0	\$0	0	\$0
Carteret	121,281,802	\$10,367,106	93,212,768	\$9,329,389	100,941,760	\$7,062,131
Chowan	8,256,173	\$684,251	5,377,678	\$475,161	5,475,228	\$412,675
Craven	7,903	\$1,263	25,979	\$6,278	14,070	\$3,619
Currituck	637,407	\$126,901	530,085	\$119,870	262,416	\$105,497
Dare	18,412,125	\$5,035,096	20,122,591	\$5,017,852	15,951,759	\$3,285,932
Hertford	0	\$0	0	\$0	0	\$0
Hyde	4,993,276	\$1,604,012	2,875,720	\$938,959	3,203,818	\$769,914
Inland Counties ¹	169,677	\$20,018	124,692	\$20,887	227,034	\$21,017
New Hanover	776,972	\$304,723	671,916	\$316,605	749,810	\$322,226
Onslow	1,431,849	\$846,685	1,676,625	\$976,509	1,752,615	\$842,229
Pamlico	12,024,886	\$4,484,026	10,830,259	\$3,954,003	9,164,029	\$2,536,257
Pasquotank	256,462	\$91,936	453,397	\$127,018	196,068	\$54,725
Pender	227,005	\$60,158	101,088	\$65,738	107,758	\$60,213
Perquimans	0	\$0	0	\$0	0	\$0
Tyrrell	1,001,559	\$240,111	748,719	\$200,422	765,776	\$143,105
Washington	485,057	\$110,942	597,280	\$123,663	604,372	\$87,806

	1974		1973		19	72
County	Pounds	Value	Pounds	Value	Pounds	Value
Beaufort	3,437,377	\$733,580	2,971,873	\$773,498	2,790,289	\$589,440
Bertie	902,347	\$41,339	1,998,488	\$67,107	3,011,901	\$59,270
Brunswick	44,906,656	\$1,884,041	40,568,944	\$2,566,849	60,075,470	\$1,602,702
Camden	0	\$0	0	\$0	0	\$0
Carteret	110,276,372	\$7,536,820	54,932,175	\$6,528,120	72,359,105	\$4,958,032
Chowan	6,985,110	\$491,881	7,555,810	\$473,071	9,821,572	\$411,212
Craven	27,100	\$4,805	28,126	\$4,943	15,995	\$2,990
Currituck	430,458	\$103,398	87,562	\$15,677	204,695	\$27,460
Dare	13,905,356	\$2,480,926	11,699,304	\$2,175,304	9,565,406	\$1,505,273
Hertford	0	\$0	0	\$0	0	\$0
Hyde	3,663,667	\$924,528	2,224,540	\$615,937	2,448,435	\$531,414
Inland Counties ¹	142,277	\$12,552	85,240	\$3,274	92,366	\$2,721
New Hanover	882,617	\$323,435	558,105	\$251,136	582,616	\$216,322
Onslow	1,548,851	\$660,758	1,536,401	\$701,340	1,487,021	\$522,516
Pamlico	7,281,038	\$1,864,885	4,439,458	\$1,533,697	3,750,526	\$1,145,027
Pasquotank	298,423	\$56,017	186,485	\$28,883	175,220	\$23,695
Pender	214,553	\$46,727	180,193	\$36,588	181,998	\$31,199
Perquimans	0	\$0	0	\$0	0	\$0
Tyrrell	778,441	\$92,719	1,130,395	\$146,384	1,068,159	\$131,449
Washington	368,559	\$66,026	269,563	\$32,824	270,786	\$38,117

Table II.8 Commercial seafood landings by county of landing (continued).

		20	22	20	21
County	Dealer City ¹	Pounds	Value	Pounds	Value
Beaufort	Aurora/Blounts Creek	238,393	\$435,445	***	***
	Bath	148,311	\$273,459	245,685	\$514,452
	Beaufort Other	367	\$1,140	351,959	\$650,737
	Belhaven	454,409	\$730,463	535,133	\$826,955
	Washington	192,251	\$372,573	307,518	\$608,670
Bertie	Bertie Other	***	***	***	***
Brunswick	Brunswick Other	0	\$0	0	\$0
Dianowiok	Calabash	87,064	\$193,218	93,081	\$214,946
	Shallotte	567,475	\$2,214,553	869,289	\$3,056,709
	Southport	112,572	\$424,405	150,336	\$519,303
Comdon					
Camden	Camden Other Shiloh	1,869	\$13,312	2,084	\$16,137
Cartanat		1,074,509	\$1,724,026	1,833,298	\$3,763,581
Carteret	Bogue Banks	67,836	\$152,710	99,153	\$223,042
	Carteret Other	383,823	\$676,949	345,227	\$747,465
	Downeast Communities	1,122,816	\$1,951,930	1,255,704	\$2,496,584
	Morehead City/Beaufort	4,336,167	\$9,876,726		\$13,492,394
	Western Carteret	172,225	\$822,809	175,853	\$714,801
Chowan	Chowan Other	821,768	\$257,426	872,702	\$265,344
	Edenton	***	***	***	***
Craven	Craven Other	996	\$7,126	2,714	\$14,630
	Havelock	0	\$0	***	***
	New Bern/Bridgeton	307,892	\$1,212,070	310,188	\$776,633
Currituck	Central Currituck	186,368	\$318,303	205,716	\$389,282
	Currituck Other	8,790	\$16,216	0	\$0
	Knotts Island/Corolla	79,636	\$151,116	193,949	\$358,562
	Moyock/Barco	855,090	\$1,282,734	765,734	\$1,390,084
	Southern Currituck	191,670	\$315,854	246,963	\$515,322
Dare	Bodie Island	78,337	\$125,313	78,231	\$106,882
	Dare Other	400,261	\$1,182,104	596,464	\$1,864,103
	Hatteras Island	2,174,430	\$3,291,323	2,466,291	\$3,333,799
	Mainland Dare	1,189,492	\$1,930,199	1,025,833	\$2,186,751
	Manteo	0	\$0	158,589	\$487,272
	Wanchese	6,104,586	\$14,703,559	6,553,874	\$14,615,247
Hertford	Hertford Other	***	***	***	***
Hyde	Engelhard	1,865,655	\$3,786,679	2,097,746	\$5,007,610
Tiyuc	Hyde Other	30,664	\$130,568	2,037,740	\$86,911
	Ocracoke	457,607	\$551,091	452,053	\$630,373
	Swan Quarter	1,373,634		1,835,929	
New Hanover	-		\$2,248,087	1,035,929	\$3,259,129
New Harlover	New Hanover Other	1,802	\$10,304		\$0
0	Wilmington Area	1,190,048	\$3,015,541	1,132,940	\$2,874,948
Onslow	Hubert	43,163	\$58,070	35,412	\$60,603
	Jacksonville	57,868	\$114,435	58,073	\$102,145
	Onslow Other	28,520	\$50,013	29,051	\$62,813
	Sneads Ferry	735,351	\$2,045,972	1,023,605	\$3,018,227
	Swansboro	122,456	\$419,074	130,084	\$414,579
Pamlico	Arapahoe	63,547	\$100,716	***	***
	Bayboro/Alliance/Grantsboro/Stonewall	124,006	\$281,660	264,181	\$756,526
	Hobucken/Lowland	313,767	\$916,987	935,898	\$2,799,797
	Merritt	207,477	\$313,273	209,260	\$302,849
	Oriental	1,285,403	\$2,386,658	2,419,757	\$6,609,354
	Pamlico Other	297,212	\$592,361	278,518	\$582,053
	Vandemere	***	***	***	***
Pasquotank		***	***	***	***
		441.984	\$473.074	284.576	\$411,324
Pender					\$238,621
	-				\$1,751,266
					\$368,973
*** Indicates confid		200,112	<i>4010,010</i>	,	<i>4000,010</i>
Pasquotank Pender *** Indicates confid	Elizabeth City Pasquotank Other Burgaw Hampstead Pender Other dential data	*** 441,984 93,827 515,872 230,112	*** \$473,074 \$287,189 \$1,404,595 \$510,645	*** 284,576 96,928 617,922 167,464	\$238 \$1,75

		2022			2021		
County	Dealer City ¹	Pounds	Value	Pounds	Value		
Perquimans	Hertford	1,154,432	\$1,294,757	888,392	\$1,073,275		
	Perquimans Other	235,280	\$70,127	200,697	\$63,049		
Tyrrell	Columbia	2,244,850	\$2,360,368	3,260,218	\$4,201,310		
	Tyrrell Other	0	\$0	0	\$0		
Washington	Plymouth	***	***	***	***		
_	Roper	0	\$0	0	\$0		
	Washington Other	488,747	\$454,033	682,045	\$688,936		

*** Indicates confidential data

- Bath = Bath and Pinetown 1)
- Belhaven = Belhaven and Pantego 2)
- Bodie Island = Kill Devil Hills, Nags Head, and Kitty Hawk 3)
- 4) Bogue Banks = Atlantic Beach, Emerald Isle, Pine Knoll Shores, and Salter Path
- Burgaw = Burgaw, Atkinson, Currie, Rocky Point, and Willard 5)
- 6) Calabash = Longwood, Ocean Isle, Stantonburg, Sunset, Ash, Sunset Beach, and Calabash
- Central Currituck = Coinjock, Aydlett, Poplar Branch, and Grandy 7)
- 8) Downeast Communities = Harkers Island, Gloucester, Marshallberg, Atlantic, Sea Level,
- Davis, Cedar Island, Smyrna, Stacy, and Williston
- 9) Hampstead = Hampstead, Surf City, Topsail, and Hampton
- Hatteras Island = Rodanthe, Waves, Salvo, Avon, Buxton, Frisco, and Hatteras Mainland Dare = Manns Harbor, Stumpy Point, and East Lake 10)
- 11)
- 12) Moyock/Barco = Moyock, Shawboro, Currituck, Maple, and Barco
- Shallotte = Bolivia, Holden Beach, Varnamtown, Winnabow, Leland, Supply, and Shallotte 13)
- 14) Southern Currituck = Jarvisburg, Powells Point, Harbinger, and Point Harbor
- Southport = Boiling Spring Lakes, Long Beach, Oak Island, Yaupon Beach, and Southport 15)
- 16) Washington = Washington and Chocowinity
- Western Carteret = Newport, Cape Carteret, and Cedar Point 17)
- Wilmington Area = Wilmington, Carolina Beach, Castle Hayne, Kure Beach, and Wrightsville Beach 18)

		20	20	20	19
County	Dealer City ¹	Pounds	Value	Pounds	Value
Beaufort	Aurora/Blounts Creek	349,906	\$591,939	646,516	\$686,993
	Bath	200,640	\$361,846	705,013	\$677,935
	Beaufort Other	26,023	\$40,737	19	\$64
	Belhaven	517,504	\$654,081	366,450	\$314,442
	Washington	419,569	\$742,858	561,623	\$698,610
Bertie	Bertie Other	***	***	***	***
Brunswick	Brunswick Other	8,794	\$16,110	25	\$63
	Calabash	102,873	\$211,442	151,063	\$337,295
	Shallotte	779,136	\$2,468,996	1,159,351	\$3,533,461
	Southport	187,820	\$508,161	341,640	\$1,007,882
Camden	Camden Other	3,562	\$9,352	1,025	\$4,112
Califacti	Shiloh	1,492,108	\$2,548,179	2,843,873	\$3,452,682
Carteret	Bogue Banks	210,491	\$589,349	170,247	\$466,072
ouncier	Carteret Other	293,977	\$528,793	414,344	\$1,035,044
	Downeast Communities	1,185,509	\$2,176,415	1,217,784	\$2,352,334
	Morehead City/Beaufort		\$12,995,840		\$14,317,421
	Western Carteret	168,217	\$479,749	179,574	\$492,816
Chowan	Chowan Other	921,665	\$311,424	989,991	\$300,643
Chowan	Edenton	921,005	φ311,424 ***	909,991	φ300,0 4 3 ***
Crayon		2,480		15,955	
Craven	Craven Other		\$11,965	15,955	\$76,276
	Havelock	0	\$0		
A H H	New Bern/Bridgeton	347,080	\$666,981	357,993	\$581,441
Currituck	Central Currituck	161,409	\$239,973		
	Currituck Other	14,380	\$22,116	190,303	\$229,580
	Knotts Island/Corolla	77,252	\$110,558	222,384	\$214,969
	Moyock/Barco	701,446	\$996,788	841,543	\$983,460
_	Southern Currituck	263,138	\$417,888	389,271	\$423,967
Dare	Bodie Island	70,834	\$104,437	76,505	\$152,954
	Dare Other	605,807	\$1,215,557	1,214,284	\$1,800,724
	Hatteras Island	3,040,489	\$3,300,542	3,646,996	\$3,582,611
	Mainland Dare	987,124	\$1,650,840	1,287,020	\$1,970,581
	Manteo	180,662	\$412,553	133,808	\$314,854
	Wanchese	7,426,272		7,608,817	\$12,002,177
Hertford	Hertford Other	***	***	***	***
Hyde	Engelhard	2,619,897	\$4,966,954	2,720,127	\$5,175,234
	Hyde Other	35,365	\$99,134	6,783	\$27,046
	Ocracoke	349,146	\$442,162	400,378	\$567,715
	Swan Quarter	1,815,895	\$2,706,028	3,327,308	\$3,440,146
New Hanover	New Hanover Other	40,959	\$87,787	1,974	\$9,325
	Wilmington Area	1,207,698	\$2,702,816	1,474,509	\$3,013,347
Onslow	Hubert	15,937	\$37,481	8,612	\$21,059
	Jacksonville	78,603	\$120,358	87,196	\$131,034
	Onslow Other	75,415	\$201,246	50,514	\$145,477
	Sneads Ferry	984,536	\$2,778,976	1,748,519	\$4,605,861
	Swansboro	126,313	\$398,757	164,096	\$466,207
Pamlico	Arapahoe	28,106	\$46,528	27,384	\$42,058
	Bayboro/Alliance/Grantsboro/Stonewall	84,616	\$224,787	32,208	\$96,517
	Hobucken/Lowland	982,917	\$2,260,574	1,053,004	\$2,529,946
	Merritt	301,617	\$367,818	357,606	\$361,591
	Oriental	2,395,238	\$5,412,251	2,338,839	\$5,008,613
	Pamlico Other	384,525	\$845,784	430,672	\$1,002,187
	Vandemere	504,JZJ ***	φ04J,704 ***	430,072	φ1,002,107 ***
Desquetenk		412 012	¢404 551	625 120	¢600 640
Pasquotank	Elizabeth City	412,012 0	\$494,551 \$0	625,129 0	\$688,648 ¢0
Ponder	Pasquotank Other			-	\$0 \$176 502
Pender	Burgaw	103,355	\$245,220	78,435	\$176,592
	Hampstead Pender Other	612,565 143,296	\$1,432,926 \$362,257	591,317 109,212	\$1,139,343 \$309,713
			רבע עוזר מ		

		2020		201	9
County	Dealer City ¹	Pounds	Value	Pounds	Value
Perquimans	Hertford	914,358	\$1,087,085	1,192,244	\$1,288,333
	Perquimans Other	126,151	\$65,843	183,033	\$152,740
Tyrrell	Columbia	2,695,701	\$3,276,519	4,779,513	\$4,100,869
	Tyrrell Other	0	\$0	0	\$0
Washington	Plymouth	***	***	0	\$0
	Roper	0	\$0	0	\$0
	Washington Other	58,138	\$105,502	0	\$0

*** Indicates confidential data

- Bath = Bath and Pinetown 1)
- Belhaven = Belhaven and Pantego 2)
- 3) Bodie Island = Kill Devil Hills, Nags Head, and Kitty Hawk
- 4)́ Bogue Banks = Atlantic Beach, Emerald Isle, Pine Knoll Shores, and Salter Path
- 5) Burgaw = Burgaw, Atkinson, Currie, Rocky Point, and Willard
- Calabash = Longwood, Ocean Isle, Stantonburg, Sunset, Ash, Sunset Beach, and Calabash 6)
- Central Currituck = Coinjock, Aydlett, Poplar Branch, and Grandy 7)
- Downeast Communities = Harkers Island, Gloucester, Marshallberg, Atlantic, Sea Level, 8) Davis, Cedar Island, Smyrna, Stacy, and Williston Hampstead = Hampstead, Surf City, Topsail, and Hampton Hatteras Island = Rodanthe, Waves, Salvo, Avon, Buxton, Frisco, and Hatteras
- 9)
- 10)
- 11) Mainland Dare = Manns Harbor, Stumpy Point, and East Lake
- Moyock/Barco = Moyock, Shawboro, Currituck, Maple, and Barco 12)
- 13) Shallotte = Bolivia, Holden Beach, Varnamtown, Winnabow, Leland, Supply, and Shallotte
- Southern Currituck = Jarvisburg, Powells Point, Harbinger, and Point Harbor 14)
- 15[́]) Southport = Boiling Spring Lakes, Long Beach, Oak Island, Yaupon Beach, and Southport
- Washington = Washington and Chocowinity 16)
- 17) Western Carteret = Newport, Cape Carteret, and Cedar Point
- Wilmington Area = Wilmington, Carolina Beach, Castle Hayne, Kure Beach, and Wrightsville Beach 18)

		20	18	20	17
County	Dealer City ¹	Pounds	Value	Pounds	Value
Beaufort	Aurora/Blounts Creek	623,497	\$742,857	765,588	\$842,513
	Bath	638,075	\$640,088	611,254	\$577,587
	Beaufort Other	0	\$0	0	\$0
	Belhaven	407,749	\$436,198	646,079	\$642,637
	Washington	427,618	\$488,578	466,810	\$573,294
Bertie	Bertie Other	***	***	***	***
Brunswick	Brunswick Other	463	\$625	80	\$89
	Calabash	95,868	\$212,719	162,099	\$367,406
	Shallotte	752,042	\$2,287,429	1,119,436	\$3,174,034
	Southport	265,542	\$777,847	367,003	\$1,017,175
Camden	Camden Other	10,117	\$13,388	800	\$7,000
	Shiloh	2,352,998	\$2,722,907	2,915,990	\$3,877,037
Carteret	Bogue Banks	104,689	\$244,599	92,193	\$200,951
	Carteret Other	440,986	\$812,647	400,771	\$843,061
	Downeast Communities	1,094,028	\$2,094,398	1,505,449	\$3,263,126
	Morehead City/Beaufort		\$13,043,235		\$15,951,459
	Western Carteret	160,036	\$402,984	139,953	\$410,955
Chowan	Chowan Other	792,796	\$299,936	735,952	\$304,320
onowan	Edenton	***	φ200,000 ***	***	***
Craven	Craven Other	24,622	\$110,734	3,418	\$5,271
oluvoli	Havelock	2,112	\$2,928	***	ψ0,211 ***
	New Bern/Bridgeton	363,179	\$515,714	321,526	\$437,144
Currituck	Central Currituck	91,020	\$101,939	115,136	\$125,775
Cumuck	Currituck Other	1,680	\$1,984	2,773	\$3,128
	Knotts Island/Corolla	215,116	\$254,406	36,896	\$42,539
	Moyock/Barco	665,111	\$826,557	817,240	\$1,021,496
	Southern Currituck	371,124	\$386,458	444,006	\$507,031
Dara	Bodie Island	102,953	\$192,317	105,344	\$304,118
Dare	Dare Other	1,028,250	\$1,952,554	1,060,454	\$2,238,164
	Hatteras Island	3,536,748	\$3,329,799	2,868,394	\$3,679,550
	Mainland Dare	960,480	\$1,357,753	436,654	\$880,959
	Manteo	144,590	\$353,818	149,074	\$326,831
	Wanchese			9,518,827	
Hertford	Hertford Other	6,846,201 ***	\$12,096,136	9,010,027	\$16,254,127
		2,996,790	\$5,823,851	3,870,246	\$7,611,885
Hyde	Engelhard	2,990,790	\$5,825,851 \$8,741	3,870,240	
	Hyde Other				\$1,538
	Ocracoke Swan Quarter	457,548	\$969,118	428,265	\$855,378
New Hanover		2,929,364 202	\$4,016,256	3,017,230	\$4,349,511
	New Hanover Other		\$1,296	4,689	\$14,430
Onalaw	Wilmington Area	1,035,598	\$2,222,420	1,254,652	\$2,684,946
Onslow	Hubert	12,147	\$22,667	19,235	\$36,155
	Jacksonville	71,729	\$107,634	64,737	\$98,636
	Onslow Other	39,396	\$78,917	50,624	\$105,682
	Sneads Ferry	1,174,263	\$2,789,609	1,962,805	\$4,798,496
	Swansboro	162,502	\$583,223	219,160	\$755,757
Pamlico	Arapahoe	50,166	\$91,024	61,567	\$80,419
	Bayboro/Alliance/Grantsboro/Stonewall	51,783	\$155,485	194,100	\$1,045,173
	Hobucken/Lowland	857,346	\$2,366,302	1,274,882	\$3,079,801
	Merritt	395,171	\$358,303	315,826	\$374,338
	Oriental	2,152,888	\$4,676,438	2,123,299	\$4,686,105
		· · · · · · ·			00001 110
	Pamlico Other	219,552	\$404,277	312,076	
_	Pamlico Other Vandemere	***	***	***	***
Pasquotank	Pamlico Other Vandemere Elizabeth City	*** 671,147	*** \$794,667	*** 892,232	*** \$1,154,145
	Pamlico Other Vandemere Elizabeth City Pasquotank Other	*** 671,147 1,334	*** \$794,667 \$2,168	*** 892,232 0	\$0
Pasquotank Pender	Pamlico Other Vandemere Elizabeth City Pasquotank Other Burgaw	*** 671,147 1,334 46,052	*** \$794,667 \$2,168 \$117,050	*** 892,232 0 70,921	*** \$1,154,145 \$0 \$163,874
	Pamlico Other Vandemere Elizabeth City Pasquotank Other	*** 671,147 1,334	*** \$794,667 \$2,168	*** 892,232 0	*** \$1,154,145 \$0

		20	2018		7
County	Dealer City ¹	Pounds	Value	Pounds	Value
Perquimans	Hertford	1,343,483	\$1,656,269	1,368,750	\$1,573,709
	Perquimans Other	268,564	\$266,516	201,473	\$196,400
Tyrrell	Columbia	2,684,793	\$2,149,152	3,430,334	\$2,397,800
	Tyrrell Other	0	\$0	0	\$0
Washington	Plymouth	0	\$0	0	\$0
	Roper	0	\$0	0	\$0
	Washington Other	0	\$0	0	\$0

*** Indicates confidential data

- Bath = Bath and Pinetown 1)
- Belhaven = Belhaven and Pantego 2)
- 3) Bodie Island = Kill Devil Hills, Nags Head, and Kitty Hawk
- 4)́ Bogue Banks = Atlantic Beach, Emerald Isle, Pine Knoll Shores, and Salter Path
- 5) Burgaw = Burgaw, Atkinson, Currie, Rocky Point, and Willard
- Calabash = Longwood, Ocean Isle, Stantonburg, Sunset, Ash, Sunset Beach, and Calabash 6)
- Central Currituck = Coinjock, Aydlett, Poplar Branch, and Grandy 7)
- Downeast Communities = Harkers Island, Gloucester, Marshallberg, Atlantic, Sea Level, 8) Davis, Cedar Island, Smyrna, Stacy, and Williston Hampstead = Hampstead, Surf City, Topsail, and Hampton Hatteras Island = Rodanthe, Waves, Salvo, Avon, Buxton, Frisco, and Hatteras
- 9)
- 10)
- 11) Mainland Dare = Manns Harbor, Stumpy Point, and East Lake
- Moyock/Barco = Moyock, Shawboro, Currituck, Maple, and Barco 12)
- 13) Shallotte = Bolivia, Holden Beach, Varnamtown, Winnabow, Leland, Supply, and Shallotte
- Southern Currituck = Jarvisburg, Powells Point, Harbinger, and Point Harbor 14)
- 15[́]) Southport = Boiling Spring Lakes, Long Beach, Oak Island, Yaupon Beach, and Southport
- Washington = Washington and Chocowinity 16)
- 17) Western Carteret = Newport, Cape Carteret, and Cedar Point
- Wilmington Area = Wilmington, Carolina Beach, Castle Hayne, Kure Beach, and Wrightsville Beach 18)

		20	016	20	15
County	Dealer City ¹	Pounds	Value	Pounds	Value
Beaufort	Aurora/Blounts Creek	956,028	\$843,830	1,070,627	\$1,144,333
	Bath	1,021,248	\$856,214	1,425,673	\$1,492,307
	Beaufort Other	1,087	\$2,593	0	\$0
	Belhaven	866,889	\$887,813	1,499,958	\$1,560,594
	Washington	558,852	\$634,030	499,105	\$735,195
Bertie	Bertie Other	***	***	***	***
Brunswick	Brunswick Other	142	\$519	4,205	\$13,053
Brunswick	Calabash	182,033	\$364,627	160,246	\$291,177
	Shallotte	1,135,391	\$3,183,367	772,879	\$2,018,554
	Southport	351,771	\$970,839	340,912	\$882,198
Camden	Camden Other	0	\$0	0,012	\$002,190
Cantuen	Shiloh	3,371,202	\$3,696,546	5,446,271	\$5,343,108
Carteret	Bogue Banks	98,219	\$178,756	127,035	\$260,413
Carteret	Carteret Other	304,769	\$678,463	402,667	
	Downeast Communities	1,283,739		1,768,386	\$475,660 \$2,947,045
			\$2,447,181		
	Morehead City/Beaufort		\$14,486,751		\$14,187,831
Oharman	Western Carteret	226,939	\$428,433	203,797	\$436,612
Chowan	Chowan Other	164,413	\$56,092	126,446	\$39,648
•	Edenton	520,697	\$181,621	465,138	\$180,315
Craven	Craven Other	2,849	\$4,939	84	\$99
	Havelock	4,607	\$7,519	5,896	\$11,561
	New Bern/Bridgeton	383,683	\$505,559	492,130	\$698,791
Currituck	Central Currituck	149,431	\$182,105	118,586	\$187,910
	Currituck Other	12,337	\$12,399	100	\$55
	Knotts Island/Corolla	136,986	\$160,378	233,071	\$289,739
	Moyock/Barco	912,573	\$973,639	1,073,821	\$1,206,920
	Southern Currituck	331,071	\$348,845	489,323	\$511,932
Dare	Bodie Island	89,847	\$228,875	126,462	\$223,935
	Dare Other	1,439,196	\$2,159,504	1,896,979	\$2,977,912
	Hatteras Island	3,763,312	\$3,283,973	5,247,274	\$3,302,192
	Mainland Dare	190,758	\$413,829	389,129	\$747,078
	Manteo	220,171	\$468,030	232,792	\$399,552
	Wanchese	10,397,049	\$14,724,895	10,292,127	\$13,325,296
Hertford	Hertford Other	***	***	15,305	\$7,175
Hyde	Engelhard	4,127,395	\$7,507,651	3,850,122	\$6,711,463
,	Hyde Other	1,178	\$3,159	2,641	\$1,840
	Ocracoke	436,738	\$748,385	413,994	\$678,910
	Swan Quarter	3,295,534	\$4,605,136	2,487,038	\$3,589,468
New Hanover	New Hanover Other	136	\$521	382	\$907
	Wilmington Area	1,254,453	\$2,411,036	1,071,530	\$2,093,643
Onslow	Hubert	22,541	\$21,877	24,519	\$39,876
0113101	Jacksonville	115,211	\$167,838	140,080	\$198,115
	Onslow Other	59,740	\$133,616	46,116	\$146,003
	Sneads Ferry	2,087,397	\$5,259,819	1,321,488	\$3,994,295
	Swansboro				\$1,656,505
Domline		283,660	\$991,357	289,955	
Pamlico	Arapahoe	62,203	\$101,772	145,861	\$217,539
	Bayboro/Alliance/Grantsboro/Stonewall	353,988	\$687,134	253,267	\$414,656
	Hobucken/Lowland	1,566,816	\$4,691,929	1,306,851	\$3,584,563
	Merritt	386,148	\$425,353	493,403	\$587,868
	Oriental	2,040,637	\$4,664,431	1,821,393	\$3,624,454
	Pamlico Other	6,198	\$21,905	33,491	\$74,659
	Vandemere	***	***	***	***
Pasquotank	Elizabeth City	1,552,129	\$1,631,780	1,923,425	\$2,028,290
	Pasquotank Other	0	\$0	0	\$0
Pender	Burgaw	74,130	\$146,146	58,756	\$112,690
	Hampstead	762,039	\$1,540,385	714,423	\$1,429,563
	Pender Other	55,978	\$122,199	118,624	\$181,952
*** Indicates confid	dential data				

		2016		201	5
County	Dealer City ¹	Pounds	Value	Pounds	Value
Perquimans	Hertford	1,299,983	\$1,551,068	1,679,556	\$2,163,946
	Perquimans Other	88,534	\$81,711	58,666	\$62,709
Tyrrell	Columbia	4,714,422	\$2,928,358	6,427,149	\$4,922,453
	Tyrrell Other	0	\$0	0	\$0
Washington	Plymouth	***	***	0	\$0
	Roper	0	\$0	0	\$0
	Washington Other	17	\$49	0	\$0

*** Indicates confidential data

- Bath = Bath and Pinetown 1)
- Belhaven = Belhaven and Pantego 2)
- 3) Bodie Island = Kill Devil Hills, Nags Head, and Kitty Hawk
- Bogue Banks = Atlantic Beach, Emerald Isle, Pine Knoll Shores, and Salter Path 4)
- 5) Burgaw = Burgaw, Atkinson, Currie, Rocky Point, and Willard
- 6) Calabash = Longwood, Ocean Isle, Stantonburg, Sunset, Ash, Sunset Beach, and Calabash
- Central Currituck = Coinjock, Aydlett, Poplar Branch, and Grandy 7)
- Downeast Communities = Harkers Island, Gloucester, Marshallberg, Atlantic, Sea Level, 8)
- 9)
- Davis, Cedar Island, Smyrna, Stacy, and Williston Hampstead = Hampstead, Surf City, Topsail, and Hampton Hatteras Island = Rodanthe, Waves, Salvo, Avon, Buxton, Frisco, and Hatteras 10)
- Mainland Dare = Manns Harbor, Stumpy Point, and East Lake 11)
- Moyock/Barco = Moyock, Shawboro, Currituck, Maple, and Barco 12)
- Shallotte = Bolivia, Holden Beach, Varnamtown, Winnabow, Leland, Supply, and Shallotte 13)
- Southern Currituck = Jarvisburg, Powells Point, Harbinger, and Point Harbor 14)
- Southport = Boiling Spring Lakes, Long Beach, Oak Island, Yaupon Beach, and Southport 15)
- 16) Washington = Washington and Chocowinity
- Western Carteret = Newport, Cape Carteret, and Cedar Point 17)
- Wilmington Area = Wilmington, Carolina Beach, Castle Hayne, Kure Beach, and Wrightsville Beach 18)

		20)14	20	13
County	Dealer City ¹	Pounds	Value	Pounds	Value
Beaufort	Aurora/Blounts Creek	585,264	\$821,104	324,646	\$530,084
	Bath	1,132,495	\$1,337,931	548,580	\$805,535
	Beaufort Other	3,109	\$2,747	94	\$245
	Belhaven	958,599	\$1,268,245	787,338	\$1,148,472
	Washington	569,974	\$973,694	498,906	\$752,963
Bertie	Bertie Other	***	***	***	***
Brunswick	Brunswick Other	2,306	\$7,140	2,934	\$7,792
Dranomon	Calabash	143,834	\$306,075	140,305	\$238,713
	Shallotte	651,077	\$1,829,814	814,466	\$2,238,373
	Southport	315,450	\$766,322	287,488	\$752,924
Camden	Camden Other	5,332	\$12,073	32	\$249
Canada	Shiloh	4,624,908	\$6,079,732	4,096,032	\$5,870,240
Carteret	Bogue Banks	103,390	\$246,073	111,169	\$247,557
Carteret	Carteret Other	431,756	\$548,828	255,080	\$409,239
	Downeast Communities	1,657,193	\$2,669,937	2,196,024	\$3,168,281
	Morehead City/Beaufort		\$10,721,496	3,618,585	\$7,397,030
	Western Carteret		\$397,109		
Chausan		160,100		201,979	\$442,228
Chowan	Chowan Other	446,182	\$199,679 ***	546,029	\$287,406
2	Edenton				
Craven	Craven Other	932	\$1,778	1,806	\$1,961
	Havelock	4,500	\$6,036	5,196	\$8,003
	New Bern/Bridgeton	383,582	\$600,441	436,791	\$598,459
Currituck	Central Currituck	39,805	\$66,183	***	***
	Currituck Other	1,340	\$1,904	11,114	\$23,396
	Knotts Island/Corolla	385,629	\$586,057	258,755	\$374,721
	Moyock/Barco	1,133,146	\$1,598,166	985,110	\$1,490,116
	Southern Currituck	519,521	\$692,487	310,398	\$412,334
Dare	Bodie Island	151,552	\$242,009	317,774	\$403,565
	Dare Other	1,952,381	\$3,415,819	1,683,216	\$2,890,735
	Hatteras Island	6,958,851	\$4,173,650	4,359,748	\$3,305,273
	Mainland Dare	1,074,634	\$1,752,110	898,472	\$1,321,993
	Manteo	***	***	***	***
	Wanchese	12,115,114	\$17,012,857	8,841,784	\$13,391,895
Hertford	Hertford Other	***	***	***	***
Hyde	Engelhard	3,304,118	\$6,750,471	2,448,951	\$4,500,433
	Hyde Other	1,049	\$519	4,253	\$3,330
	Ocracoke	412,956	\$726,255	415,293	\$683,567
	Swan Quarter	1,521,465	\$2,875,635	1,276,044	\$2,188,897
New Hanover	New Hanover Other	991	\$3,943	391	\$1,751
	Wilmington Area	1,251,371	\$2,382,127	1,197,401	\$2,346,931
Onslow	Hubert	26,979	\$31,311	41,693	\$67,628
	Jacksonville	132,625	\$198,517	83,825	\$128,030
	Onslow Other	61,063	\$164,986	52,653	\$103,397
	Sneads Ferry	1,198,642	\$2,924,209	1,252,105	\$2,993,766
	Swansboro	287,106	\$1,320,390	347,458	\$1,353,223
Pamlico					
Pamilco	Arapahoe	74,163	\$116,931	197,670	\$277,792
	Bayboro/Alliance/Grantsboro/Stonewall	15,860	\$33,965	16,941	\$37,558
	Hobucken/Lowland	1,095,939	\$2,881,051	744,852	\$1,937,021
	Merritt	259,646	\$356,083	158,930	\$278,303
	Oriental	1,035,592	\$2,986,431	737,187	\$1,945,962
	Pamlico Other	32,419	\$91,494	6,048	\$20,533
	Vandemere	***	***	***	***
Pasquotank	Elizabeth City	1,989,500	\$2,660,992	1,716,958	\$2,637,912
	Pasquotank Other	0	\$0	0	\$0
Pender	Burgaw	43,958	\$101,207	54,198	\$117,254
	Hampstead	697,856	\$1,390,648	720,686	\$1,372,333
	Pender Other	88,344	\$119,946	73,394	\$102,793
*** Indicates confid	dential data				

		2014		2013	
County	Dealer City ¹	Pounds	Value	Pounds	Value
Perquimans	Hertford	1,630,684	\$2,467,245	1,511,790	\$2,442,287
	Perquimans Other	62,329	\$93,478	75,042	\$116,370
Tyrrell	Columbia	5,072,978	\$4,727,104	4,397,899	\$4,724,874
	Tyrrell Other	0	\$0	0	\$0
Washington	Plymouth	0	\$0	0	\$0
	Roper	0	\$0	***	***
	Washington Other	0	\$0	521	\$1,325

*** Indicates confidential data

- Bath = Bath and Pinetown 1)
- Belhaven = Belhaven and Pantego 2)
- 3) Bodie Island = Kill Devil Hills, Nags Head, and Kitty Hawk
- Bogue Banks = Atlantic Beach, Emerald Isle, Pine Knoll Shores, and Salter Path 4)
- 5) Burgaw = Burgaw, Atkinson, Currie, Rocky Point, and Willard
- Calabash = Longwood, Ocean Isle, Stantonburg, Sunset, Ash, Sunset Beach, and Calabash 6)
- Central Currituck = Coinjock, Aydlett, Poplar Branch, and Grandy 7)
- Downeast Communities = Harkers Island, Gloucester, Marshallberg, Atlantic, Sea Level, 8)
- 9)
- Davis, Cedar Island, Smyrna, Stacy, and Williston Hampstead = Hampstead, Surf City, Topsail, and Hampton Hatteras Island = Rodanthe, Waves, Salvo, Avon, Buxton, Frisco, and Hatteras 10)
- Mainland Dare = Manns Harbor, Stumpy Point, and East Lake 11)
- Moyock/Barco = Moyock, Shawboro, Currituck, Maple, and Barco 12)
- Shallotte = Bolivia, Holden Beach, Varnamtown, Winnabow, Leland, Supply, and Shallotte 13)
- 14) Southern Currituck = Jarvisburg, Powells Point, Harbinger, and Point Harbor
- Southport = Boiling Spring Lakes, Long Beach, Oak Island, Yaupon Beach, and Southport 15)
- 16) Washington = Washington and Chocowinity
- Western Carteret = Newport, Cape Carteret, and Cedar Point 17)
- Wilmington Area = Wilmington, Carolina Beach, Castle Hayne, Kure Beach, and Wrightsville Beach 18)

		20	12	20	11
County	Dealer City ¹	Pounds	Value	Pounds	Value
Beaufort	Aurora/Blounts Creek	689,029	\$573,580	771,484	\$563,476
	Bath	826,649	\$779,859	1,589,529	\$1,143,281
	Beaufort Other	14	\$32	0	\$0
	Belhaven	1,272,695	\$1,252,065	1,924,205	\$1,754,857
	Washington	542,270	\$473,831	738,262	\$690,858
Bertie	Bertie Other	***	***	38,388	\$10,280
Brunswick	Brunswick Other	316	\$804	5,059	\$11,927
	Calabash	209,507	\$280,435	230,772	\$268,726
	Shallotte	606,319	\$1,450,940	677,731	\$1,517,097
	Southport	421,600	\$1,020,352	412,853	\$971,169
Camden	Camden Other	0	\$0	0	\$0
	Shiloh	4,322,362	\$4,330,807	4,150,476	\$3,131,750
Carteret	Bogue Banks	147,680	\$297,365	132,752	\$285,396
	Carteret Other	221,449	\$431,881	295,004	\$474,882
	Downeast Communities	2,438,796	\$2,740,368	2,653,911	\$2,389,756
Chowan Craven Currituck	Morehead City/Beaufort	3,408,274	\$7,342,879	2,057,254	\$4,661,920
	Western Carteret	287,651	\$416,223	212,253	\$466,297
Chowan	Chowan Other	574,843	\$335,009	92,770	\$37,019
Onowan	Edenton	***	φ000,000 ***	320,315	\$202,745
Craven	Craven Other	372	\$467	2,022	\$1,622
olaven	Havelock	10,670	\$12,012	25,173	\$27,093
	New Bern/Bridgeton	582,365	\$596,195	690,299	\$779,217
Currituck	Central Currituck	***	ψ000,100 ***	49,018	\$87,694
Cumuck	Currituck Other	9,067	\$10,711	3,128	\$1,553
	Knotts Island/Corolla	543,732	\$601,664	407,554	\$322,883
	Moyock/Barco	962,149	\$985,413	804,995	\$675,089
	Southern Currituck	430,371	\$367,411	338,657	\$292,790
Dara	Bodie Island	347,445	\$328,806	678,465	
Dare	Dare Other	1,622,344	\$328,800		\$474,756
				1,921,033	\$2,114,166
	Hatteras Island	4,092,334	\$3,475,569	6,473,758	\$4,494,679
	Mainland Dare	344,568	\$341,565 \$340,578	190,239	\$218,334
	Manteo	105,586	\$310,578	77,812	\$216,632
Hertford	Wanchese	10,230,012	\$14,869,154 ***	15,257,987	\$14,948,942
	Hertford Other				
Hyde	Engelhard	3,774,978	\$4,742,988 \$78,005	5,637,720	\$5,867,636
	Hyde Other	28,142	\$78,005	7,229	\$16,321
	Ocracoke	587,174	\$641,835	680,946	\$534,759
New Henever	Swan Quarter	2,528,084	\$2,514,672	2,705,870	\$3,005,071
New Hanover	New Hanover Other	172	\$649	2,007	\$4,990
A 1	Wilmington Area	1,441,481	\$2,388,532	1,458,416	\$2,366,099
Onslow	Hubert	34,055	\$49,711	30,521	\$28,685
	Jacksonville	115,202	\$147,586	120,582	\$142,522
	Onslow Other	53,297	\$102,574	105,218	\$189,516
	Sneads Ferry	1,426,683	\$2,953,774	1,254,961	\$2,415,982
	Swansboro	388,379	\$1,329,810	308,989	\$1,119,113
Pamlico	Arapahoe	320,616	\$289,059	240,241	\$228,456
	Bayboro/Alliance/Grantsboro/Stonewall	41,012	\$47,431	407,334	\$393,833
	Hobucken/Lowland	803,016	\$1,469,109	967,804	\$2,260,696
	Merritt	422,977	\$404,632	363,437	\$347,387
	Oriental	1,047,626	\$2,298,058	1,401,677	\$3,062,793
	Pamlico Other	16,520	\$8,817	41	\$76
	Vandamara	113,624	\$103,759	159,311	\$184,744
	Vandemere				
Pasquotank	Elizabeth City	1,423,397	\$1,603,366	1,652,881	\$1,206,310
Pasquotank		0	\$0	1,652,881 0	\$0
Pasquotank Pender	Elizabeth City				
	Elizabeth City Pasquotank Other	0	\$0	0	\$0

		20	12	2011	
County	Dealer City ¹	Pounds	Value	Pounds	Value
Perquimans	Hertford	1,352,055	\$1,584,874	1,178,299	\$899,648
	Perquimans Other	81,586	\$101,131	64,662	\$65,170
Tyrrell	Columbia	4,452,126	\$2,649,012	4,536,197	\$1,943,304
	Tyrrell Other	1,898	\$1,887	0	\$0
Washington	Plymouth	0	\$0	0	\$0
	Roper	***	***	0	\$0
	Washington Other	1,311	\$3,137	0	\$0

*** Indicates confidential data

- Bath = Bath and Pinetown 1)
- Belhaven = Belhaven and Pantego 2)
- 3) Bodie Island = Kill Devil Hills, Nags Head, and Kitty Hawk
- Bogue Banks = Atlantic Beach, Emerald Isle, Pine Knoll Shores, and Salter Path 4)
- 5) Burgaw = Burgaw, Atkinson, Currie, Rocky Point, and Willard
- Calabash = Longwood, Ocean Isle, Stantonburg, Sunset, Ash, Sunset Beach, and Calabash 6)
- Central Currituck = Coinjock, Aydlett, Poplar Branch, and Grandy 7)
- Downeast Communities = Harkers Island, Gloucester, Marshallberg, Atlantic, Sea Level, 8)
- 9)
- Davis, Cedar Island, Smyrna, Stacy, and Williston Hampstead = Hampstead, Surf City, Topsail, and Hampton Hatteras Island = Rodanthe, Waves, Salvo, Avon, Buxton, Frisco, and Hatteras 10)
- Mainland Dare = Manns Harbor, Stumpy Point, and East Lake 11)
- Moyock/Barco = Moyock, Shawboro, Currituck, Maple, and Barco 12)
- Shallotte = Bolivia, Holden Beach, Varnamtown, Winnabow, Leland, Supply, and Shallotte 13)
- Southern Currituck = Jarvisburg, Powells Point, Harbinger, and Point Harbor 14)
- Southport = Boiling Spring Lakes, Long Beach, Oak Island, Yaupon Beach, and Southport 15)
- 16) Washington = Washington and Chocowinity
- Western Carteret = Newport, Cape Carteret, and Cedar Point 17)
- Wilmington Area = Wilmington, Carolina Beach, Castle Hayne, Kure Beach, and Wrightsville Beach 18)

		20	10	20	09
County	Dealer City ¹	Pounds	Value	Pounds	Value
Beaufort	Aurora/Blounts Creek	831,971	\$692,692	466,580	\$432,226
	Bath	1,798,599	\$1,519,560	1,177,057	\$1,085,403
	Beaufort Other	10,000	\$938	5,905	\$7,399
	Belhaven	1,279,438	\$1,523,310	1,640,882	\$1,316,621
	Washington	903,049	\$908,190	547,077	\$632,818
Bertie	Bertie Other	***	***	***	***
Brunswick	Brunswick Other	8,182	\$13,979	5,117	\$6,601
	Calabash	206,612	\$261,293	223,004	\$198,603
	Shallotte	886,019	\$1,909,829	949,550	\$1,825,731
	Southport	489,152	\$986,666	710,840	\$1,507,004
Camden	Camden Other	0	\$0	0	\$0
-	Shiloh	3,645,964	\$3,189,118	3,832,549	\$4,104,569
Carteret	Bogue Banks	139,636	\$266,629	187,799	\$382,985
	Carteret Other	971,830	\$743,847	391,447	\$614,677
Beaufort Bertie Brunswick Camden Carteret Chowan Craven Currituck Dare Hertford Hyde New Hanover Dnslow	Downeast Communities	2,127,918	\$2,373,082	2,055,484	\$2,104,512
	Morehead City/Beaufort	2,528,722	\$5,365,854	2,559,232	\$5,803,959
	Western Carteret	297,164	\$503,765	383,395	\$647,084
Chowan	Chowan Other	66,302	\$41,021	80,655	\$43,952
Onowan	Edenton	385,342	\$348,679	684,909	\$613,469
Craven	Craven Other	1,072	\$1,070	414	\$227
Olaven	Havelock	20,408	\$23,776	43,562	\$37,806
	New Bern/Bridgeton	592,574	\$705,023	471,923	\$484,991
Currituck	Central Currituck	51,940	\$54,581	60,647	\$79,937
Cumuck	Currituck Other	820	\$1,178		\$79,937 \$8,714
	Knotts Island/Corolla	482,201		7,861	
	Moyock/Barco	924,467	\$497,288 \$898,952	903,568 1,392,831	\$1,058,680 \$1,507,353
	Southern Currituck	355,094	\$351,842	373,213	\$431,133
Dara	Bodie Island				
Dare	Dare Other	856,963	\$649,946 \$2,214,625	751,999	\$586,111
		2,178,043	\$2,314,635	2,463,983	\$2,544,672
	Hatteras Island	4,516,479	\$3,188,951	3,569,303	\$3,221,859
	Mainland Dare	130,190	\$182,904	303,107	\$353,012
	Manteo	31,190	\$60,167	142,673	\$259,407
	Wanchese	17,900,729	\$15,620,168	18,216,433	\$14,966,961
	Hertford Other	13,462	\$8,808		
нуае	Engelhard	6,031,901	\$6,744,244	4,866,454	\$5,357,674
	Hyde Other	7,853	\$6,756	99	\$142
	Ocracoke	711,292	\$745,673	376,800	\$456,907
	Swan Quarter	2,479,224	\$3,085,712	1,764,147	\$2,293,946
New Hanover	New Hanover Other	1,223	\$2,731	585	\$2,233
- .	Wilmington Area	1,474,338	\$2,270,047	1,463,183	\$2,125,434
Onslow	Hubert	31,039	\$45,803	48,668	\$67,350
	Jacksonville	153,703	\$184,731	174,286	\$179,270
	Onslow Other	87,821	\$147,055	75,453	\$115,421
	Sneads Ferry	1,384,192	\$2,822,119	1,404,270	\$2,512,597
	Swansboro	359,009	\$1,248,161	325,911	\$1,077,717
Pamlico	Arapahoe	272,221	\$484,419	173,577	\$268,283
	Bayboro/Alliance/Grantsboro/Stonewall	411,908	\$383,187	399,645	\$291,425
	Hobucken/Lowland	1,338,413	\$3,056,372	1,133,419	\$2,638,413
	Merritt	252,782	\$358,858	255,182	\$339,647
	Oriental	1,862,708	\$3,668,151	1,407,480	\$2,418,451
	Pamlico Other	9,807	\$10,419	1,117	\$1,029
	Vandemere	262,199	\$463,920	189,283	\$283,357
Pasquotank	Elizabeth City	1,829,314	\$1,696,429	1,781,182	\$1,807,858
	Pasquotank Other	0	\$0	118	\$171
Pender	Burgaw	85,484	\$118,562	35,169	\$52,206
	Hampstead	712,375	\$1,188,064	752,675	\$978,441
	Pender Other	42,328	\$48,081	37,740	\$39,372
*** Indicates confid		,=_0	+ .0,001	5.,. 10	+ 00,0. L

		20	10	2009		
County	Dealer City ¹	Pounds	Value	Pounds	Value	
Perquimans	Hertford	2,150,087	\$1,985,237	2,160,342	\$2,403,969	
	Perquimans Other	27,869	\$32,552	1,260	\$1,490	
Tyrrell	Columbia	4,723,038	\$3,317,681	4,526,443	\$3,709,536	
	Tyrrell Other	3,740	\$2,777	0	\$0	
Washington	Plymouth	0	\$0	0	\$0	
g	Roper	***	***	***	***	
	Washington Other	563,891	\$343,029	874,490	\$720,229	

*** Indicates confidential data

- Bath = Bath and Pinetown 1)
- Belhaven = Belhaven and Pantego 2)
- Bodie Island = Kill Devil Hills, Nags Head, and Kitty Hawk 3)
- 4) Bogue Banks = Atlantic Beach, Emerald Isle, Pine Knoll Shores, and Salter Path
- Burgaw = Burgaw, Atkinson, Currie, Rocky Point, and Willard 5)
- 6) Calabash = Longwood, Ocean Isle, Stantonburg, Sunset, Ash, Sunset Beach, and Calabash
- Central Currituck = Coinjock, Aydlett, Poplar Branch, and Grandy 7)
- 8) Downeast Communities = Harkers Island, Gloucester, Marshallberg, Atlantic, Sea Level,
- Davis, Cedar Island, Smyrna, Stacy, and Williston
- 9)
- Hampstead = Hampstead, Surf City, Topsail, and Hampton Hatteras Island = Rodanthe, Waves, Salvo, Avon, Buxton, Frisco, and Hatteras Mainland Dare = Manns Harbor, Stumpy Point, and East Lake 10)
- 11)
- 12) Moyock/Barco = Moyock, Shawboro, Currituck, Maple, and Barco
- Shallotte = Bolivia, Holden Beach, Varnamtown, Winnabow, Leland, Supply, and Shallotte 13)
- 14) Southern Currituck = Jarvisburg, Powells Point, Harbinger, and Point Harbor
- Southport = Boiling Spring Lakes, Long Beach, Oak Island, Yaupon Beach, and Southport 15)
- 16) Washington = Washington and Chocowinity
- Western Carteret = Newport, Cape Carteret, and Cedar Point 17)
- Wilmington Area = Wilmington, Carolina Beach, Castle Hayne, Kure Beach, and Wrightsville Beach 18)

		20	08	20	07
County	Dealer City ¹	Pounds	Value	Pounds	Value
Beaufort	Aurora/Blounts Creek	614,689	\$476,072	549,980	\$421,666
	Bath	1,685,422	\$1,391,218	1,572,191	\$1,389,083
	Beaufort Other	0	\$0	0	\$0
	Belhaven	1,823,655	\$1,769,592	1,246,167	\$1,285,645
	Washington	456,587	\$462,520	273,791	\$369,452
Bertie	Bertie Other	***	***	***	***
Brunswick	Brunswick Other	26,663	\$72,659	7,963	\$14,267
	Calabash	125,249	\$124,598	129,994	\$123,094
	Shallotte	1,084,846	\$2,502,059	1,089,867	\$2,193,553
	Southport	688,963	\$1,451,258	726,138	\$1,479,360
Camden	Camden Other	0	\$0	0	\$0
	Shiloh	4,245,487	\$3,647,911	2,973,324	\$3,032,980
Carteret	Bogue Banks	180,975	\$336,644	200,637	\$398,082
	Carteret Other	382,972	\$643,409	248,410	\$427,207
Carteret Chowan Craven Currituck	Downeast Communities	2,123,352	\$2,706,830	2,222,394	\$2,615,394
	Morehead City/Beaufort	2,887,994	\$6,800,896	3,302,220	\$7,411,644
	Western Carteret	451,898	\$745,783	604,031	\$905,782
Chowan	Chowan Other	108,797	\$65,815	73,214	\$40,075
	Edenton	915,251	\$831,003	697,843	\$591,271
Craven	Craven Other	269	\$147	0	\$0
oravon	Havelock	38,293	\$36,490	23,062	\$23,079
	New Bern/Bridgeton	541,289	\$568,240	394,870	\$406,108
Currituck	Central Currituck	45.866	\$57,075	14,553	\$21,924
Currituck	Currituck Other	187	\$334	270	\$343
	Knotts Island/Corolla	765,295	\$797,468	490,360	\$526,201
	Moyock/Barco	1,285,543	\$1,228,539	1,225,628	\$1,431,342
	Southern Currituck	409,227	\$322,087	252,063	\$267,857
Dare	Bodie Island	686,445	\$557,779	476,797	\$475,681
Dare	Dare Other	2,910,259	\$2,600,916	1,707,509	\$2,244,595
	Hatteras Island	2,968,323	\$2,948,394	2,764,186	\$2,811,843
	Mainland Dare	397,097	\$427,883	529,423	\$636,402
	Manteo	54,423	\$105,789	153,107	\$262,170
	Wanchese	15,696,127		16,748,815	
Hertford	Hertford Other	13,030,127	φ10,30 4 ,032 ***	10,740,013	ψ10,70 4 ,003 ***
Hyde	Engelhard	5,804,393	\$7,405,957	4,364,412	\$7,310,949
Tiyue	Hyde Other	0,004,095	\$0 \$0	4,304,412	\$1,975
	Ocracoke	327,628	\$407,646	331,614	\$377,261
	Swan Quarter	2,559,773	\$3,004,128	1,691,321	\$2,270,858
New Hanover	New Hanover Other	2,009,110	\$463	135	\$686
New Hanover	Wilmington Area	1,723,142	\$2,492,242	1,574,889	\$2,660,922
Onslow	Hubert				
Ullsiow	Jacksonville	87,562 131,735	\$124,359	297,041 98,113	\$365,903 \$121,418
			\$139,282 \$146,424		
	Onslow Other	70,052	\$146,424	47,034	\$104,079
	Sneads Ferry	1,939,613	\$4,436,674	1,770,550	\$3,804,266
Develies	Swansboro	394,213	\$1,261,593	336,147	\$1,143,663
Pamlico	Arapahoe	160,421	\$176,066	204,939	\$233,818
	Bayboro/Alliance/Grantsboro/Stonewall	400,754	\$271,736	519,527	\$341,468
	Hobucken/Lowland	1,136,401	\$2,034,924	1,095,568	\$2,473,577
	Merritt	184,921	\$218,361	352,778	\$262,839
	Oriental Demline Other	2,460,156	\$4,768,219	2,401,453	\$4,590,789
	Pamlico Other	1,024	\$3,162	0	\$0
-	Vandemere	223,230	\$207,275	264,273	\$289,378
Pasquotank	Elizabeth City	1,499,484	\$1,452,721	766,193	\$1,053,125
_	Pasquotank Other	0	\$0	0	\$0
Pender	Burgaw	40,634	\$67,923	32,907	\$49,099
	Hampstead	620,455	\$896,396	627,461	\$994,868
	Pender Other	36,394	\$33,200	33,160	\$36,983

		2008		2007		
County	Dealer City ¹	Pounds	Value	Pounds	Value	
Perquimans	Hertford	1,867,726	\$2,026,558	1,147,958	\$1,452,648	
	Perquimans Other	120	\$51	0	\$0	
Tyrrell	Columbia	4,568,627	\$3,762,350	3,059,919	\$2,469,638	
	Tyrrell Other	957	\$814	0	\$0	
Washington	Plymouth	0	\$0	0	\$0	
C	Roper	1,248,633	\$1,256,436	1,025,286	\$1,143,071	
	Washington Other	0	\$0	0	\$0	

*** Indicates confidential data

- Bath = Bath and Pinetown 1)
- Belhaven = Belhaven and Pantego 2)
- 3) Bodie Island = Kill Devil Hills, Nags Head, and Kitty Hawk
- 4)́ Bogue Banks = Atlantic Beach, Emerald Isle, Pine Knoll Shores, and Salter Path
- 5) Burgaw = Burgaw, Atkinson, Currie, Rocky Point, and Willard
- Calabash = Longwood, Ocean Isle, Stantonburg, Sunset, Ash, Sunset Beach, and Calabash Central Currituck = Coinjock, Aydlett, Poplar Branch, and Grandy 6)
- 7)
- Downeast Communities = Harkers Island, Gloucester, Marshallberg, Atlantic, Sea Level, 8) Davis, Cedar Island, Smyrna, Stacy, and Williston Hampstead = Hampstead, Surf City, Topsail, and Hampton Hatteras Island = Rodanthe, Waves, Salvo, Avon, Buxton, Frisco, and Hatteras
- 9)
- 10)
- 11) Mainland Dare = Manns Harbor, Stumpy Point, and East Lake
- Moyock/Barco = Moyock, Shawboro, Currituck, Maple, and Barco 12)
- Shallotte = Bolivia, Holden Beach, Varnamtown, Winnabow, Leland, Supply, and Shallotte Southern Currituck = Jarvisburg, Powells Point, Harbinger, and Point Harbor 13)
- 14)
- 15[́]) Southport = Boiling Spring Lakes, Long Beach, Oak Island, Yaupon Beach, and Southport
- Washington = Washington and Chocowinity 16)
- 17) Western Carteret = Newport, Cape Carteret, and Cedar Point
- Wilmington Area = Wilmington, Carolina Beach, Castle Hayne, Kure Beach, and Wrightsville Beach 18)

		20	06	2005	
County	Dealer City ¹	Pounds	Value	Pounds	Value
Beaufort	Aurora/Blounts Creek	660,740	\$414,883	665,012	\$452,400
	Bath	2,353,903	\$1,416,172	2,427,010	\$1,720,872
	Beaufort Other	0	\$0	1,965	\$2,172
	Belhaven	1,476,495	\$1,050,557	1,375,983	\$1,080,332
	Washington	121,916	\$191,020	263,664	\$243,553
Bertie	Bertie Other	***	***	***	***
	Brunswick Other	25,647	\$41,637	18,805	\$36,216
Branomon	Calabash	176,501	\$171,254	191,997	\$189,889
Camden Carteret Chowan Craven Currituck	Shallotte	1,349,485	\$2,260,214	1,072,502	\$1,901,490
	Southport	723,319	\$1,387,167	726,162	\$1,248,252
Camdon	Camden Other	0	\$0	0	φ1,240,202 \$(
Cantuen	Shiloh	2,054,055	\$1,496,357	2,092,856	\$1,666,401
Contorot					
Carlerel	Bogue Banks	155,822	\$260,927	153,874	\$276,630
	Carteret Other	206,257	\$339,430	208,636	\$316,663
Beaufort Bertie Brunswick Camden Carteret Chowan Craven Currituck Dare Hertford Hertford Hyde	Downeast Communities	2,387,386	\$2,632,677	3,082,988	\$2,790,846
	Morehead City/Beaufort	3,406,904	\$6,466,191	15,223,290	\$7,119,870
.	Western Carteret	534,113	\$843,551	628,931	\$920,670
Chowan	Chowan Other	683,120	\$432,011	110,571	\$55,410
_	Edenton		***	613,778	\$319,334
Craven	Craven Other	0	\$0	9,887	\$10,658
	Havelock	5,841	\$4,632	***	***
	New Bern/Bridgeton	706,850	\$473,297	690,080	\$522,967
Currituck	Central Currituck	11,744	\$11,654	19,108	\$26,810
	Currituck Other	0	\$0	4,050	\$4,705
	Knotts Island/Corolla	311,251	\$233,107	310,731	\$237,863
	Moyock/Barco	1,016,783	\$858,521	809,869	\$827,983
	Southern Currituck	169,000	\$138,406	170,164	\$140,384
Dare	Bodie Island	432,345	\$346,401	370,985	\$376,560
	Dare Other	1,727,630	\$1,805,303	1,785,750	\$2,472,035
	Hatteras Island	2,873,751	\$3,227,794	3,639,961	\$3,405,447
	Mainland Dare	661,704	\$717,341	859,976	\$956,551
	Manteo	195,450	\$343,342	154,334	\$251,196
	Wanchese	20,701,961	\$16,370,236	20,231,148	\$13,409,060
Hertford	Hertford Other	***	***	***	***
	Engelhard	4,374,371	\$5,058,189	5,059,443	\$4,143,852
, ny do	Hyde Other	10,362	\$34,452	10,144	\$25,444
	Ocracoke	285,586	\$402,268	366,915	\$461,044
	Swan Quarter	1,948,373	\$1,911,242	1,928,778	\$1,527,881
New Hanover	New Hanover Other	31,865	\$72,055	87,042	\$151,450
	Wilmington Area	1,677,431	\$2,253,785	1,294,324	\$1,833,206
Onalour	•			190,049	
Unsiow	Hubert	233,561	\$331,897	•	\$266,142
Dare Hertford Hyde New Hanover Onslow	Jacksonville	119,081	\$131,097	120,031	\$129,562
	Onslow Other	52,499	\$104,898	60,731	\$120,651
	Sneads Ferry	1,821,326	\$3,431,046	914,981	\$2,202,727
	Swansboro	322,755	\$1,061,944	232,156	\$962,502
Pamlico	Arapahoe	523,162	\$352,502	637,851	\$484,909
	Bayboro/Alliance/Grantsboro/Stonewall	661,752	\$480,521	917,700	\$747,931
	Hobucken/Lowland	622,612	\$718,566	869,756	\$1,008,165
	Merritt	318,539	\$246,064	388,165	\$308,549
	Oriental	1,500,329	\$2,827,984	1,255,836	\$1,910,651
	Pamlico Other	754	\$335	261	\$653
	Vandemere	522,168	\$372,106	979,097	\$860,760
Pasquotank	Elizabeth City	782,475	\$843,482	1,057,464	\$954,930
-	Pasquotank Other	0	\$0	0	\$0
Craven Currituck Dare Hertford Hyde New Hanover Dnslow Pamlico	Burgaw	22,116	\$25,970	8,850	\$9,147
-	Hampstead	533,882	\$670,361	460,746	\$469,323
	Pender Other	76,106	\$54,895	154,470	\$86,983
	lential data		÷ • .,000	,	

		2006		2005	
County	Dealer City ¹	Pounds	Value	Pounds	Value
Perquimans	Hertford	1,669,396	\$1,452,089	1,063,408	\$927,389
	Perquimans Other	0	\$0	0	\$0
Tyrrell	Columbia	4,097,877	\$2,190,364	2,923,116	\$1,618,144
	Tyrrell Other	0	\$0	280	\$607
Washington	Plymouth	***	***	***	***
	Roper	***	***	550,858	\$505,672
	Washington Other	1,254,764	\$913,557	12,865	\$16,803

*** Indicates confidential data

- Bath = Bath and Pinetown 1)
- 2) Belhaven = Belhaven and Pantego
- 3) Bodie Island = Kill Devil Hills, Nags Head, and Kitty Hawk
- 4) Bogue Banks = Atlantic Beach, Emerald Isle, Pine Knoll Shores, and Salter Path
- Burgaw = Burgaw, Atkinson, Currie, Rocky Point, and Willard 5)
- Calabash = Longwood, Ocean Isle, Stantonburg, Sunset, Ash, Sunset Beach, and Calabash 6)
- Central Currituck = Coinjock, Aydlett, Poplar Branch, and Grandy 7)
- Downeast Communities = Harkers Island, Gloucester, Marshallberg, Atlantic, Sea Level, 8) Davis, Cedar Island, Smyrna, Stacy, and Williston
- 9)
- Hampstead = Hampstead, Surf City, Topsail, and Hampton Hatteras Island = Rodanthe, Waves, Salvo, Avon, Buxton, Frisco, and Hatteras 10)
- Mainland Dare = Manns Harbor, Stumpy Point, and East Lake 11)
- Moyock/Barco = Moyock, Shawboro, Currituck, Maple, and Barco 12)
- Shallotte = Bolivia, Holden Beach, Varnamtown, Winnabow, Leland, Supply, and Shallotte 13)
- Southern Currituck = Jarvisburg, Powells Point, Harbinger, and Point Harbor 14)́
- 15) Southport = Boiling Spring Lakes, Long Beach, Oak Island, Yaupon Beach, and Southport
- Washington = Washington and Chocowinity 16)
- Western Carteret = Newport, Cape Carteret, and Cedar Point 17)
- Wilmington Area = Wilmington, Carolina Beach, Castle Hayne, Kure Beach, and Wrightsville Beach 18)

		20	04	20	03
County	Dealer City ¹	Pounds	Value	Pounds	Value
Beaufort	Aurora/Blounts Creek	722,137	\$421,678	835,399	\$658,704
	Bath	2,280,855	\$1,476,204	2,792,802	\$2,285,576
	Beaufort Other	1,994	\$1,090	1,385	\$2,143
	Belhaven	1,858,808	\$1,477,160	2,183,126	\$1,998,244
	Washington	354,374	\$295,563	434,500	\$345,929
Bertie	Bertie Other	28,383	\$11,075	21,820	\$11,566
Brunswick	Brunswick Other	52,865	\$59,633	48,838	\$84,451
	Calabash	223,569	\$238,500	224,564	\$256,489
	Shallotte	1,408,585	\$2,261,186	1,248,524	\$1,939,468
	Southport	719,243	\$1,228,844	712,935	\$1,180,350
Camden	Camden Other	0	\$0	0	\$C
••••••	Shiloh	2,072,470	\$1,834,027	3,654,632	\$4,102,430
Carteret	Bogue Banks	252,395	\$434,510	325,236	\$621,569
ounoron	Carteret Other	280,552	\$325,979	277,136	\$371,351
Brunswick Camden Carteret Chowan Craven Currituck Dare	Downeast Communities	4,774,908	\$3,987,409	5,338,584	\$4,923,487
	Morehead City/Beaufort	55,147,986		52,593,647	
	Western Carteret	615,252	\$945,979	626,734	\$1,054,691
Chowon	Chowan Other	142,431	\$54,484	205,632	\$76,002
Chowan	Edenton				
0		466,571	\$246,839	668,447	\$407,470
Craven	Craven Other	23,208	\$20,355 ***	22,021	\$26,118
	Havelock				
o	New Bern/Bridgeton	784,184	\$495,102	941,315	\$725,497
Currituck	Central Currituck	48,092	\$49,501	43,584	\$57,698
	Currituck Other	48,691	\$46,853	137,873	\$99,994
	Knotts Island/Corolla	873,719	\$617,291	618,616	\$666,871
	Moyock/Barco	925,883	\$777,145	1,000,057	\$1,088,966
	Southern Currituck	201,005	\$152,670	214,036	\$237,794
Dare	Bodie Island	348,916	\$316,060	343,011	\$419,575
	Dare Other	1,812,556	\$2,156,675	2,986,954	\$3,096,620
	Hatteras Island	4,432,247	\$3,216,204	3,959,168	\$2,648,422
	Mainland Dare	1,036,188	\$867,013	1,385,481	\$1,154,333
	Manteo	306,822	\$238,914	282,038	\$217,620
	Wanchese	23,249,051	\$13,723,841	23,575,155	\$12,538,971
Hertford	Hertford Other	***	***	***	***
Hyde	Engelhard	5,746,911	\$4,876,165	6,453,753	\$5,400,477
•	Hyde Other	51,997	\$44,109	84,168	\$41,225
eeaufort eertie grunswick camden carteret chowan craven currituck pare lertford lyde lew Hanover onslow pamlico	Ocracoke	493,560	\$432,293	349,356	\$361,961
	Swan Quarter	2,938,200	\$2,523,393	3,689,227	\$3,019,615
New Hanover	New Hanover Other	115,932	\$167,102	68,514	\$97,963
	Wilmington Area	1,609,668	\$2,057,451	1,742,580	\$2,579,752
Onslow	Hubert	265,135	\$471,645	334,021	\$632,058
	Jacksonville	142,121	\$124,638	172,615	\$155,458
	Onslow Other	70,898	\$110,929	100,364	\$135,592
	Sneads Ferry	1,512,468	\$2,886,779	2,017,535	\$3,498,866
	Swansboro	342,594	\$1,015,798	309,257	\$869,599
Domlino		807,851	\$702,728	,	
Familico	Arapahoe			568,552	\$575,955
	Bayboro/Alliance/Grantsboro/Stonewall	1,220,787	\$971,732	1,270,892	\$1,291,504
	Hobucken/Lowland	1,100,463	\$1,014,783	694,371	\$739,553
	Merritt	535,788	\$407,539	345,217	\$337,525
	Oriental	1,989,196	\$2,886,678	1,306,216	\$1,724,743
	Pamlico Other	129,302	\$78,835	360,661	\$253,506
	Vandemere	1,252,461	\$1,156,749	971,527	\$877,749
Pasquotank	Elizabeth City	1,897,746	\$1,541,135	3,239,107	\$3,006,559
	Pasquotank Other	0	\$0	0	\$C
Pender	Burgaw	19,802	\$14,334	14,915	\$12,432
	Hampstead	419,202	\$511,839	442,701	\$562,489
	Pender Other	115,396	\$94,693	153,116	\$156,042

		20	04	2003	
County	Dealer City ¹	Pounds	Value	Pounds	Value
Perquimans	Hertford	1,318,462	\$1,153,182	1,729,504	\$1,498,687
	Perquimans Other	0	\$0	28,814	\$25,837
Tyrrell	Columbia	3,227,387	\$1,814,253	4,134,186	\$3,217,511
	Tyrrell Other	54,860	\$34,344	125,764	\$121,787
Washington	Plymouth	***	***	***	***
-	Roper	1,046,344	\$719,927	***	***
	Washington Other	11,326	\$15,997	781,818	\$622,457

*** Indicates confidential data

¹This table includes dealer cities in coastal counties. For this table some cities were grouped together in the following combination:

- Bath = Bath and Pinetown 1)
- 2) Belhaven = Belhaven and Pantego
- 3) Bodie Island = Kill Devil Hills, Nags Head, and Kitty Hawk
- 4) Bogue Banks = Atlantic Beach, Emerald Isle, Pine Knoll Shores, and Salter Path
- Burgaw = Burgaw, Atkinson, Currie, Rocky Point, and Willard 5)
- Calabash = Longwood, Ocean Isle, Stantonburg, Sunset, Ash, Sunset Beach, and Calabash 6)
- Central Currituck = Coinjock, Aydlett, Poplar Branch, and Grandy 7)
- Downeast Communities = Harkers Island, Gloucester, Marshallberg, Atlantic, Sea Level, 8) Davis, Cedar Island, Smyrna, Stacy, and Williston
- 9)
- Hampstead = Hampstead, Surf City, Topsail, and Hampton Hatteras Island = Rodanthe, Waves, Salvo, Avon, Buxton, Frisco, and Hatteras 10)
- Mainland Dare = Manns Harbor, Stumpy Point, and East Lake 11)
- Moyock/Barco = Moyock, Shawboro, Currituck, Maple, and Barco 12)
- Shallotte = Bolivia, Holden Beach, Varnamtown, Winnabow, Leland, Supply, and Shallotte 13)
- Southern Currituck = Jarvisburg, Powells Point, Harbinger, and Point Harbor 14)́
- 15) Southport = Boiling Spring Lakes, Long Beach, Oak Island, Yaupon Beach, and Southport
- Washington = Washington and Chocowinity 16)
- Western Carteret = Newport, Cape Carteret, and Cedar Point 17)
- Wilmington Area = Wilmington, Carolina Beach, Castle Hayne, Kure Beach, and Wrightsville Beach 18)

		2002		20	01
County	Dealer City ¹	Pounds	Value	Pounds	Value
Beaufort	Aurora/Blounts Creek	700,284	\$509,816	536,516	\$503,765
	Bath	3,065,040	\$2,607,393	2,158,047	\$2,020,964
	Beaufort Other	4,171	\$8,508	6,684	\$13,363
	Belhaven	2,031,383	\$2,082,487	1,714,751	\$2,027,910
	Washington	609,100	\$494,470	360,902	\$341,551
Bertie	Bertie Other	85,522	\$34,711	74,534	\$29,393
Brunswick	Brunswick Other	51,012	\$76,868	25,831	\$38,060
	Calabash	226,195	\$286,272	352,867	\$356,107
	Shallotte	1,126,716	\$1,727,168	1,155,053	\$1,933,155
	Southport	775,516	\$1,214,958	877,072	\$1,366,724
Camden	Camden Other	0	\$0	1,939	\$1,893
Cantuch	Shiloh	2,417,663	\$2,927,849	2,306,973	\$2,687,183
Carteret	Bogue Banks	165,933	\$265,359	166,602	\$248,720
Callelel					
	Carteret Other	277,076	\$349,983	211,765	\$311,789
	Downeast Communities	5,822,146	\$5,319,263	6,701,911	\$6,066,218
	Morehead City/Beaufort	75,242,219		58,623,914	
2	Western Carteret	556,161	\$903,695	489,405	\$1,046,722
Chowan	Chowan Other	942,148	\$449,909	1,036,071	\$440,313
-	Edenton				
Craven	Craven Other	977	\$1,093	2,085	\$1,522
	Havelock	51,407	\$55,480	45,518	\$49,947
	New Bern/Bridgeton	821,263	\$684,165	707,718	\$576,613
Currituck	Central Currituck	52,809	\$63,433	49,406	\$85,598
	Currituck Other	188,806	\$205,904	348,534	\$416,198
	Knotts Island/Corolla	806,888	\$902,319	535,132	\$442,999
	Moyock/Barco	2,054,218	\$2,200,750	891,361	\$860,378
	Southern Currituck	217,827	\$241,705	230,350	\$245,402
Dare	Bodie Island	353,811	\$369,580	349,606	\$402,073
	Dare Other	2,408,372	\$2,673,347	3,444,456	\$4,190,637
	Hatteras Island	4,440,762	\$3,773,552	5,322,925	\$3,392,050
	Mainland Dare	2,535,915	\$2,001,212	3,106,524	\$2,799,136
	Manteo	491,225	\$304,782	445,784	\$276,897
	Wanchese	18,655,069	\$13,889,550	18,845,949	\$13,768,901
Hertford	Hertford Other	***	***	***	***
Hyde	Engelhard	6,831,255	\$6,014,941	5,712,011	\$4,788,683
iyuo	Hyde Other	239,424	\$206,658	476,617	\$479,471
	Ocracoke	642,545	\$630,907	756,073	\$699,116
	Swan Quarter	2,934,735	\$2,687,770	2,154,490	\$2,242,788
New Hanover	New Hanover Other	2,954,755	\$322	7,371	\$16,525
	Wilmington Area	1,763,371	\$2,556,645	1,644,363	\$2,355,330
Onalour	•				
Onslow	Hubert	339,179	\$618,936	427,931	\$819,019
	Jacksonville	206,022	\$200,862	209,744	\$215,888
	Onslow Other	72,518	\$117,317	59,243	\$109,916
	Sneads Ferry	1,872,871	\$3,588,597	1,681,428	\$3,356,018
	Swansboro	439,159	\$975,968	388,320	\$933,628
Pamlico	Arapahoe	303,857	\$246,482	391,278	\$361,026
	Bayboro/Alliance/Grantsboro/Stonewall	908,558	\$1,014,702	614,329	\$832,418
	Hobucken/Lowland	812,316	\$942,957	740,761	\$979,734
	Merritt	277,673	\$253,541	380,009	\$348,538
	Oriental	2,373,291	\$3,299,849	1,797,898	\$2,611,684
	Pamlico Other	69,587	\$58,392	26,145	\$27,484
	Vandemere	1,081,557	\$1,205,798	992,726	\$1,287,116
Pasquotank	Elizabeth City	3,341,211	\$2,996,952	1,979,675	\$2,093,436
	Pasquotank Other	0	\$0	0	\$0
Pender	Burgaw	10,873	\$16,346	6,530	\$5,895
	Hampstead	405,707	\$624,638	441,408	\$737,591
	Pender Other	132,825	\$106,520	102,175	\$74,381
	dential data	. 52,620	÷.50,0±0		<i>ų</i> , 1,001

Table II.9 Commercial seafood landings by dealer city (continued).

			2002		2001	
County	Dealer City ¹	F	ounds	Value	Pounds	Value
Perquimans	Hertford	2,3	69,701	\$2,374,948	1,623,028	\$1,704,296
	Perquimans Other		0	\$0	26	\$13
Tyrrell	Columbia	3,90	03,481	\$3,017,906	2,944,281	\$2,462,842
	Tyrrell Other		63,179	\$75,007	88,200	\$149,453
Washington	Plymouth		***	***	36,632	\$46,340
-	Roper	1,3	23,498	\$1,139,523	***	***
	Washington Other	:	28,271	\$30,882	164,212	\$163,543

*** Indicates confidential data

¹This table includes dealer cities in coastal counties. For this table some cities were grouped together in the following combination:

- Bath = Bath and Pinetown 1)
- 2) Belhaven = Belhaven and Pantego
- 3) Bodie Island = Kill Devil Hills, Nags Head, and Kitty Hawk
- 4) Bogue Banks = Atlantic Beach, Emerald Isle, Pine Knoll Shores, and Salter Path
- Burgaw = Burgaw, Atkinson, Currie, Rocky Point, and Willard 5)
- Calabash = Longwood, Ocean Isle, Stantonburg, Sunset, Ash, Sunset Beach, and Calabash 6)
- Central Currituck = Coinjock, Aydlett, Poplar Branch, and Grandy 7)
- Downeast Communities = Harkers Island, Gloucester, Marshallberg, Atlantic, Sea Level, 8) Davis, Cedar Island, Smyrna, Stacy, and Williston
- 9)
- Hampstead = Hampstead, Surf City, Topsail, and Hampton Hatteras Island = Rodanthe, Waves, Salvo, Avon, Buxton, Frisco, and Hatteras 10)
- Mainland Dare = Manns Harbor, Stumpy Point, and East Lake 11)
- Moyock/Barco = Moyock, Shawboro, Currituck, Maple, and Barco 12)
- Shallotte = Bolivia, Holden Beach, Varnamtown, Winnabow, Leland, Supply, and Shallotte 13)
- Southern Currituck = Jarvisburg, Powells Point, Harbinger, and Point Harbor 14)́
- 15) Southport = Boiling Spring Lakes, Long Beach, Oak Island, Yaupon Beach, and Southport
- Washington = Washington and Chocowinity 16)
- Western Carteret = Newport, Cape Carteret, and Cedar Point 17)
- Wilmington Area = Wilmington, Carolina Beach, Castle Hayne, Kure Beach, and Wrightsville Beach 18)

		-	00	19	
County	Dealer City ¹	Pounds	Value	Pounds	Value
Beaufort	Aurora/Blounts Creek	898,499	\$738,973	1,602,989	\$926,051
	Bath	2,958,734	\$2,558,365	3,221,340	\$2,068,435
	Beaufort Other	16,394	\$20,026	1,831,706	\$1,211,601
	Belhaven	3,123,189	\$3,518,201	3,840,949	\$2,927,830
	Washington	397,974	\$320,910	323,586	\$236,961
Bertie	Bertie Other	109,037	\$46,188	147,642	\$62,508
Brunswick	Brunswick Other	26,365	\$53,725	237,292	\$314,134
	Calabash	363,885	\$388,023	232,900	\$233,246
	Shallotte	1,027,536	\$2,020,341	1,445,475	\$3,325,308
	Southport	1,183,117	\$1,832,280	1,030,518	\$1,428,267
Camden	Camden Other	0	\$0	215,432	\$162,476
••••••	Shiloh	2,768,148	\$3,330,128	1,808,252	\$1,365,097
Carteret	Bogue Banks	400,323	\$520,166	532,696	\$493,605
ounorot	Carteret Other	231,527	\$355,337	4,218,654	\$2,540,454
	Downeast Communities	6,610,981	\$6,570,904	6,960,407	\$5,840,735
	Morehead City/Beaufort		\$12,192,669	44,691,299	\$9,431,212
	Western Carteret	602,017	\$1,118,523	723,795	\$1,145,846
Chowan	Chowan Other	1,566,293	\$697,358	1,394,165	\$685,535
Chowan	Edenton	1,000,290	ψ097,500 ***	1,004,100	φ000,000 ***
Craven	Craven Other	1,552	\$981	166,558	\$122,721
Claven		41,557	۶901 \$47,487		\$49,413
	Havelock			57,040	
Cumitual.	New Bern/Bridgeton	626,166	\$500,058	653,985	\$472,052
Currituck	Central Currituck	246,739	\$252,513	179,501	\$141,415
	Currituck Other	85,775	\$90,119	226,025	\$169,629
	Knotts Island/Corolla	585,936	\$493,457	755,330	\$459,802
	Moyock/Barco	911,661	\$936,317	957,142	\$740,783
_	Southern Currituck	244,143	\$248,737	254,179	\$186,913
Dare	Bodie Island	650,858	\$718,467	1,396,564	\$1,050,562
	Dare Other	3,341,682	\$3,632,767	3,933,564	\$3,229,248
	Hatteras Island	5,652,104	\$3,796,048	7,336,108	\$4,621,164
	Mainland Dare	2,703,459	\$2,577,531	2,590,585	\$1,725,851
	Manteo	554,412	\$345,236	371,268	\$207,678
	Wanchese	20,428,179		18,064,188	
Hertford	Hertford Other	28,013	\$11,379	60,776	\$23,118
Hyde	Engelhard	6,691,403	\$7,272,082	7,696,522	\$6,464,295
	Hyde Other	876,164	\$743,521	2,557,081	\$1,723,157
	Ocracoke	960,237	\$827,301	1,178,354	\$745,739
	Swan Quarter	3,457,581	\$3,863,049	4,221,618	\$3,723,489
New Hanover	New Hanover Other	1,134	\$1,154	135,726	\$177,824
	Wilmington Area	1,733,883	\$2,489,366	1,924,406	\$2,705,191
Onslow	Hubert	476,976	\$704,608	248,060	\$451,524
	Jacksonville	199,775	\$185,639	192,308	\$179,068
	Onslow Other	95,209	\$165,115	276,265	\$490,736
	Sneads Ferry	1,929,524	\$4,478,459	1,699,336	\$3,915,016
	Swansboro	313,253	\$895,273	263,103	\$632,452
Pamlico	Arapahoe	686,245	\$589,233	1,288,157	\$882,079
	Bayboro/Alliance/Grantsboro/Stonewall	880,146	\$1,199,151	1,030,932	\$1,202,896
	Hobucken/Lowland	1,717,345	\$2,390,206	1,889,109	\$1,840,901
	Merritt	460,912	\$414,168	193,946	\$150,350
	Oriental	3,331,748	\$5,648,383	3,151,876	\$3,631,081
	Pamlico Other	1,678,283	\$2,235,838	1,895,006	\$1,543,694
	Vandemere	***	ψ2,200,000 ***	1,601,864	\$1,432,356
Pasquotank	Elizabeth City	2,279,306	\$2,420,605	2,316,707	\$1,734,046
asquotarin	Pasquotank Other	2,279,500	\$2,420,003 \$0	2,310,707	\$206,004
Dondor			₄₀ \$2,644	240,030	\$200,004 ***
Pender	Burgaw	5,354			
	Hampstead	480,926	\$795,680	568,351	\$726,451
	Pender Other	100,683	\$77,706	95,165	\$107,201

Table II.9 Commercial seafood landings by dealer city (continued).

		2000		1999	
County	Dealer City ¹	Pounds	Value	Pounds	Value
Perquimans	Hertford	1,684,340	\$1,760,899	2,264,258	\$1,929,995
	Perquimans Other	34,005	\$43,736	9,191	\$8,772
Tyrrell	Columbia	3,753,983	\$3,056,015	4,016,864	\$2,564,093
	Tyrrell Other	6,987	\$12,109	410,846	\$311,063
Washington	Plymouth	33,739	\$28,597	24,703	\$25,682
	Roper	667,439	\$632,844	***	***
	Washington Other	0	\$0	726,322	\$588,307

*** Indicates confidential data

¹This table includes dealer cities in coastal counties. For this table some cities were grouped together in the following combination:

- Bath = Bath and Pinetown 1)
- 2) Belhaven = Belhaven and Pantego
- 3) Bodie Island = Kill Devil Hills, Nags Head, and Kitty Hawk
- 4) Bogue Banks = Atlantic Beach, Emerald Isle, Pine Knoll Shores, and Salter Path
- Burgaw = Burgaw, Atkinson, Currie, Rocky Point, and Willard 5)
- Calabash = Longwood, Ocean Isle, Stantonburg, Sunset, Ash, Sunset Beach, and Calabash 6)
- Central Currituck = Coinjock, Aydlett, Poplar Branch, and Grandy 7)
- Downeast Communities = Harkers Island, Gloucester, Marshallberg, Atlantic, Sea Level, 8) Davis, Cedar Island, Smyrna, Stacy, and Williston
- 9)
- Hampstead = Hampstead, Surf City, Topsail, and Hampton Hatteras Island = Rodanthe, Waves, Salvo, Avon, Buxton, Frisco, and Hatteras 10)
- Mainland Dare = Manns Harbor, Stumpy Point, and East Lake 11)
- Moyock/Barco = Moyock, Shawboro, Currituck, Maple, and Barco 12)
- Shallotte = Bolivia, Holden Beach, Varnamtown, Winnabow, Leland, Supply, and Shallotte 13)
- Southern Currituck = Jarvisburg, Powells Point, Harbinger, and Point Harbor 14)́
- 15) Southport = Boiling Spring Lakes, Long Beach, Oak Island, Yaupon Beach, and Southport
- Washington = Washington and Chocowinity 16)
- Western Carteret = Newport, Cape Carteret, and Cedar Point 17)
- Wilmington Area = Wilmington, Carolina Beach, Castle Hayne, Kure Beach, and Wrightsville Beach 18)

		1998		1997	
County	Dealer City ¹	Pounds	Value	Pounds	Value
Beaufort	Aurora/Blounts Creek	1,469,065	\$1,058,583	2,214,473	\$1,371,850
	Bath	3,199,439	\$2,613,109	3,169,307	\$2,191,770
	Beaufort Other	750,850	\$582,195	853,837	\$572,531
	Belhaven	4,352,097	\$3,492,072	5,162,246	\$3,901,561
	Washington	333,463	\$269,057	331,090	\$234,959
Bertie	Bertie Other	***	***	***	***
Brunswick	Brunswick Other	112,174	\$155,085	137,944	\$218,131
	Calabash	160,510	\$201,398	196,318	\$284,699
	Shallotte	1,433,727	\$2,915,300	1,082,187	\$2,334,324
	Southport	1,290,130	\$1,573,971	1,368,962	\$1,767,204
Camden	Camden Other	78,974	\$83,135	92,109	\$56,766
-	Shiloh	1,611,715	\$1,449,026	1,265,115	\$871,923
Carteret	Bogue Banks	300,959	\$429,572	149,697	\$346,124
	Carteret Other	1,811,704	\$1,551,427	12,328,553	\$2,952,138
	Downeast Communities	10,061,296	\$6,918,689	10,502,266	\$8,136,867
	Morehead City/Beaufort		\$11,532,575		
	Western Carteret	756,228	\$945,148	690,197	\$1,109,368
Chowan	Chowan Other	1,801,899	\$918,753	1,612,346	\$866,035
Chowan	Edenton	1,001,033	ψ310,700 ***	1,012,040	φ000,000 ***
Craven	Craven Other	126,116	\$93,149	111,835	\$104,363
Glaven	Havelock	88,546	\$68,344	***	φ10 4 ,303 ***
	New Bern/Bridgeton	622,048			¢500.067
Curritual	5		\$462,885	639,743	\$500,067
Currituck	Central Currituck	115,289	\$122,883	156,542	\$107,402
	Currituck Other	183,481	\$146,319	235,806	\$187,722
	Knotts Island/Corolla	480,555	\$408,936	454,044	\$358,259
	Moyock/Barco	1,283,133	\$1,110,117	1,173,147	\$971,175
	Southern Currituck	82,650	\$79,356	89,466	\$72,825
Dare	Bodie Island	1,752,915	\$1,335,736	1,616,763	\$1,192,570
	Dare Other	3,856,039	\$3,436,292	3,708,350	\$3,415,164
	Hatteras Island	11,264,047	\$5,375,167	11,481,094	\$5,882,898
	Mainland Dare	3,471,561	\$2,606,447	2,782,883	\$2,169,624
	Manteo	351,894	\$137,647	307,998	\$138,085
	Wanchese		\$10,576,760	18,068,746	
Hertford	Hertford Other	60,557	\$22,062	17,232	\$8,345
Hyde	Engelhard	6,472,723	\$4,523,786	5,525,588	\$4,552,641
	Hyde Other	1,140,076	\$695,468	912,400	\$546,514
	Ocracoke	1,449,059	\$982,785	1,679,973	\$1,170,687
	Swan Quarter	7,060,589	\$4,741,423	6,713,051	\$5,191,359
New Hanover	New Hanover Other	109,482	\$136,450	123,615	\$152,468
	Wilmington Area	1,923,775	\$2,739,633	2,100,453	\$3,015,009
Onslow	Hubert	325,644	\$568,203	378,655	\$666,012
	Jacksonville	128,952	\$135,583	168,055	\$150,837
	Onslow Other	195,097	\$360,292	197,495	\$399,072
	Sneads Ferry	1,706,422	\$3,540,269	1,562,497	\$3,264,133
	Swansboro	308,485	\$613,415	215,617	\$642,096
Pamlico	Arapahoe	1,489,197	\$1,075,950	1,726,322	\$1,195,453
	Bayboro/Alliance/Grantsboro/Stonewall	1,034,881	\$933,149	786,843	\$931,616
	Hobucken/Lowland	2,063,503	\$1,754,164	2,517,961	\$2,299,467
	Merritt	243,465	\$199,726	252,686	\$178,144
	Oriental	2,343,827	\$2,484,876	4,241,584	\$3,931,920
	Pamlico Other	2,037,976	\$1,552,247	1,404,893	\$993,715
	Vandemere	1,258,362	\$1,252,850	1,898,921	\$2,270,642
Pasquotank	Elizabeth City	3,707,659	\$3,384,252	2,381,813	\$2,127,706
. .	Pasquotank Other	116,757	\$115,946	89,981	\$60,846
Pender	Burgaw	12,574	\$25,719	29,338	\$47,069
	Hampstead	484,969	\$682,836	514,926	\$648,768
	Pender Other	46,845	\$84,104	51,976	\$80,992

Table II.9 Commercial seafood landings by dealer city (continued).

		199	1998		7
County	Dealer City ¹	Pounds	Value	Pounds	Value
Perquimans	Hertford	1,819,509	\$1,719,684	1,083,884	\$999,769
	Perquimans Other	91,536	\$100,204	155,941	\$127,994
Tyrrell	Columbia	4,602,508	\$3,196,842	3,822,583	\$2,411,069
	Tyrrell Other	148,077	\$132,899	209,077	\$132,717
Washington	Plymouth	***	***	***	***
·	Roper	***	***	***	***
	Washington Other	434,161	\$404,801	457,383	\$471,216

*** Indicates confidential data

¹This table includes dealer cities in coastal counties. For this table some cities were grouped together in the following combination:

- Bath = Bath and Pinetown 1)
- 2) Belhaven = Belhaven and Pantego
- 3) Bodie Island = Kill Devil Hills, Nags Head, and Kitty Hawk
- 4) Bogue Banks = Atlantic Beach, Emerald Isle, Pine Knoll Shores, and Salter Path
- Burgaw = Burgaw, Atkinson, Currie, Rocky Point, and Willard 5)
- Calabash = Longwood, Ocean Isle, Stantonburg, Sunset, Ash, Sunset Beach, and Calabash 6)
- Central Currituck = Coinjock, Aydlett, Poplar Branch, and Grandy 7)
- Downeast Communities = Harkers Island, Gloucester, Marshallberg, Atlantic, Sea Level, 8) Davis, Cedar Island, Smyrna, Stacy, and Williston
- 9)
- Hampstead = Hampstead, Surf City, Topsail, and Hampton Hatteras Island = Rodanthe, Waves, Salvo, Avon, Buxton, Frisco, and Hatteras 10)
- Mainland Dare = Manns Harbor, Stumpy Point, and East Lake 11)
- Moyock/Barco = Moyock, Shawboro, Currituck, Maple, and Barco 12)
- Shallotte = Bolivia, Holden Beach, Varnamtown, Winnabow, Leland, Supply, and Shallotte 13)
- Southern Currituck = Jarvisburg, Powells Point, Harbinger, and Point Harbor 14)́
- 15) Southport = Boiling Spring Lakes, Long Beach, Oak Island, Yaupon Beach, and Southport
- Washington = Washington and Chocowinity 16)
- Western Carteret = Newport, Cape Carteret, and Cedar Point 17)
- Wilmington Area = Wilmington, Carolina Beach, Castle Hayne, Kure Beach, and Wrightsville Beach 18)

			96		1995	
County	Dealer City ¹	Pounds	Value	Pounds	Value	
Beaufort	Aurora/Blounts Creek	2,588,659	\$1,543,276	1,412,295	\$953,971	
	Bath	4,176,372	\$3,123,559	3,809,183	\$3,477,044	
	Beaufort Other	2,015,666	\$1,428,487	1,123,335	\$1,027,676	
	Belhaven	4,752,879	\$3,390,022	3,242,755	\$2,887,925	
	Washington	320,508	\$287,973	317,682	\$311,432	
Bertie	Bertie Other	***	***	***	***	
Brunswick	Brunswick Other	264,262	\$417,564	395,639	\$501,260	
	Calabash	215,221	\$314,742	283,346	\$361,051	
	Shallotte	1,071,084	\$2,303,559	1,598,292	\$2,567,356	
	Southport	1,233,712	\$1,557,329	1,430,132	\$1,896,487	
Camden	Camden Other	90,109	\$61,278	9,241	\$13,182	
-	Shiloh	950,602	\$660,143	200,602	\$226,354	
Carteret	Bogue Banks	125,355	\$304,721	161,483	\$267,604	
-	Carteret Other	3,034,749	\$1,862,218	2,613,133	\$2,459,168	
	Downeast Communities	8,696,786	\$8,306,478	10,146,804	\$10,040,604	
	Morehead City/Beaufort	62,752,836	\$11,653,437	66,707,160	\$10,600,636	
	Western Carteret	627,079	\$1,004,786	903,518	\$1,538,861	
Chowan	Chowan Other	2,045,417	\$1,052,106	1,610,296	\$802,703	
Chowan	Edenton	2,040,417	φ1,002,100	1,010,230	ψ002,703 ***	
Cravon	Craven Other	251,425	\$229,397	53,186	\$50,183	
Craven	Havelock	231,423	φΖΖ9,391 ***	164,022		
		711,000		286,804	\$211,031	
	New Bern/Bridgeton		\$489,962		\$243,078	
Currituck	Central Currituck	306,287	\$183,088	590,069	\$395,250	
	Currituck Other	182,692	\$144,816	150,612	\$136,705	
	Knotts Island/Corolla	323,002	\$213,964	313,218	\$211,433	
	Moyock/Barco	1,716,814	\$1,254,397	1,561,928	\$1,145,853	
_	Southern Currituck	81,647	\$64,800	69,036	\$50,856	
Dare	Bodie Island	1,749,459	\$1,329,324	1,191,629	\$1,172,438	
	Dare Other	4,327,817	\$3,271,534	6,562,203	\$5,010,038	
	Hatteras Island	13,679,855	\$6,000,768	11,977,995	\$5,998,597	
	Mainland Dare	3,130,295	\$2,033,139	2,730,647	\$2,413,882	
	Manteo	607,212	\$227,022	161,233	\$146,984	
	Wanchese	19,558,430	\$10,617,822	16,359,831	\$12,509,278	
Hertford	Hertford Other	97,697	\$24,685	53,148	\$13,921	
Hyde	Engelhard	5,310,790	\$3,381,174	3,795,970	\$3,838,926	
	Hyde Other	1,401,120	\$849,182	1,189,983	\$898,918	
	Ocracoke	1,926,320	\$1,242,738	2,163,723	\$1,366,300	
	Swan Quarter	6,413,002	\$4,280,783	3,830,457	\$3,578,766	
New Hanover	New Hanover Other	89,191	\$97,691	101,746	\$141,115	
	Wilmington Area	1,715,628	\$2,547,705	2,116,854	\$3,077,779	
Onslow	Hubert	398,436	\$502,379	563,730	\$694,750	
	Jacksonville	205,136	\$181,017	244,683	\$219,851	
	Onslow Other	144,234	\$237,048	162,388	\$282,411	
	Sneads Ferry	1,454,836	\$2,989,789	1,832,040	\$3,259,355	
	Swansboro	185,408	\$534,236	228,761	\$512,964	
Pamlico	Arapahoe	1,809,970	\$1,195,591	976,393	\$866,313	
	Bayboro/Alliance/Grantsboro/Stonewall	1,211,384	\$1,279,917	816,691	\$1,206,713	
	Hobucken/Lowland	2,726,733	\$2,430,033	1,731,860	\$2,513,073	
	Merritt	255,827	\$224,738	159,739	\$143,191	
	Oriental	4,480,648	\$4,191,395	2,787,017	\$3,635,766	
	Pamlico Other	1,333,414	\$838,309	2,071,344	\$2,521,606	
				2,071,344	φ2,521,000	
Docaustank	Vandemere	1,642,428	\$1,672,486			
Pasquotank	Elizabeth City	5,645,673	\$4,257,865	6,027,915	\$5,289,864	
Deveden	Pasquotank Other	398,098	\$352,473	163,851	\$181,985	
Pender	Burgaw	9,775	\$3,823			
	Hampstead	481,136	\$599,830	601,231	\$704,400	
	Pender Other	70,338	\$85,666	82,610	\$95,728	

Table II.9 Commercial seafood landings by dealer city (continued).

		199	1996		95
County	Dealer City ¹	Pounds	Value	Pounds	Value
Perquimans	Hertford	1,532,756	\$1,096,799	874,299	\$828,178
	Perquimans Other	327,083	\$213,209	293,741	\$242,541
Tyrrell	Columbia	6,789,096	\$3,869,647	4,360,079	\$3,292,884
	Tyrrell Other	383,941	\$222,175	137,800	\$109,676
Washington	Plymouth	***	***	***	***
C C	Roper	***	***	0	\$0
	Washington Other	727,822	\$517,718	41,494	\$49,118

*** Indicates confidential data

¹This table includes dealer cities in coastal counties. For this table some cities were grouped together in the following combination:

- Bath = Bath and Pinetown 1)
- 2) Belhaven = Belhaven and Pantego
- 3) Bodie Island = Kill Devil Hills, Nags Head, and Kitty Hawk
- 4) Bogue Banks = Atlantic Beach, Emerald Isle, Pine Knoll Shores, and Salter Path
- Burgaw = Burgaw, Atkinson, Currie, Rocky Point, and Willard 5)
- Calabash = Longwood, Ocean Isle, Stantonburg, Sunset, Ash, Sunset Beach, and Calabash 6)
- Central Currituck = Coinjock, Aydlett, Poplar Branch, and Grandy 7)
- Downeast Communities = Harkers Island, Gloucester, Marshallberg, Atlantic, Sea Level, 8) Davis, Cedar Island, Smyrna, Stacy, and Williston
- 9)
- Hampstead = Hampstead, Surf City, Topsail, and Hampton Hatteras Island = Rodanthe, Waves, Salvo, Avon, Buxton, Frisco, and Hatteras 10)
- Mainland Dare = Manns Harbor, Stumpy Point, and East Lake 11)
- Moyock/Barco = Moyock, Shawboro, Currituck, Maple, and Barco 12)
- Shallotte = Bolivia, Holden Beach, Varnamtown, Winnabow, Leland, Supply, and Shallotte 13)
- Southern Currituck = Jarvisburg, Powells Point, Harbinger, and Point Harbor 14)́
- 15) Southport = Boiling Spring Lakes, Long Beach, Oak Island, Yaupon Beach, and Southport
- Washington = Washington and Chocowinity 16)
- Western Carteret = Newport, Cape Carteret, and Cedar Point 17)
- Wilmington Area = Wilmington, Carolina Beach, Castle Hayne, Kure Beach, and Wrightsville Beach 18)

Dealer City ¹ Aurora/Blounts Creek Bath Beaufort Other Belhaven Washington Bertie Other Brunswick Other Calabash Shallotte Southport Camden Other Shiloh Bogue Banks Carteret Other Downeast Communities Morehead City/Beaufort Western Carteret Chowan Other Edenton Craven Other Havelock New Bern/Bridgeton Central Currituck	Pounds 1,539,045 3,520,970 1,627,313 3,170,745 218,034 177,297 561,656 197,200 882,980 1,334,332 5,898 **** 62,282 8,854,224 13,163,111 73,663,686 815,959 266,342 2,061,995 343,435 ****	Value \$759,747 \$2,312,940 \$923,751 \$2,267,229 \$178,559 \$153,594 \$860,500 \$252,077 \$1,785,526 \$1,599,234 \$5,244 \$1,25,612 \$3,622,082 \$8,292,139 \$7,303,116 \$1,192,220 \$54,197 \$868,639
Bath Beaufort Other Belhaven Washington Bertie Other Brunswick Other Calabash Shallotte Southport Camden Other Shiloh Bogue Banks Carteret Other Downeast Communities Morehead City/Beaufort Western Carteret Chowan Other Edenton Craven Other Havelock New Bern/Bridgeton	3,520,970 1,627,313 3,170,745 218,034 177,297 561,656 197,200 882,980 1,334,332 5,898 **** 62,282 8,854,224 13,163,111 73,663,686 815,959 266,342 2,061,995 343,435	\$2,312,940 \$923,757 \$2,267,229 \$178,556 \$153,594 \$860,500 \$252,077 \$1,785,526 \$1,599,234 \$5,244 \$1,785,526 \$1,599,234 \$5,244 \$3,622,082 \$8,292,139 \$7,303,116 \$1,192,220 \$54,197
Beaufort Other Belhaven Washington Bertie Other Brunswick Other Calabash Shallotte Southport Camden Other Shiloh Bogue Banks Carteret Other Downeast Communities Morehead City/Beaufort Western Carteret Chowan Other Edenton Craven Other Havelock New Bern/Bridgeton	1,627,313 3,170,745 218,034 177,297 561,656 197,200 882,980 1,334,332 5,898 **** 62,282 8,854,224 13,163,111 73,663,686 815,959 266,342 2,061,995 343,435	\$923,75 \$2,267,229 \$178,556 \$153,594 \$860,500 \$252,077 \$1,785,526 \$1,599,234 \$5,244 \$5,244 \$3,622,082 \$8,292,139 \$7,303,116 \$1,192,220 \$54,197
Belhaven Washington Bertie Other Brunswick Other Calabash Shallotte Southport Camden Other Shiloh Bogue Banks Carteret Other Downeast Communities Morehead City/Beaufort Western Carteret Chowan Other Edenton Craven Other Havelock New Bern/Bridgeton	3,170,745 218,034 177,297 561,656 197,200 882,980 1,334,332 5,898 **** 62,282 8,854,224 13,163,111 73,663,686 815,959 266,342 2,061,995 343,435	\$2,267,229 \$178,556 \$153,594 \$860,500 \$252,077 \$1,785,526 \$1,599,234 \$5,244 \$3,622,082 \$3,622,082 \$8,292,139 \$7,303,116 \$1,192,220 \$54,197
Washington Bertie Other Brunswick Other Calabash Shallotte Southport Camden Other Shiloh Bogue Banks Carteret Other Downeast Communities Morehead City/Beaufort Western Carteret Chowan Other Edenton Craven Other Havelock New Bern/Bridgeton	218,034 177,297 561,656 197,200 882,980 1,334,332 5,898 **** 62,282 8,854,224 13,163,111 73,663,686 815,959 266,342 2,061,995 343,435	\$178,556 \$153,594 \$860,500 \$252,077 \$1,785,526 \$1,599,234 \$5,244 ** \$125,612 \$3,622,082 \$8,292,139 \$7,303,116 \$1,192,220 \$54,197
Bertie Other Brunswick Other Calabash Shallotte Southport Camden Other Shiloh Bogue Banks Carteret Other Downeast Communities Morehead City/Beaufort Western Carteret Chowan Other Edenton Craven Other Havelock New Bern/Bridgeton	177,297 561,656 197,200 882,980 1,334,332 5,898 *** 62,282 8,854,224 13,163,111 73,663,686 815,959 266,342 2,061,995 343,435	\$153,594 \$860,500 \$252,077 \$1,785,526 \$1,599,234 \$5,244 \$125,612 \$3,622,082 \$8,292,139 \$7,303,116 \$1,192,220 \$54,197
Brunswick Other Calabash Shallotte Southport Camden Other Shiloh Bogue Banks Carteret Other Downeast Communities Morehead City/Beaufort Western Carteret Chowan Other Edenton Craven Other Havelock New Bern/Bridgeton	561,656 197,200 882,980 1,334,332 5,898 *** 62,282 8,854,224 13,163,111 73,663,686 815,959 266,342 2,061,995 343,435	\$153,594 \$860,500 \$252,077 \$1,785,526 \$1,599,234 \$5,244 \$125,612 \$3,622,082 \$8,292,139 \$7,303,116 \$1,192,220 \$54,197
Calabash Shallotte Southport Camden Other Shiloh Bogue Banks Carteret Other Downeast Communities Morehead City/Beaufort Western Carteret Chowan Other Edenton Craven Other Havelock New Bern/Bridgeton	561,656 197,200 882,980 1,334,332 5,898 *** 62,282 8,854,224 13,163,111 73,663,686 815,959 266,342 2,061,995 343,435	\$860,500 \$252,077 \$1,785,526 \$1,599,234 \$5,244 *** \$125,612 \$3,622,082 \$8,292,139 \$7,303,116 \$1,192,220 \$54,197
Shallotte Southport Camden Other Shiloh Bogue Banks Carteret Other Downeast Communities Morehead City/Beaufort Western Carteret Chowan Other Edenton Craven Other Havelock New Bern/Bridgeton	197,200 882,980 1,334,332 5,898 *** 62,282 8,854,224 13,163,111 73,663,686 815,959 266,342 2,061,995 343,435	\$252,077 \$1,785,526 \$1,599,234 \$5,244 \$125,612 \$3,622,082 \$8,292,139 \$7,303,116 \$1,192,220 \$54,197
Shallotte Southport Camden Other Shiloh Bogue Banks Carteret Other Downeast Communities Morehead City/Beaufort Western Carteret Chowan Other Edenton Craven Other Havelock New Bern/Bridgeton	882,980 1,334,332 5,898 *** 62,282 8,854,224 13,163,111 73,663,686 815,959 266,342 2,061,995 343,435	\$1,785,526 \$1,599,234 \$5,244 \$125,612 \$3,622,082 \$8,292,139 \$7,303,116 \$1,192,220 \$54,197
Southport Camden Other Shiloh Bogue Banks Carteret Other Downeast Communities Morehead City/Beaufort Western Carteret Chowan Other Edenton Craven Other Havelock New Bern/Bridgeton	1,334,332 5,898 *** 62,282 8,854,224 13,163,111 73,663,686 815,959 266,342 2,061,995 343,435	\$1,599,234 \$5,244 \$125,612 \$3,622,082 \$8,292,139 \$7,303,116 \$1,192,220 \$54,197
Camden Other Shiloh Bogue Banks Carteret Other Downeast Communities Morehead City/Beaufort Western Carteret Chowan Other Edenton Craven Other Havelock New Bern/Bridgeton	5,898 *** 62,282 8,854,224 13,163,111 73,663,686 815,959 266,342 2,061,995 343,435	\$5,244 *** \$125,612 \$3,622,082 \$8,292,139 \$7,303,116 \$1,192,220 \$54,197
Shiloh Bogue Banks Carteret Other Downeast Communities Morehead City/Beaufort Western Carteret Chowan Other Edenton Craven Other Havelock New Bern/Bridgeton	*** 62,282 8,854,224 13,163,111 73,663,686 815,959 266,342 2,061,995 343,435	\$125,612 \$3,622,082 \$8,292,139 \$7,303,116 \$1,192,220 \$54,197
Bogue Banks Carteret Other Downeast Communities Morehead City/Beaufort Western Carteret Chowan Other Edenton Craven Other Havelock New Bern/Bridgeton	8,854,224 13,163,111 73,663,686 815,959 266,342 2,061,995 343,435	\$3,622,082 \$8,292,139 \$7,303,116 \$1,192,220 \$54,197
Carteret Other Downeast Communities Morehead City/Beaufort Western Carteret Chowan Other Edenton Craven Other Havelock New Bern/Bridgeton	8,854,224 13,163,111 73,663,686 815,959 266,342 2,061,995 343,435	\$3,622,082 \$8,292,139 \$7,303,116 \$1,192,220 \$54,197
Downeast Communities Morehead City/Beaufort Western Carteret Chowan Other Edenton Craven Other Havelock New Bern/Bridgeton	13,163,111 73,663,686 815,959 266,342 2,061,995 343,435	\$8,292,139 \$7,303,116 \$1,192,220 \$54,197
Morehead City/Beaufort Western Carteret Chowan Other Edenton Craven Other Havelock New Bern/Bridgeton	73,663,686 815,959 266,342 2,061,995 343,435	\$7,303,116 \$1,192,220 \$54,197
Western Carteret Chowan Other Edenton Craven Other Havelock New Bern/Bridgeton	815,959 266,342 2,061,995 343,435	\$1,192,220 \$54,197
Chowan Other Edenton Craven Other Havelock New Bern/Bridgeton	266,342 2,061,995 343,435	\$54,197
Edenton Craven Other Havelock New Bern/Bridgeton	2,061,995 343,435	
Craven Other Havelock New Bern/Bridgeton	343,435	223 2322
Havelock New Bern/Bridgeton		ψυυυ,υυ:
New Bern/Bridgeton		\$296,805
New Bern/Bridgeton		***
	292,467	\$206,292
	932,940	\$488,960
Currituck Other	102,624	\$53,686
		\$66,007
		\$375,380
	,	\$29,308
		\$684,366
		\$4,604,546
Hatteras Island	10,906,453	\$4,925,108
Mainland Dare	2,809,380	\$2,070,259
Manteo	6,199	\$8,986
Wanchese	17,385,132	\$9,043,428
Hertford Other		\$10,182
		\$4,248,373
•		\$1,337,486
		\$1,338,027
		\$3,715,552
		\$215,516
		\$2,857,843
		\$602,067
Jacksonville	188,824	\$166,711
Onslow Other	219,727	\$410,628
Sneads Ferry	1,621,547	\$2,652,831
Swansboro	211,530	\$369,141
Arapahoe	•	\$311,789
-	1,150,432	\$1,239,480
	2 111 046	\$2,606,785
		φ2,000,70
		\$2,931,653
		\$2,871,290
Vandemere		**:
Elizabeth City	6,316,047	\$4,217,294
Pasquotank Other	206,331	\$183,290
Burgaw	***	***
•	539,990	\$624,531
		\$112,837
	Mainland Dare Manteo Wanchese Hertford Other Engelhard Hyde Other Ocracoke Swan Quarter New Hanover Other Wilmington Area Hubert Jacksonville Onslow Other Sneads Ferry Swansboro Arapahoe Bayboro/Alliance/Grantsboro/Stonew all Hobucken/Lowland Merritt Oriental Pamlico Other Vandemere Elizabeth City Pasquotank Other	Moyock/Barco 800,480 Southern Currituck 21,270 Bodie Island 1,020,161 Dare Other 6,056,093 Hatteras Island 10,906,453 Mainland Dare 2,809,380 Manteo 6,199 Wanchese 17,385,132 Hertford Other 61,806 Engelhard 3,899,068 Hyde Other 2,412,583 Ocracoke 2,147,741 Swan Quarter 5,126,900 New Hanover Other 166,689 Wilmington Area 2,198,881 Hubert 549,919 Jacksonville 188,824 Onslow Other 219,727 Sneads Ferry 1,621,547 Swansboro 211,530 Arapahoe 539,468 Bayboro/Alliance/Grantsboro/Stonew all 1,150,432 Hobucken/Lowland 2,111,046 Merritt **** Oriental 2,506,236 Pamlico Other 2,910,305 Vandemere **** <t< td=""></t<>

		1	994
County	Dealer City ¹	Pounds	Value
Perquimans	Hertford	174,885	\$108,244
	Perquimans Other	39,930	\$26,972
Tyrrell	Columbia	3,737,276	\$2,195,369
	Tyrrell Other	665,602	\$319,768
Washington	Plymouth	***	***
	Roper	0	\$0
	Washington Other	47,564	\$57,993

*** Indicates confidential data

¹This table includes dealer cities in coastal counties. For this table some cities were grouped together in the following combination:

- Bath = Bath and Pinetown 1)
- 2) Belhaven = Belhaven and Pantego
- 3) Bodie Island = Kill Devil Hills, Nags Head, and Kitty Hawk
- 4) Bogue Banks = Atlantic Beach, Emerald Isle, Pine Knoll Shores, and Salter Path
- Burgaw = Burgaw, Atkinson, Currie, Rocky Point, and Willard 5)
- Calabash = Longwood, Ocean Isle, Stantonburg, Sunset, Ash, Sunset Beach, and Calabash 6)
- Central Currituck = Coinjock, Aydlett, Poplar Branch, and Grandy 7)
- Downeast Communities = Harkers Island, Gloucester, Marshallberg, Atlantic, Sea Level, 8) Davis, Cedar Island, Smyrna, Stacy, and Williston
- 9)
- Hampstead = Hampstead, Surf City, Topsail, and Hampton Hatteras Island = Rodanthe, Waves, Salvo, Avon, Buxton, Frisco, and Hatteras 10)
- Mainland Dare = Manns Harbor, Stumpy Point, and East Lake 11)
- Moyock/Barco = Moyock, Shawboro, Currituck, Maple, and Barco 12)
- Shallotte = Bolivia, Holden Beach, Varnamtown, Winnabow, Leland, Supply, and Shallotte 13)
- Southern Currituck = Jarvisburg, Powells Point, Harbinger, and Point Harbor 14)́
- 15) Southport = Boiling Spring Lakes, Long Beach, Oak Island, Yaupon Beach, and Southport
- Washington = Washington and Chocowinity 16)
- Western Carteret = Newport, Cape Carteret, and Cedar Point 17)
- Wilmington Area = Wilmington, Carolina Beach, Castle Hayne, Kure Beach, and Wrightsville Beach 18)

	0 (1	, ,	,	
	2022	2	2021	
Waterbody	Pounds	Value	Pounds	Value
Albemarle Sound	5,305,287	\$6,812,087	7,203,019	\$10,926,869
Alligator River	1,063,605	\$1,192,060	1,196,776	\$1,523,990
Back Bay (VA)	***	***	***	***
Bay River	218,488	\$516,027	170,765	\$328,645
Bogue Sound	327,473	\$697,993	348,164	\$792,750
Cape Fear River	606,132	\$1,171,853	417,738	\$999,065
Chowan River	1,241,200	\$541,595	910,494	\$272,418
Core Sound	1,487,135	\$2,725,644	1,512,095	\$3,184,466
Croatan Sound	458,357	\$812,848	592,595	\$1,277,593
Currituck Sound	1,301,607	\$2,050,046	1,533,181	\$2,807,480
Inland Waterway ¹	-	-	-	-
Inland Waterway (Brunswick)	93,953	\$344,277	116,430	\$343,812
Inland Waterway (Onslow)	104,434	\$260,089	99,329	\$221,696
Lockwood's Folly River	18,741	\$91,246	21,839	\$80,177
Masonboro Sound	166,606	\$584,670	180,084	\$517,580
Neuse River	1,637,742	\$2,425,837	1,294,064	\$2,158,868
New River	480,650	\$1,358,831	279,627	\$1,046,543
Newport River	254,111	\$1,176,447	331,150	\$1,195,161
North River/Back Sound	139,516	\$638,306	188,634	\$673,670
Ocean 0-3 mi, N of Cape Hatteras	1,263,918	\$2,733,415	3,867,946	\$9,560,618
Ocean 0-3 mi, S of Cape Hatteras	3,293,130	\$6,201,573	5,446,161	\$12,187,760
Ocean >3 mi, N of Cape Hatteras	5,689,854	\$16,861,144	5,493,952	\$15,477,303
Ocean >3 mi, S of Cape Hatteras	1,338,574	\$4,431,708	1,546,436	\$4,623,110
Ocean less than 3 miles ²	-	-	-	-
Ocean more than 3 miles ²	-	-	-	-
Pamlico River	729,613	\$1,305,591	927,289	\$1,630,436
Pamlico Sound	6,223,274	\$9,822,774	7,042,385	\$13,290,250
Pasquotank River	187,238	\$226,001	124,735	\$169,643
Perquimans River	103,545	\$147,270	71,728	\$68,513
Pungo River	81,735	\$141,926	250,150	\$480,895
Roanoke River	38,838	\$14,068	***	***
Roanoke Sound	624,820	\$1,057,198	582,159	\$1,345,829
Shallotte River	20,532	\$117,536	25,979	\$148,628
Stump Sound	233,494	\$1,075,561	206,843	\$950,211
Topsail Sound	243,198	\$1,142,278	338,108	\$1,383,440
Unknown	0	\$0	0	\$0
White Oak River	75,766	\$136,788	51,460	\$112,345
Shallotte River Stump Sound Topsail Sound Unknown	20,532 233,494 243,198 0 75,766	\$117,536 \$1,075,561 \$1,142,278 \$0 \$136,788	25,979 206,843 338,108 0 51,460	\$148,62 \$950,21 \$1,383,44 \$

	•	, ,	5 (,
	2020)	2019	l
Waterbody	Pounds	Value	Pounds	Value
Albemarle Sound	5,799,695	\$7,672,656	9,682,655	\$9,836,271
Alligator River	1,020,152	\$1,318,213	1,895,039	\$1,624,454
Back Bay (VA)	32,568	\$53,216	20,154	\$23,838
Bay River	202,654	\$397,346	228,673	\$430,290
Bogue Sound	420,155	\$791,585	429,881	\$804,500
Cape Fear River	619,907	\$1,170,629	769,482	\$1,169,355
Chowan River	775,602	\$228,676	851,817	\$198,512
Core Sound	1,388,054	\$2,547,360	1,549,871	\$3,375,003
Croatan Sound	762,998	\$1,195,354	1,048,597	\$1,181,189
Currituck Sound	1,059,239	\$1,564,894	1,664,603	\$1,950,501
Inland Waterway ¹	-	-	-	-
Inland Waterway (Brunswick)	178,830	\$438,884	131,006	\$253,633
Inland Waterway (Onslow)	73,653	\$136,956	56,320	\$135,716
Lockwood's Folly River	27,153	\$108,373	42,114	\$192,696
Masonboro Sound	216,439	\$523,748	248,013	\$622,168
Neuse River	1,300,820	\$2,010,755	1,356,251	\$1,628,219
New River	454,427	\$1,167,843	550,344	\$1,374,121
Newport River	212,323	\$552,680	268,251	\$667,310
North River/Back Sound	146,275	\$497,400	141,075	\$494,901
Ocean 0-3 mi, N of Cape Hatteras	3,147,907	\$4,778,008	3,488,863	\$6,387,923
Ocean 0-3 mi, S of Cape Hatteras	5,723,311	\$10,874,004	6,531,858	\$11,959,144
Ocean >3 mi, N of Cape Hatteras	5,149,493	\$12,363,423	5,972,049	\$16,147,891
Ocean >3 mi, S of Cape Hatteras	2,121,627	\$5,476,131	2,862,410	\$7,180,706
Ocean less than 3 miles ²	-	-	-	-
Ocean more than 3 miles ²	-	-	-	-
Pamlico River	910,072	\$1,514,366	1,418,768	\$1,527,236
Pamlico Sound	9,083,179	\$15,705,638	9,062,680	\$12,860,321
Pasquotank River	188,262	\$312,948	173,304	\$210,546
Perquimans River	336,504	\$445,872	239,772	\$277,593
Pungo River	260,646	\$410,997	695,704	\$736,943
Roanoke River	***	***	***	***
Roanoke Sound	638,226	\$1,016,444	868,732	\$1,211,369
Shallotte River	29,747	\$125,631	41,077	\$193,872
Stump Sound	308,750	\$931,986	286,551	\$790,651
Topsail Sound	322,696	\$1,083,298	425,992	\$1,228,014
Unknown	0	\$0	0	\$0
White Oak River	68,138	\$115,009	98,438	\$167,990
*** Indiantes confidential data, confidential da	اسمامين مغما الممامات مسمين مع	hadiaa in a similan laas	4:	

Table II.10	Commercial seafood landings	(pounds and value)	by waterbody (continued).
-------------	-----------------------------	--------------------	---------------------------

	2018		2017	,
Waterbody	Pounds	Value	Pounds	Value
Albemarle Sound	9,029,616	\$10,233,036	9,062,066	\$11,022,889
Alligator River	1,085,380	\$880,030	1,486,736	\$979,546
Back Bay (VA)	***	***	***	***
Bay River	267,836	\$529,651	454,972	\$1,366,121
Bogue Sound	385,882	\$798,333	436,373	\$903,104
Cape Fear River	475,027	\$814,396	608,775	\$1,013,254
Chowan River	747,899	\$286,114	679,860	\$257,895
Core Sound	1,347,754	\$2,670,072	1,444,732	\$2,838,025
Croatan Sound	808,488	\$1,006,159	1,140,806	\$1,806,397
Currituck Sound	1,250,359	\$1,479,811	1,388,932	\$1,689,359
Inland Waterway ¹	-	-	-	-
Inland Waterway (Brunswick)	109,163	\$226,790	127,357	\$179,346
Inland Waterway (Onslow)	89,870	\$210,758	93,290	\$281,447
Lockwood's Folly River	22,585	\$115,536	50,445	\$233,505
Masonboro Sound	222,857	\$601,486	243,263	\$730,820
Neuse River	1,055,950	\$1,257,554	1,175,481	\$1,567,407
New River	492,098	\$1,361,714	587,568	\$1,807,639
Newport River	278,004	\$647,286	391,050	\$997,429
North River/Back Sound	147,244	\$471,819	189,887	\$620,042
Ocean 0-3 mi, N of Cape Hatteras	1,336,241	\$2,137,321	2,462,230	\$3,548,132
Ocean 0-3 mi, S of Cape Hatteras	4,134,842	\$4,901,021	6,108,344	\$10,390,463
Ocean >3 mi, N of Cape Hatteras	5,320,914	\$14,754,324	5,985,676	\$15,594,377
Ocean >3 mi, S of Cape Hatteras	2,689,386	\$6,718,816	2,609,752	\$6,758,172
Ocean less than 3 miles ²	-	-	-	-
Ocean more than 3 miles ²	-	-	-	-
Pamlico River	1,140,838	\$1,289,331	1,394,483	\$1,504,766
Pamlico Sound	11,399,952	\$20,655,483	13,878,065	\$25,936,014
Pasquotank River	176,053	\$197,473	223,713	\$252,401
Perquimans River	74,899	\$75,921	57,025	\$63,599
Pungo River	313,813	\$356,627	586,068	\$576,013
Roanoke River	***	***	65,071	\$21,031
Roanoke Sound	617,056	\$1,066,232	697,809	\$1,360,679
Shallotte River	40,091	\$182,816	58,971	\$248,387
Stump Sound	279,033	\$643,212	202,433	\$534,404
Topsail Sound	317,523	\$1,067,092	391,408	\$1,350,733
Unknown	0	\$0	0	\$0
White Oak River	109,368	\$207,436	141,917	\$261,612

*** Indicates confidential data; confidential data were added into waterbodies in a similar location.
 ¹The "Inland Waterway" code was split into subcategories in 2002.
 ²The "Ocean less than 3 miles" and the "Ocean more than 3 miles" codes were split into subcategories in 1995.

.

	•		2 (,
	201	6	2015	5
Waterbody	Pounds	Value	Pounds	Value
Albemarle Sound	10,287,764	\$10,919,824	14,989,588	\$16,240,842
Alligator River	2,622,753	\$1,422,002	3,427,902	\$2,294,308
Back Bay (VA)	***	***	29,872	\$38,246
Bay River	303,342	\$443,114	466,420	\$572,018
Bogue Sound	473,337	\$874,501	434,953	\$961,894
Cape Fear River	702,315	\$979,990	516,494	\$779,973
Chowan River	555,152	\$154,212	509,635	\$143,336
Core Sound	1,508,990	\$2,581,492	1,439,382	\$2,463,992
Croatan Sound	1,702,088	\$1,824,783	1,952,087	\$2,507,931
Currituck Sound	1,648,068	\$1,824,156	2,411,980	\$2,667,554
Inland Waterway ¹	-	-	***	***
Inland Waterway (Brunswick)	125,088	\$168,334	146,808	\$225,854
Inland Waterway (Onslow)	100,168	\$329,177	129,491	\$368,480
Lockwood's Folly River	41,722	\$151,497	29,448	\$166,640
Masonboro Sound	241,977	\$648,286	253,779	\$675,558
Neuse River	1,111,618	\$1,454,339	1,565,817	\$2,041,344
New River	666,815	\$2,122,434	779,208	\$3,537,919
Newport River	572,124	\$928,669	464,742	\$843,206
North River/Back Sound	345,889	\$687,054	225,489	\$653,910
Ocean 0-3 mi, N of Cape Hatteras	3,767,914	\$5,193,402	1,970,747	\$1,128,778
Ocean 0-3 mi, S of Cape Hatteras	6,614,541	\$9,947,644	6,884,753	\$5,386,297
Ocean >3 mi, N of Cape Hatteras	5,989,810	\$16,463,625	6,488,750	\$16,405,291
Ocean >3 mi, S of Cape Hatteras	2,798,792	\$6,996,882	2,976,374	\$6,685,521
Ocean less than 3 miles ²	-	-	-	-
Ocean more than 3 miles ²	-	-	-	-
Pamlico River	2,092,052	\$1,772,764	2,355,367	\$2,478,511
Pamlico Sound	13,423,850	\$22,509,344	12,460,340	\$20,857,340
Pasquotank River	170,371	\$161,732	637,170	\$592,281
Perquimans River	45,565	\$60,337	74,917	\$91,016
Pungo River	642,233	\$562,453	929,484	\$953,787
Roanoke River	***	***	***	***
Roanoke Sound	712,306	\$899,472	720,380	\$987,377
Shallotte River	54,512	\$194,810	34,308	\$179,390
Stump Sound	150,850	\$520,856	124,944	\$396,709
Topsail Sound	391,520	\$1,154,744	406,955	\$1,232,531
Unknown	0	\$0	0	\$0
White Oak River	132,259	\$220,064	132,016	\$208,154
*** Indiantan perfidential data, perfidential da	بمقصيب مقصا الممامات مسميين مغ	rhadiaa in a aimilar la		

Table II.10	Commercial seafood landings	(pounds and value)	by waterbody (continued).
-------------	-----------------------------	--------------------	---------------------------

	•		• •	2
	2014	۱	2013	}
Waterbody	Pounds	Value	Pounds	Value
Albemarle Sound	14,335,993	\$18,202,253	12,715,078	\$17,915,036
Alligator River	2,475,951	\$2,472,231	2,442,862	\$2,791,445
Back Bay (VA)	***	***	1,532	\$2,883
Bay River	294,060	\$456,836	217,936	\$440,162
Bogue Sound	389,075	\$680,703	477,228	\$795,707
Cape Fear River	572,411	\$881,717	621,396	\$958,322
Chowan River	366,593	\$121,452	308,746	\$68,945
Core Sound	1,657,658	\$2,491,940	1,790,121	\$2,620,075
Croatan Sound	1,387,208	\$1,914,932	1,318,285	\$1,907,454
Currituck Sound	2,518,930	\$3,492,584	2,051,884	\$2,907,673
Inland Waterway ¹	-	-	-	-
Inland Waterway (Brunswick)	130,307	\$196,733	136,726	\$187,537
Inland Waterway (Onslow)	78,266	\$238,906	172,172	\$398,691
Lockwood's Folly River	35,343	\$191,488	45,556	\$195,752
Masonboro Sound	248,795	\$615,414	242,514	\$508,240
Neuse River	979,275	\$1,496,322	821,502	\$1,313,953
New River	761,236	\$2,677,185	667,637	\$2,171,784
Newport River	339,869	\$699,964	314,102	\$691,849
North River/Back Sound	95,274	\$280,546	152,872	\$333,654
Ocean 0-3 mi, N of Cape Hatteras	2,196,324	\$878,723	2,593,167	\$1,595,522
Ocean 0-3 mi, S of Cape Hatteras	7,661,910	\$5,162,431	4,815,916	\$4,091,941
Ocean >3 mi, N of Cape Hatteras	8,838,601	\$16,384,854	3,678,773	\$7,369,773
Ocean >3 mi, S of Cape Hatteras	4,282,565	\$8,425,107	3,196,840	\$7,540,338
Ocean less than 3 miles ²	-	-	-	-
Ocean more than 3 miles ²	-	-	-	-
Pamlico River	1,377,243	\$1,844,851	892,958	\$1,349,583
Pamlico Sound	8,330,003	\$19,690,229	8,780,756	\$17,596,728
Pasquotank River	982,567	\$1,287,677	***	***
Perquimans River	96,848	\$133,608	133,325	\$188,991
Pungo River	325,431	\$465,543	175,012	\$294,041
Roanoke River	***	***	3,910	\$1,017
Roanoke Sound	474,601	\$775,391	530,141	\$797,554
Shallotte River	36,323	\$160,277	49,580	\$163,019
Stump Sound	142,089	\$413,707	197,641	\$492,982
Topsail Sound	451,785	\$1,200,084	525,724	\$1,267,085
Unknown	0	\$0	0	\$0
White Oak River	112,878	\$176,589	155,410	\$231,445
*** Indiantan confidential data, confidential da	to wara added into water	adiaa in a aimilar laa	ation	

	0 (1	, ,	2 (,
	2012	2	2011	
Waterbody	Pounds	Value	Pounds	Value
Albemarle Sound	14,106,473	\$13,168,414	13,466,983	\$9,594,666
Alligator River	1,832,685	\$1,047,229	1,541,992	\$703,731
Back Bay (VA)	23,530	\$25,214	***	***
Bay River	278,703	\$356,386	293,296	\$283,662
Bogue Sound	431,221	\$599,938	444,230	\$659,602
Cape Fear River	867,234	\$984,753	854,370	\$867,144
Chowan River	382,257	\$165,261	324,824	\$168,359
Core Sound	1,592,124	\$2,015,954	1,441,768	\$1,535,892
Croatan Sound	1,231,214	\$1,343,309	1,804,919	\$1,323,578
Currituck Sound	2,356,125	\$2,393,042	2,068,593	\$1,662,090
Inland Waterway ¹	-	-	-	-
Inland Waterway (Brunswick)	189,277	\$161,668	171,695	\$173,593
Inland Waterway (Onslow)	126,596	\$268,871	111,002	\$269,837
Lockwood's Folly River	28,595	\$110,278	37,019	\$120,481
Masonboro Sound	215,914	\$423,375	233,386	\$421,948
Neuse River	1,156,315	\$1,226,789	1,446,384	\$1,397,252
New River	804,303	\$1,996,329	583,055	\$1,319,652
Newport River	437,481	\$717,559	219,434	\$490,024
North River/Back Sound	116,078	\$290,738	69,208	\$229,663
Ocean 0-3 mi, N of Cape Hatteras	2,081,880	\$1,178,515	2,303,911	\$1,786,798
Ocean 0-3 mi, S of Cape Hatteras	5,362,153	\$4,601,443	6,493,380	\$4,533,668
Ocean >3 mi, N of Cape Hatteras	5,332,447	\$10,578,698	10,288,574	\$12,411,552
Ocean >3 mi, S of Cape Hatteras	3,468,966	\$8,609,261	5,383,159	\$8,712,385
Ocean less than 3 miles ²	-	-	-	-
Ocean more than 3 miles ²	-	-	-	-
Pamlico River	1,753,483	\$1,396,343	3,030,220	\$2,098,074
Pamlico Sound	10,368,908	\$15,739,384	12,016,080	\$16,777,341
Pasquotank River	***	***	***	***
Perquimans River	194,882	\$239,836	27,694	\$26,140
Pungo River	424,889	\$368,226	947,047	\$685,840
Roanoke River	***	***	24,956	\$4,518
Roanoke Sound	633,642	\$675,480	1,117,713	\$1,139,665
Shallotte River	39,174	\$163,948	49,767	\$169,472
Stump Sound	166,674	\$437,368	140,242	\$485,872
Topsail Sound	442,595	\$956,723	468,326	\$952,559
Unknown	0	\$0	0	\$0
White Oak River	245,115	\$330,762	98,788	\$178,950
*** Indicator confidential data, confidential da	to ware added into water	adiaa in a aimilar laa	otion	

	•	, ,	2 (,
	2010		2009)
Waterbody	Pounds	Value	Pounds	Value
Albemarle Sound	14,941,212	\$12,983,168	16,719,589	\$16,478,966
Alligator River	1,242,487	\$878,632	1,669,906	\$1,101,268
Back Bay (VA)	***	***	***	***
Bay River	364,484	\$427,704	235,350	\$265,442
Bogue Sound	395,484	\$598,119	317,128	\$440,890
Cape Fear River	715,894	\$814,939	763,611	\$782,067
Chowan River	178,205	\$94,876	184,709	\$75,314
Core Sound	1,522,879	\$1,741,957	1,733,874	\$1,792,439
Croatan Sound	1,771,865	\$1,674,009	1,941,498	\$1,877,281
Currituck Sound	2,656,585	\$2,606,354	3,699,326	\$4,042,211
Inland Waterway ¹	-	-	-	-
Inland Waterway (Brunswick)	184,908	\$231,711	196,175	\$178,316
Inland Waterway (Onslow)	121,181	\$346,321	163,549	\$266,432
Lockwood's Folly River	55,892	\$166,578	65,906	\$229,232
Masonboro Sound	282,066	\$406,553	234,640	\$318,025
Neuse River	1,237,426	\$1,317,908	1,120,154	\$1,147,077
New River	657,023	\$1,732,694	493,198	\$1,224,323
Newport River	325,779	\$633,937	263,818	\$486,877
North River/Back Sound	125,321	\$309,089	159,122	\$351,678
Ocean 0-3 mi, N of Cape Hatteras	2,952,379	\$1,950,839	3,089,143	\$1,614,479
Ocean 0-3 mi, S of Cape Hatteras	5,342,453	\$4,233,083	3,714,452	\$3,319,862
Ocean >3 mi, N of Cape Hatteras	13,751,158	\$15,018,790	13,963,594	\$15,089,277
Ocean >3 mi, S of Cape Hatteras	4,262,679	\$7,198,619	4,020,245	\$8,887,217
Ocean less than 3 miles ²	-	-	-	-
Ocean more than 3 miles ²	-	-	-	-
Pamlico River	3,176,652	\$2,552,359	1,460,951	\$1,367,584
Pamlico Sound	12,758,561	\$18,261,789	10,239,912	\$12,761,634
Pasquotank River	2,338	\$2,713	5,580	\$5,380
Perquimans River	67,836	\$77,053	88,535	\$96,630
Pungo River	994,973	\$829,521	547,133	\$444,044
Roanoke River	***	***	6,460	\$1,595
Roanoke Sound	1,163,298	\$1,117,605	1,089,977	\$1,098,399
Shallotte River	70,131	\$260,678	46,664	\$176,299
Stump Sound	450.000	\$426.010	163,953	\$310,294
	158,393	\$426,910	100,000	¢0.0, _ 0.
Topsail Sound	158,393 421,400	\$420,910 \$817,697	419,331	\$645,551
Topsail Sound Unknown				

	•		•	
	200	8	2007	7
Waterbody	Pounds	Value	Pounds	Value
Albemarle Sound	19,605,422	\$17,582,558	12,669,224	\$13,371,657
Alligator River	1,235,342	\$884,506	786,847	\$525,314
Back Bay (VA)	0	\$0	0	\$0
Bay River	203,031	\$201,518	175,847	\$194,415
Bogue Sound	392,789	\$564,746	327,161	\$633,426
Cape Fear River	848,503	\$762,356	683,162	\$778,928
Chowan River	215,073	\$107,467	194,805	\$99,139
Core Sound	2,032,384	\$2,521,859	1,937,891	\$1,984,739
Croatan Sound	1,607,654	\$1,657,622	1,140,676	\$1,377,952
Currituck Sound	2,783,837	\$2,691,316	1,869,433	\$2,123,414
Inland Waterway ¹	-	-	***	***
Inland Waterway (Brunswick)	123,889	\$171,010	92,226	\$115,553
Inland Waterway (Onslow)	125,875	\$284,412	181,081	\$270,244
Lockwood's Folly River	85,492	\$233,697	111,478	\$289,935
Masonboro Sound	255,048	\$348,221	199,023	\$338,862
Neuse River	1,528,616	\$1,720,789	1,585,389	\$1,411,439
New River	584,663	\$1,612,500	639,647	\$1,697,757
Newport River	300,409	\$566,949	364,855	\$590,877
North River/Back Sound	246,075	\$438,620	327,677	\$725,705
Ocean 0-3 mi, N of Cape Hatteras	1,533,150	\$1,539,660	2,102,282	\$1,956,522
Ocean 0-3 mi, S of Cape Hatteras	4,063,220	\$6,123,599	3,834,859	\$4,946,741
Ocean >3 mi, N of Cape Hatteras	11,788,002	\$13,882,784	14,325,247	\$16,872,416
Ocean >3 mi, S of Cape Hatteras	4,160,064	\$9,524,609	3,888,930	\$8,755,999
Ocean less than 3 miles ²	-	-	-	-
Ocean more than 3 miles ²	-	-	-	-
Pamlico River	1,877,677	\$1,578,997	2,172,986	\$1,852,910
Pamlico Sound	12,578,563	\$18,309,307	10,883,736	\$17,671,987
Pasquotank River	1,131	\$1,038	***	***
Perquimans River	83,105	\$108,274	49,755	\$60,995
Pungo River	671,525	\$539,567	609,797	\$610,382
Roanoke River	6,852	\$2,457	9,169	\$4,249
Roanoke Sound	1,556,539	\$1,449,825	984,402	\$1,433,223
Shallotte River	58,384	\$214,646	70,934	\$272,163
Stump Sound	144,139	\$357,108	149,503	\$381,297
Topsail Sound	368,193	\$639,744	376,589	\$713,222
Unknown	0	\$0	0	\$0
White Oak River	135,582	\$187,937	130,367	\$222,078
والمالية بالإستاد والمتعاد المتعاد والمتعاد والمتعاد والمتعاد والمتعاد والمتعاد والمتعاد والمتعاد والمتعاد		ale a distant de la construction de		

	•	, ,	2 (,
	2006	;	2005	
Waterbody	Pounds	Value	Pounds	Value
Albemarle Sound	13,577,748	\$10,152,851	10,376,302	\$8,461,824
Alligator River	407,933	\$268,389	392,728	\$221,270
Back Bay (VA)	0	\$0	***	***
Bay River	207,657	\$174,905	391,827	\$314,531
Bogue Sound	421,235	\$616,512	305,342	\$431,061
Cape Fear River	704,368	\$603,386	645,089	\$646,786
Chowan River	278,013	\$147,034	376,911	\$146,167
Core Sound	2,177,932	\$2,292,876	2,282,125	\$2,218,101
Croatan Sound	1,246,743	\$1,136,056	1,233,571	\$1,493,918
Currituck Sound	1,296,427	\$1,063,717	1,008,817	\$971,865
Inland Waterway ¹	***	***	46,358	\$40,014
Inland Waterway (Brunswick)	179,026	\$103,549	177,303	\$103,498
Inland Waterway (Onslow)	170,101	\$242,080	152,927	\$334,441
Lockwood's Folly River	72,152	\$174,152	49,351	\$124,068
Masonboro Sound	305,626	\$385,395	321,115	\$419,561
Neuse River	2,324,185	\$1,680,262	2,651,546	\$2,067,996
New River	709,626	\$1,764,984	559,847	\$1,702,190
Newport River	388,969	\$527,278	441,531	\$600,744
North River/Back Sound	452,401	\$769,817	325,835	\$497,291
Ocean 0-3 mi, N of Cape Hatteras	1,510,373	\$1,142,752	2,400,159	\$1,701,726
Ocean 0-3 mi, S of Cape Hatteras	4,136,110	\$4,983,815	15,272,936	\$4,723,825
Ocean >3 mi, N of Cape Hatteras	20,236,559	\$18,990,454	20,218,869	\$15,979,744
Ocean >3 mi, S of Cape Hatteras	4,223,991	\$8,106,139	4,796,010	\$7,957,275
Ocean less than 3 miles ²	***	***	***	***
Ocean more than 3 miles ²	-	-	-	-
Pamlico River	2,928,302	\$1,876,123	3,780,325	\$2,703,958
Pamlico Sound	7,585,561	\$9,425,298	8,041,395	\$7,182,705
Pasquotank River	19,446	\$7,306	7,389	\$3,921
Perquimans River	47,217	\$54,335	28,419	\$20,964
Pungo River	1,346,319	\$833,798	1,207,390	\$878,146
Roanoke River	36,508	\$14,835	68,757	\$19,139
Roanoke Sound	1,001,534	\$1,153,761	1,253,545	\$1,722,186
Shallotte River	78,726	\$276,194	88,866	\$197,060
	10,120			
Stump Sound	171,757	\$360,447	191,546	\$332,629
		\$360,447 \$576,144	191,546 380,946	
Stump Sound	171,757			\$332,629 \$470,573 \$0

	•		•	2
	2004	L .	2003	}
Waterbody	Pounds	Value	Pounds	Value
Albemarle Sound	11,968,528	\$9,478,785	15,526,432	\$14,057,913
Alligator River	399,222	\$204,842	2,557,112	\$2,135,054
Back Bay (VA)	***	***	0	\$0
Bay River	466,601	\$293,657	585,136	\$463,283
Bogue Sound	372,695	\$538,640	563,219	\$759,086
Cape Fear River	667,703	\$735,586	678,973	\$991,958
Chowan River	282,905	\$75,760	365,153	\$107,848
Core Sound	3,001,105	\$2,699,007	3,752,490	\$3,749,556
Croatan Sound	1,547,653	\$1,554,046	1,382,853	\$1,122,777
Currituck Sound	2,236,569	\$1,777,509	2,546,110	\$2,786,796
Inland Waterway ¹	136,384	\$81,597	251,218	\$246,293
Inland Waterway (Brunswick)	82,176	\$87,078	66,054	\$79,496
Inland Waterway (Onslow)	190,770	\$347,274	201,611	\$335,066
Lockwood's Folly River	54,184	\$159,360	82,637	\$179,738
Masonboro Sound	256,667	\$395,680	281,947	\$433,689
Neuse River	2,820,175	\$2,092,553	2,589,531	\$2,239,599
New River	839,819	\$1,979,599	947,180	\$2,237,220
Newport River	519,249	\$725,513	514,305	\$717,786
North River/Back Sound	444,087	\$556,924	283,176	\$425,255
Ocean 0-3 mi, N of Cape Hatteras	3,134,026	\$1,749,904	3,066,012	\$1,702,525
Ocean 0-3 mi, S of Cape Hatteras	54,788,460	\$9,342,036	51,679,213	\$8,648,047
Ocean >3 mi, N of Cape Hatteras	22,852,234	\$16,437,528	20,485,865	\$12,165,274
Ocean >3 mi, S of Cape Hatteras	5,350,081	\$9,088,551	5,696,322	\$8,079,943
Ocean less than 3 miles ²	7,073	\$3,541	9,088	\$5,367
Ocean more than 3 miles ²	***	***	-	-
Pamlico River	4,245,404	\$2,622,774	3,942,953	\$3,218,851
Pamlico Sound	13,711,606	\$12,784,634	16,222,334	\$14,577,561
Pasquotank River	4,040	\$6,397	19,696	\$20,864
Perquimans River	46,764	\$30,797	93,443	\$62,440
Pungo River	1,466,963	\$991,319	1,556,236	\$1,351,676
Roanoke River	29,964	\$10,438	***	***
Roanoke Sound	1,314,851	\$1,542,612	2,574,383	\$2,735,366
Shallotte River	94,154	\$229,380	86,452	\$268,104
Stump Sound				
Sturnp Sound	188,823	\$351,533	199,350	\$313,749
Topsail Sound	188,823 349,445	\$351,533 \$453,449	327,987	\$491,502

	•			
	2002	2	2001	
Waterbody	Pounds	Value	Pounds	Value
Albemarle Sound	18,331,796	\$16,774,714	12,774,873	\$13,357,546
Alligator River	2,290,476	\$1,663,670	1,078,472	\$937,893
Back Bay (VA)	0	\$0	0	\$0
Bay River	531,539	\$421,617	618,357	\$558,340
Bogue Sound	415,061	\$562,475	536,963	\$676,811
Cape Fear River	850,752	\$1,097,499	680,259	\$816,647
Chowan River	522,292	\$152,248	657,997	\$183,890
Core Sound	3,797,000	\$3,271,306	4,284,823	\$3,964,640
Croatan Sound	1,672,407	\$1,369,485	1,587,120	\$1,696,795
Currituck Sound	2,870,616	\$3,163,759	1,658,571	\$1,606,122
Inland Waterway ¹	465,633	\$539,780	604,043	\$806,774
Inland Waterway (Brunswick)	2,950	\$8,717	-	-
Inland Waterway (Onslow)	24,064	\$65,086	-	-
Lockwood's Folly River	47,463	\$162,604	76,107	\$280,474
Masonboro Sound	253,767	\$372,700	268,930	\$484,033
Neuse River	2,431,813	\$2,108,594	2,120,993	\$1,964,608
New River	1,176,574	\$2,542,157	987,969	\$2,115,963
Newport River	691,944	\$861,309	571,769	\$1,073,764
North River/Back Sound	265,622	\$354,453	154,630	\$299,493
Ocean 0-3 mi, N of Cape Hatteras	4,730,797	\$2,775,323	14,043,109	\$2,903,581
Ocean 0-3 mi, S of Cape Hatteras	71,816,068	\$9,856,378	50,278,823	\$8,418,186
Ocean >3 mi, N of Cape Hatteras	17,011,029	\$12,123,569	15,724,074	\$11,414,136
Ocean >3 mi, S of Cape Hatteras	6,011,076	\$7,136,461	5,767,386	\$7,576,956
Ocean less than 3 miles ²	***	***	***	***
Ocean more than 3 miles ²	-	-	-	-
Pamlico River	3,530,263	\$2,868,451	2,566,846	\$2,423,558
Pamlico Sound	15,759,403	\$19,285,081	15,459,451	\$18,246,690
Pasquotank River	78,558	\$71,586	114,918	\$121,785
Perquimans River	71,694	\$57,341	47,189	\$37,000
Pungo River	1,581,145	\$1,224,411	1,029,743	\$986,481
Roanoke River	36,472	\$7,567	58,335	\$15,052
Roanoke Sound	2,010,398	\$2,287,732	2,417,605	\$3,017,144
Shallotte River	88,031	\$260,181	132,234	\$458,901
	00,031	φ=σσ,.σ.		
Stump Sound	201,655	\$372,673	196,395	\$455,131
Stump Sound Topsail Sound				\$455,131 \$607,285
	201,655	\$372,673	196,395	

*** Indicates confidential data; confidential data were added into waterbodies in a similar location.
 ¹The "Inland Waterway" code was split into subcategories in 2002.
 ²The ocean codes were split into subcategories in 1995.

	•	, ,	5 (,
	2000		1999	1
Waterbody	Pounds	Value	Pounds	Value
Albemarle Sound	15,526,073	\$15,314,006	14,898,025	\$11,070,002
Alligator River	1,654,134	\$1,422,611	1,387,040	\$919,944
Back Bay (VA)	0	\$0	0	\$0
Bay River	1,307,052	\$1,157,302	1,691,651	\$1,180,419
Bogue Sound	639,109	\$807,823	428,981	\$599,088
Cape Fear River	728,472	\$785,207	745,639	\$686,067
Chowan River	976,928	\$287,429	895,224	\$322,352
Core Sound	4,356,667	\$3,957,937	5,138,589	\$4,524,469
Croatan Sound	1,372,071	\$1,391,640	2,489,096	\$1,793,268
Currituck Sound	2,122,696	\$2,112,071	2,042,858	\$1,420,294
Inland Waterway ¹	687,121	\$902,975	512,513	\$566,955
Inland Waterway (Brunswick)	-	-	-	-
Inland Waterway (Onslow)	-	-	-	-
Lockwood's Folly River	47,924	\$225,923	29,494	\$116,630
Masonboro Sound	249,225	\$421,300	214,652	\$346,269
Neuse River	2,931,481	\$2,812,592	4,919,424	\$3,857,118
New River	1,411,279	\$3,473,060	989,660	\$2,117,241
Newport River	615,141	\$935,662	831,463	\$1,212,274
North River/Back Sound	276,180	\$458,198	253,690	\$400,842
Ocean 0-3 mi, N of Cape Hatteras	6,111,924	\$3,346,028	6,993,219	\$3,498,628
Ocean 0-3 mi, S of Cape Hatteras	59,477,335	\$9,034,890	7,291,415	\$8,733,039
Ocean >3 mi, N of Cape Hatteras	17,091,931	\$12,043,215	13,748,558	\$9,061,129
Ocean >3 mi, S of Cape Hatteras	7,159,261	\$8,737,703	6,411,322	\$7,699,585
Ocean less than 3 miles ³	16,994	\$10,882	40,758,873	\$2,951,627
Ocean more than 3 miles ³	-	-	792,853	\$818,922
Pamlico River	4,216,761	\$3,622,093	8,070,567	\$5,142,271
Pamlico Sound	20,589,444	\$29,240,923	27,214,741	\$25,712,542
Pasquotank River	36,631	\$32,193	99,852	\$88,416
Perquimans River	36,640	\$25,332	32,603	\$24,390
Pungo River	2,335,241	\$2,063,842	2,199,973	\$1,401,375
Roanoke River	49,701	\$14,850	13,731	\$4,091
Roanoke Sound	1,322,093	\$1,928,152	1,650,607	\$1,724,690
Shallotte River	89,235	\$369,459	73,698	\$292,726
Stump Sound	208,599	\$351,605	255,304	\$432,380
Topsail Sound	307,349	\$640,858	369,453	\$553,626
Unknown	0	\$0	0	\$0
				1 -

Value \$12,711,358 \$1,067,348 \$0 \$2,226,545 \$639,523 \$783,525 \$285,650 \$4,765,799 \$2,431,922 \$2,230,285 \$528,648 ****	1997 Pounds 10,429,327 744,434 0 4,114,309 481,734 824,210 696,703 7,015,344 2,174,611 2,389,693 565,185	\$0 \$2,647,539 \$655,934 \$899,686 \$229,422 \$5,694,038 \$2,185,260 \$1,907,186
\$12,711,358 \$1,067,348 \$0 \$2,226,545 \$639,523 \$783,525 \$285,650 \$4,765,799 \$2,431,922 \$2,230,285 \$528,648 ****	10,429,327 744,434 0 4,114,309 481,734 824,210 696,703 7,015,344 2,174,611 2,389,693	\$8,883,162 \$457,985 \$0 \$2,647,539 \$655,934 \$899,686 \$229,422 \$5,694,038 \$2,185,260 \$1,907,186
\$1,067,348 \$0 \$2,226,545 \$639,523 \$783,525 \$285,650 \$4,765,799 \$2,431,922 \$2,230,285 \$528,648 ****	744,434 0 4,114,309 481,734 824,210 696,703 7,015,344 2,174,611 2,389,693	\$457,985 \$0 \$2,647,539 \$655,934 \$899,686 \$229,422 \$5,694,038 \$2,185,260 \$1,907,186
\$0 \$2,226,545 \$639,523 \$783,525 \$285,650 \$4,765,799 \$2,431,922 \$2,230,285 \$528,648 ***	0 4,114,309 481,734 824,210 696,703 7,015,344 2,174,611 2,389,693	\$0 \$2,647,539 \$655,934 \$899,686 \$229,422 \$5,694,038 \$2,185,260 \$1,907,186
\$2,226,545 \$639,523 \$783,525 \$285,650 \$4,765,799 \$2,431,922 \$2,230,285 \$528,648 ***	4,114,309 481,734 824,210 696,703 7,015,344 2,174,611 2,389,693	\$2,647,539 \$655,934 \$899,686 \$229,422 \$5,694,038 \$2,185,260 \$1,907,186
\$639,523 \$783,525 \$285,650 \$4,765,799 \$2,431,922 \$2,230,285 \$528,648 ***	481,734 824,210 696,703 7,015,344 2,174,611 2,389,693	\$655,934 \$899,686 \$229,422 \$5,694,038 \$2,185,260 \$1,907,186
\$783,525 \$285,650 \$4,765,799 \$2,431,922 \$2,230,285 \$528,648 ***	824,210 696,703 7,015,344 2,174,611 2,389,693	\$899,686 \$229,422 \$5,694,038 \$2,185,260 \$1,907,186
\$285,650 \$4,765,799 \$2,431,922 \$2,230,285 \$528,648 ***	696,703 7,015,344 2,174,611 2,389,693	\$229,422 \$5,694,038 \$2,185,260 \$1,907,186
\$4,765,799 \$2,431,922 \$2,230,285 \$528,648 ***	7,015,344 2,174,611 2,389,693	\$5,694,038 \$2,185,260 \$1,907,186
\$2,431,922 \$2,230,285 \$528,648 *** -	2,174,611 2,389,693	\$2,185,260 \$1,907,186
\$2,230,285 \$528,648 *** -	2,389,693	\$2,185,260 \$1,907,186 \$722,484
\$528,648 *** -		
*** -	565,185 -	\$722,484
-	-	
- ¢152.950		-
¢150.050	-	-
\$152,850	84,424	\$322,580
\$445,867	230,861	\$416,274
\$3,629,866	5,244,809	\$3,995,716
\$2,604,842	937,597	\$2,462,622
\$986,170	797,742	\$1,331,681
\$394,104	208,761	\$418,286
\$3,190,892	6,878,600	\$2,418,546
\$7,213,306	46,655,455	\$9,256,409
\$6,707,721	11,864,692	\$6,783,544
\$8,730,738	7,372,893	\$7,155,618
\$5,124,988	71,094,261	\$8,154,167
\$2,237,926	5,932,535	\$4,170,022
\$5,368,222	8,306,215	\$5,432,996
\$21,652,685	28,416,228	\$26,888,877
\$51,827	79,593	\$52,262
\$27,218	46,697	\$30,299
\$1,372,552	2,615,848	\$1,754,997
\$15,160	85,827	\$26,060
\$1,854,894	1,490,143	\$2,001,626
\$347,208	120,255	\$520,645
\$419,497	247,162	\$412,984
\$498,567	240,912	\$396,923
\$3,494	19,336	\$14,631
\$317,336	158,933	\$287,646
	\$986,170 \$394,104 \$3,190,892 \$7,213,306 \$6,707,721 \$8,730,738 \$5,124,988 \$2,237,926 \$5,368,222 \$5,368,222 \$5,368,222 \$21,652,685 \$51,827 \$27,218 \$1,372,552 \$15,160 \$1,854,894 \$347,208 \$419,497 \$498,567 \$3,494	\$986,170 797,742 \$394,104 208,761 \$3,190,892 6,878,600 \$7,213,306 46,655,455 \$6,707,721 11,864,692 \$8,730,738 7,372,893 \$5,124,988 71,094,261 \$2,237,926 5,932,535 \$5,368,222 8,306,215 \$21,652,685 28,416,228 \$51,827 79,593 \$27,218 46,697 \$1,372,552 2,615,848 \$15,160 85,827 \$1,854,894 1,490,143 \$347,208 120,255 \$419,497 247,162 \$498,567 240,912 \$3,494 19,336

Value Poun 35,358 17,131,8 49,730 1,612,8 \$0 30,859 30,859 1,952,8 98,829 651,3 12,395 956,3 34,489 673,0 25,092 7,002,1 98,638 2,420,8 30,389 3,712,9 41,058 845,1	337 \$15,052,494 311 \$1,298,94 0 \$ 398 \$1,391,744 335 \$804,255 371 \$1,123,074 3015 \$175,014 165 \$6,388,011 350 \$2,378,974 365 \$2,669,600
35,358 17,131,8 49,730 1,612,8 \$0 1 30,859 1,952,8 98,829 651,3 12,395 956,3 34,489 673,0 25,092 7,002,1 98,638 2,420,8 30,389 3,712,9	337 \$15,052,494 311 \$1,298,94 0 \$ 398 \$1,391,744 335 \$804,255 371 \$1,123,074 3015 \$175,014 165 \$6,388,011 350 \$2,378,974 365 \$2,669,600
49,730 1,612,8 \$0 1,952,8 30,859 1,952,8 98,829 651,3 12,395 956,3 34,489 673,0 25,092 7,002,1 98,638 2,420,8 30,389 3,712,9	311 \$1,298,94 0 \$ 398 \$1,391,74 335 \$804,25 371 \$1,123,07 015 \$175,01 165 \$6,388,01 350 \$2,378,97 965 \$2,669,60
\$0 30,859 1,952,8 98,829 651,3 12,395 956,3 34,489 673,0 25,092 7,002,1 98,638 2,420,8 30,389 3,712,9	0 \$ 398 \$1,391,74 335 \$804,25 371 \$1,123,07 015 \$175,01 165 \$6,388,01 350 \$2,378,97 965 \$2,669,60
30,859 1,952,8 98,829 651,3 12,395 956,3 34,489 673,0 25,092 7,002,1 98,638 2,420,8 30,389 3,712,9	398 \$1,391,74 335 \$804,25 371 \$1,123,07 015 \$175,01 165 \$6,388,01 350 \$2,378,97 965 \$2,669,60
98,829 651,3 12,395 956,3 34,489 673,0 25,092 7,002,1 98,638 2,420,8 30,389 3,712,9	335 \$804,25 371 \$1,123,07 015 \$175,01 165 \$6,388,01 350 \$2,378,97 965 \$2,669,60
12,395 956,3 34,489 673,0 25,092 7,002,1 98,638 2,420,8 30,389 3,712,9	371 \$1,123,074 015 \$175,014 165 \$6,388,014 350 \$2,378,974 965 \$2,669,604
34,489673,025,0927,002,198,6382,420,830,3893,712,9	015 \$175,014 165 \$6,388,012 350 \$2,378,974 965 \$2,669,604
25,0927,002,198,6382,420,830,3893,712,9	165 \$6,388,01 350 \$2,378,97 965 \$2,669,60
98,6382,420,830,3893,712,9	350 \$2,378,970 965 \$2,669,600
30,389 3,712,9	965 \$2,669,60
11,058 845,1 -	150 \$1,068,40
-	
	-
-	-
12,909 115,1	166 \$333,70
31,637 323,8	352 \$463,91 ⁴
43,256 3,334,3	308 \$2,897,22
56,896 1,147,0	\$2,039,51
18,084 709,0	066 \$1,054,04
79,806 368,6	509 \$806,19
37,449 1,180,1	174 \$856,32
70,868 1,385,3	347 \$1,427,83
02,934 2,324,2	224 \$2,797,88
26,165 157,4	170 \$196,28
46,271 75,236,6	677 \$11,514,69 ⁴
04,523 24,847,0	98 \$22,172,86
97,194 6,155,1	195 \$4,968,69
10,141 18,383,9	940 \$21,749,18
25,649 220,1	100 \$176,96
30,649 87,6	523 \$61,61
54,359 561,8	342 \$425,99
17,404 30,1	181 \$5,31
91,891 1,234,2	279 \$1,272,25
37,139 94,5	554 \$376,90
18,517 251,5	563 \$332,45
	431 \$558,09
93,093 335,4	066 \$131,54
	911 \$397,91
	46,271 75,236,6 04,523 24,847,0 97,194 6,155,1 10,141 18,383,9 25,649 220,1 30,649 87,6 54,359 561,8 17,404 30,1 91,891 1,234,2 37,139 94,5 18,517 251,5 93,093 335,4

*** Indicates confidential data; confidential data were added into waterbodies in a similar location.
 ¹The "Inland Waterway" code was split into subcategories in 2002.
 ²The "Ocean less than 3 miles" and the "Ocean more than 3 miles" codes were split into subcategories in 1995. Landings in the ocean that are recorded split out in 1994 are due to later edits to the more specific codes.

	1994			
Waterbody	Pounds	Value		
Albemarle Sound	14,000,598	\$9,263,458		
Alligator River	1,479,920	\$767,862		
Back Bay (VA)	0	\$0		
Bay River	2,256,348	\$1,224,308		
Bogue Sound	537,109	\$549,053		
Cape Fear River	1,086,370	\$1,105,180		
Chowan River	1,021,070	\$213,181		
Core Sound	9,683,608	\$5,756,972		
Croatan Sound	2,462,118	\$1,988,676		
Currituck Sound	2,568,874	\$1,381,917		
Inland Waterway ¹	640,429	\$679,873		
Inland Waterway (Brunswick)	-	-		
Inland Waterway (Onslow)	-	-		
Lockwood's Folly River	75,003	\$215,670		
Masonboro Sound	270,376	\$319,579		
Neuse River	4,194,582	\$2,829,539		
New River	747,669	\$1,322,426		
Newport River	662,247	\$828,998		
North River/Back Sound	326,588	\$573,770		
Ocean 0-3 mi, N of Cape Hatteras	***	***		
Ocean 0-3 mi, S of Cape Hatteras	10,729	\$4,052		
Ocean >3 mi, N of Cape Hatteras	***	***		
Ocean >3 mi, S of Cape Hatteras	4,929	\$5,286		
Ocean less than 3 miles ²	88,257,283	\$10,409,435		
Ocean more than 3 miles ²	26,013,967	\$19,891,124		
Pamlico River	8,091,184	\$4,763,993		
Pamlico Sound	25,968,194	\$24,222,295		
Pasquotank River	303,570	\$164,161		
Perquimans River	108,420	\$63,936		
Pungo River	0	\$0		
Roanoke River	71,596	\$17,630		
Roanoke Sound	1,158,033	\$1,198,180		
Shallotte River	117,408	\$408,238		
Stump Sound	156,769	\$184,319		
Topsail Sound	283,666	\$372,569		
Unknown	95,285	\$165,019		
White Oak River	258,382	\$379,794		

*** Indicates confidential data; confidential data were added into waterbodies in a similar location.
 ¹The "Inland Waterway" code was split into subcategories in 2002.
 ²The "Ocean less than 3 miles" and the "Ocean more than 3 miles" codes were split into subcategories in 1995. Landings in the ocean that are recorded split out in 1994 are due to later edits to the more specific codes.

	202	2	202	1	202	0
Fishery	Trips	Pounds	Trips	Pounds	Trips	Pounds
Estuarine Gillnet	19,773	6,364,278	20,523	6,056,786	19,723	5,245,353
Flounder Pound Net	548	339,523	552	391,355	902	396,806
Long Haul Seine	113	98,448	105	81,086	267	124,367
Ocean Gillnet	3,983	4,012,340	4,358	4,589,377	4,176	5,223,262
Ocean Trawl	69	1,426,427	99	1,678,613	93	1,353,654
Sciaenid Pound Net	297	111,249	356	108,162	439	172,099
Others	62,638	22,700,300	67,564	29,465,936	67,809	30,463,962
	2019	9	201	8	201	7
Fishery	Trips	Pounds	Trips	Pounds	Trips	Pounds
Estuarine Gillnet	19,390	4,829,329	20,028	4,273,420	24,876	4,937,848
Flounder Pound Net	910	495,693	1,566	682,545	1,717	885,914
Long Haul Seine	96	133,981	39	13,690	66	26,291
Ocean Gillnet	3,817	5,315,680	3,537	5,434,083	4,204	5,173,931
Ocean Trawl	188	2,491,667	212	2,135,443	209	2,358,838
Sciaenid Pound Net	264	110,949	324	78,088	459	136,441
Others	76,274	39,723,042	75,377	33,148,752	95,799	40,905,296
	2016		2015		2014	
Fishery	Trips	Pounds	Trips	Pounds	Trips	Pounds
Estuarine Gillnet	20,260	3,630,415	20,740	4,261,408	24,279	4,877,427
Flounder Pound Net	1,233	491,411	1,495	766,551	1,418	973,476
Long Haul Seine	85	28,884	45	68,879	202	235,066
Ocean Gillnet	4,507	7,350,074	4,527	8,969,311	5,268	11,733,081
Ocean Trawl	276	2,727,750	281	3,698,823	283	4,809,914
Sciaenid Pound Net	373	135,022	345	155,013	354	202,070
Others	106,165	45,632,228	111,387	48,049,613	109,744	39,144,377
,	2013	3	201	2	201	1
Fishery	Trips	Pounds	Trips	Pounds	Trips	Pounds
Estuarine Gillnet	32,765	5,687,001	27,868	5,310,582	25,422	5,643,384
Flounder Pound Net	1,689	1,089,370	1,194	634,923	1,262	588,840
Long Haul Seine	272	417,871	177	426,639	369	454,218
Ocean Gillnet	4,563	7,684,603	5,043	8,662,447	5,361	10,883,759
Ocean Trawl	74	1,007,720	120	1,470,833	483	7,033,232
Sciaenid Pound Net	440	260,037	549	348,651	349	199,851
Others	102,911	34,080,700	102,170	39,836,860	103,018	42,698,730
_	201)	200	9	200	8
Fishery	Trips	Pounds	Trips	Pounds	Trips	Pounds
Estuarine Gillnet	30,052	6,433,348	36,060	6,444,919	36,371	6,121,269
Flounder Pound Net	1,243	644,299	1,280	669,733	1,158	761,431
Long Haul Seine	372	677,346	380	668,311	381	659,388
Ocean Gillnet	4,570	10,407,686	4,710	8,213,017	4,507	6,183,699
Ocean Trawl	618	8,337,269	560	9,368,296	486	7,195,588
Sciaenid Pound Net	373	193,749	354	347,339	236	206,347
Others	115,089	45,308,164	114,013	43,251,709	106,082	50,072,506

Table II.11Annual trips and landings by major finfish fisheries.

	2007	,	200	6	200)5
Fishery	Trips	Pounds	Trips	Pounds	Trips	Pounds
Estuarine Gillnet	36,088	5,645,861	35,537	5,822,313	34,426	6,640,890
Flounder Pound Net	1,322	550,171	1,134	644,654	1,229	506,038
Long Haul Seine	434	843,788	538	1,029,630	451	1,000,726
Ocean Gillnet	5,884	6,875,998	4,442	7,615,784	5,120	9,009,831
Ocean Trawl	516	8,528,281	568	12,393,971	633	12,964,195
Sciaenid Pound Net	216	161,710	206	155,457	143	185,734
Others	115,083	40,269,172	108,034	41,081,538	113,729	49,321,497

 Table II.11
 Annual trips and landings by major finfish fisheries (continued).

_	2004	1	200)3	200)2
Fishery	Trips	Pounds	Trips	Pounds	Trips	Pounds
Estuarine Gillnet	34,988	6,365,208	38,716	7,417,331	40,695	7,865,815
Flounder Pound Net	1,089	702,998	996	564,645	1,617	1,690,815
Long Haul Seine	481	1,374,669	474	1,304,533	436	1,203,683
Ocean Gillnet	6,107	11,088,426	5,564	10,002,643	5,811	9,940,287
Ocean Trawl	777	14,840,682	691	14,912,390	857	11,129,830
Sciaenid Pound Net	208	107,917	189	84,270	309	224,628
Others	142,351	99,627,403	150,708	105,137,695	163,834	128,119,247

	200	1	200	00	199	99
Fishery	Trips	Pounds	Trips	Pounds	Trips	Pounds
Estuarine Gillnet	44,511	8,169,125	47,371	8,077,270	45,417	7,608,481
Flounder Pound Net	1,657	1,505,528	1,417	1,013,414	1,328	859,698
Long Haul Seine	433	1,812,459	435	1,562,250	558	1,244,552
Ocean Gillnet	6,938	13,291,425	6,417	14,570,798	7,345	14,197,724
Ocean Trawl	768	10,470,758	625	10,705,093	705	10,547,906
Sciaenid Pound Net	284	248,003	303	271,397	587	629,585
Others	192,382	101,667,992	187,472	118,019,877	193,340	118,653,097

	199	8	199)7	199	96
Fishery	Trips	Pounds	Trips	Pounds	Trips	Pounds
Estuarine Gillnet	44,550	8,213,024	50,813	7,872,529	45,574	6,596,025
Flounder Pound Net	1,942	1,372,299	2,367	1,503,017	2,614	1,790,411
Long Haul Seine	639	1,869,925	749	2,527,577	998	2,112,554
Ocean Gillnet	8,239	17,581,484	9,308	19,404,744	8,703	25,448,052
Ocean Trawl	908	9,593,434	680	11,227,005	636	11,204,071
Sciaenid Pound Net	637	770,390	778	705,610	714	458,391
Others	216,074	140,830,003	218,163	185,324,848	202,723	143,589,997

	1995		199	4
Fishery	Trips	Pounds	Trips	Pounds
Estuarine Gillnet	49,736	7,523,791	42,382	6,802,229
Flounder Pound Net	2,580	1,787,071	3,271	2,453,535
Long Haul Seine	978	2,261,860	938	2,059,212
Ocean Gillnet	8,534	18,669,551	7,762	16,608,834
Ocean Trawl	733	11,105,346	706	9,899,385
Sciaenid Pound Net	705	583,900	438	389,494
Others	222,843	133,833,610	218,693	154,775,736

Table II.11 Annual trips and landings by major finfish fisheries (continued).

Fisheries were defined as the following:

- 1) Estuarine Gillnet = All gillnet landings from estuarine (non-ocean) waters
- Flounder Pound Net = Landings from pound net gears in the months of October December in Beaufort, Carteret, Dare, Hyde, and Tyrrell counties and landings from pound net gears in September from Beaufort, Carteret, Hyde, and Tyrrell counties
- 3) Long Haul Seine = Landings from haul seines and swipe nets in estuarine waters
- 4) Ocean Gillnet = Landings from all gillnets in the ocean
- 5) Ocean Trawl = Landings from flounder trawls and flynets in the ocean from January May and October December
- 6) Sciaenid Pound Net = Landings in pound net gear from May August in Dare and Hyde counties and landings from pound net gear in September in Dare County
- 7) Others = Includes all other gears

Gear	202	2022 2021		
	Pounds	Value	Pounds	Value
Beach Seine	***	***	60,268	\$60,623
By Hand	437,008	\$3,010,386	522,613	\$3,306,738
Cast Net	122,832	\$115,609	127,512	\$109,243
Channel Net	82,439	\$141,882	58,797	\$109,906
Clam Dredge	6,479	\$149,855	11,519	\$144,972
Clam Trawl Kicking	***	***	0	\$0
Crab Dredge	0	\$0	0	\$0
Crab Pot	9,221,065	\$14,031,232	12,346,965	\$21,615,127
Crab Trawl	22,895	\$29,125	31,893	\$44,536
Eel Pot	7,220	\$5,278	9,701	\$15,343
Fish Pot	109,670	\$447,398	79,133	\$352,787
Flounder Trawl	2,304,821	\$5,213,831	2,396,506	\$6,376,097
Flynet	***	***	***	***
Fyke Net	397,101	\$204,744	189,819	\$76,750
Gigs	64,270	\$167,625	38,758	\$108,230
Gill Net (anchored)	4,731,799	\$6,245,532	6,455,949	\$7,923,588
Gill Net (drift)	1,485,762	\$2,064,042	1,089,986	\$1,441,812
Gill Net (runaround)	4,159,057	\$4,405,448	3,100,227	\$3,126,869
Haul Seine	104,273	\$79,839	81,086	\$96,398
Longline	1,892,554	\$7,287,047	1,530,241	\$5,503,410
Other ¹	747,248	\$3,850,438	748,634	\$3,549,973
Oyster Dredge	53,949	\$481,108	51,414	\$453,223
Peeler Pot	303,396	\$1,655,824	511,903	\$2,363,719
Peeler Trawl ²	***	***	0	\$0
Pound Net	1,010,830	\$1,168,339	998,532	\$1,222,516
Purse Seine	0	\$0	0	\$0
Rake	64,947	\$749,561	43,508	\$438,955
Rod-n-Reel	827,318	\$3,150,392	906,804	\$3,057,860
Scallop Dredge (bay)	0	\$0	0	\$0
Shrimp Trawl	4,615,175	\$9,709,628	9,186,991	\$24,774,761
Skimmer Trawl	128,394	\$290,282	109,766	\$210,829
Tongs, Hand	140,771	\$1,242,359	99,477	\$873,138
Trolling	676,311	\$2,383,299	698,013	\$2,161,222
Trolling, Greenstick ³	17,394	\$55,817	***	***
Trotline	1,317,586	\$478,765	885,298	\$261,138
Unknown	0	\$0	0	\$0
*** Indicates confidential data				

Table II.12 Commercial seafood landings by gear.

Gear	2020		2019	
	Pounds	Value	Pounds	Value
Beach Seine	69,421	\$56,848	56,386	\$51,144
By Hand	385,480	\$2,610,760	498,060	\$3,332,303
Cast Net	103,053	\$75,568	103,882	\$96,965
Channel Net	83,575	\$126,378	42,289	\$77,068
Clam Dredge	***	***	8,513	\$106,764
Clam Trawl Kicking	***	***	414	\$3,877
Crab Dredge	0	\$0	0	\$0
Crab Pot	13,217,093	\$19,538,128	22,488,125	\$22,781,208
Crab Trawl	91,746	\$95,287	121,471	\$114,490
Eel Pot	2,560	\$7,616	8,830	\$3,311
Fish Pot	99,228	\$316,924	119,451	\$355,585
Flounder Trawl	2,095,226	\$4,316,834	2,619,016	\$8,234,946
Flynet	***	***	***	***
Fyke Net	312,274	\$124,069	340,844	\$128,413
Gigs	40,392	\$84,225	108,453	\$393,700
Gill Net (anchored)	7,792,702	\$7,299,913	7,576,215	\$7,206,328
Gill Net (drift)	903,251	\$1,006,323	1,041,415	\$1,144,972
Gill Net (runaround)	1,772,663	\$1,731,011	1,527,379	\$1,413,222
Haul Seine	124,831	\$165,577	133,981	\$167,587
Longline	1,662,584	\$4,535,278	1,593,869	\$4,126,437
Other ¹	664,957	\$3,822,824	644,555	\$3,410,130
Oyster Dredge	36,816	\$302,627	8,768	\$71,244
Peeler Pot	293,894	\$1,078,774	495,505	\$1,852,077
Peeler Trawl ²	***	***	***	***
Pound Net	1,238,860	\$1,274,437	1,319,773	\$1,985,287
Purse Seine	0	\$0	0	\$0
Rake	51,247	\$535,366	49,475	\$428,454
Rod-n-Reel	968,808	\$3,175,831	1,226,487	\$4,106,299
Scallop Dredge (bay)	0	\$0	0	\$0
Shrimp Trawl	9,271,050	\$21,525,819	9,410,734	\$21,736,744
Skimmer Trawl	499,171	\$979,214	255,420	\$422,191
Tongs, Hand	60,057	\$519,280	72,074	\$611,234
Trolling	1,015,396	\$2,072,942	1,103,135	\$2,348,652
Trolling, Greenstick ³	52,689	\$132,744	42,038	\$115,362
Trotline	70,482	\$19,724	83,781	\$16,885
Unknown	0	\$0	0	\$0
*** Indiantan nonfidential data				

Gear	2018		201	2017	
	Pounds	Value	Pounds	Value	
Beach Seine	25,711	\$24,499	58,973	\$49,480	
By Hand	636,209	\$3,938,106	806,631	\$5,191,570	
Cast Net	94,441	\$82,363	97,085	\$68,827	
Channel Net	120,068	\$183,309	147,305	\$239,931	
Clam Dredge	10,423	\$111,814	11,198	\$122,614	
Clam Trawl Kicking	398	\$3,066	1,428	\$9,901	
Crab Dredge	0	\$0	0	\$0	
Crab Pot	16,594,742	\$17,820,110	18,170,548	\$18,259,040	
Crab Trawl	39,183	\$43,000	182,417	\$187,746	
Eel Pot	16,539	\$26,674	24,744	\$14,000	
Fish Pot	182,820	\$480,000	205,759	\$431,658	
Flounder Trawl	2,184,147	\$7,988,145	2,271,684	\$7,720,079	
Flynet	40,460	\$45,714	131,104	\$130,470	
Fyke Net	317,892	\$122,505	442,179	\$181,449	
Gigs	104,014	\$406,173	162,801	\$597,828	
Gill Net (anchored)	7,956,068	\$7,589,732	8,438,962	\$9,256,529	
Gill Net (drift)	506,328	\$558,266	274,989	\$378,767	
Gill Net (runaround)	1,245,107	\$1,154,157	1,397,829	\$1,445,559	
Haul Seine	13,901	\$17,179	26,609	\$38,887	
Longline	1,642,483	\$4,490,229	2,183,565	\$5,404,919	
Other ¹	177,452	\$1,189,348	185,746	\$1,212,499	
Oyster Dredge	14,669	\$123,678	67,955	\$588,505	
Peeler Pot	455,821	\$1,895,326	1,019,835	\$3,879,460	
Peeler Trawl ²	***	***	***	***	
Pound Net	1,470,272	\$2,503,822	1,515,178	\$3,490,860	
Purse Seine	0	\$0	0	\$0	
Rake	100,456	\$783,553	182,678	\$1,292,249	
Rod-n-Reel	1,110,625	\$3,450,203	1,084,602	\$3,340,542	
Scallop Dredge (bay)	0	\$0	0	\$0	
Shrimp Trawl	9,404,179	\$19,464,120	13,393,311	\$28,611,977	
Skimmer Trawl	277,552	\$495,260	620,273	\$1,071,896	
Tongs, Hand	57,680	\$474,348	74,543	\$635,569	
Trolling	795,232	\$2,005,579	1,074,322	\$2,481,941	
Trolling, Greenstick ³	126,746	\$362,239	138,510	\$351,489	
Trotline	44,401	\$11,133	31,796	\$8,768	
Unknown	0	\$0	0	\$0	
*** Indicatos confidential data					

	2016		2015	2015	
Gear	Pounds	Value	Pounds	Value	
Beach Seine	19,955	\$20,320	35,267	\$22,754	
By Hand	576,652	\$3,398,492	452,009	\$3,490,077	
Cast Net	106,663	\$60,536	142,629	\$150,785	
Channel Net	156,964	\$230,958	232,850	\$285,627	
Clam Dredge	17,376	\$155,743	24,365	\$274,401	
Clam Trawl Kicking	3,104	\$19,640	6,118	\$61,582	
Crab Dredge	2,160	\$1,648	***	***	
Crab Pot	24,857,902	\$21,603,396	31,101,625	\$30,439,358	
Crab Trawl	260,891	\$263,724	261,577	\$300,404	
Eel Pot	39,464	\$87,165	56,068	\$138,568	
Fish Pot	135,963	\$262,101	203,542	\$401,621	
Flounder Trawl	2,535,873	\$9,096,175	3,543,173	\$10,047,329	
Flynet	199,820	\$193,838	166,025	\$109,911	
Fyke Net	392,411	\$152,000	424,941	\$174,843	
Gigs	148,428	\$544,327	148,790	\$445,372	
Gill Net (anchored)	9,995,205	\$8,680,345	12,009,014	\$8,066,377	
Gill Net (drift)	64,625	\$81,537	165,318	\$206,335	
Gill Net (runaround)	920,659	\$936,115	1,056,387	\$811,334	
Haul Seine	35,926	\$49,269	68,879	\$61,088	
Longline	1,973,349	\$4,975,314	2,017,312	\$4,715,705	
Other ¹	253,275	\$2,273,414	256,305	\$2,372,802	
Oyster Dredge	124,996	\$1,011,851	206,922	\$1,527,431	
Peeler Pot	505,204	\$2,445,787	832,757	\$3,308,105	
Peeler Trawl ²	***	***	***	***	
Pound Net	1,198,193	\$2,210,375	1,470,617	\$2,683,086	
Purse Seine	0	\$0	0	\$0	
Rake	225,387	\$1,576,323	303,690	\$3,006,804	
Rod-n-Reel	1,138,682	\$3,380,719	966,020	\$2,879,130	
Scallop Dredge (bay)	0	\$0	0	\$0	
Shrimp Trawl	12,540,783	\$27,265,534	8,595,479	\$16,231,808	
Skimmer Trawl	740,185	\$1,027,988	448,920	\$555,586	
Tongs, Hand	69,255	\$546,037	80,080	\$703,245	
Trolling	670,023	\$1,480,325	649,364	\$1,205,546	
Trolling, Greenstick ³	63,011	\$133,961	33,615	\$85,747	
Trotline	23,401	\$7,035	9,940	\$3,226	
Unknown	0	\$0	0	\$0	
*** Indicator confidential data					

Gear	201	4	2013	
	Pounds	Value	Pounds	Value
Beach Seine	160,310	\$100,442	117,550	\$129,659
By Hand	443,699	\$2,620,064	376,220	\$2,115,514
Cast Net	129,922	\$81,559	108,896	\$71,262
Channel Net	166,774	\$296,853	338,507	\$648,790
Clam Dredge	34,712	\$238,178	30,262	\$215,437
Clam Trawl Kicking	8,253	\$49,570	12,416	\$75,948
Crab Dredge	***	***	***	***
Crab Pot	25,534,605	\$31,254,003	21,783,620	\$28,075,766
Crab Trawl	81,436	\$95,592	68,562	\$76,266
Eel Pot	57,419	\$154,261	31,062	\$81,529
Fish Pot	243,571	\$513,617	237,495	\$523,448
Flounder Trawl	3,558,212	\$9,016,925	1,002,005	\$1,771,043
Flynet	1,264,330	\$744,940	5,797	\$3,324
Fyke Net	272,056	\$140,578	295,417	\$113,824
Gigs	152,072	\$443,232	141,757	\$357,332
Gill Net (anchored)	15,076,050	\$9,439,547	12,083,612	\$10,334,496
Gill Net (drift)	91,968	\$89,237	63,522	\$83,713
Gill Net (runaround)	1,442,490	\$1,132,343	1,224,470	\$1,322,201
Haul Seine	237,688	\$160,393	419,557	\$339,734
Longline	2,864,706	\$6,706,582	2,543,852	\$6,414,836
Other ¹	342,286	\$1,360,684	95,419	\$588,144
Oyster Dredge	345,743	\$2,270,283	233,223	\$1,385,311
Peeler Pot	638,860	\$2,740,746	397,722	\$1,964,837
Peeler Trawl ²	1,849	\$5,720	***	***
Pound Net	1,638,824	\$2,977,665	1,687,107	\$3,097,918
Purse Seine	0	\$0	0	\$0
Rake	281,063	\$1,824,269	210,189	\$1,362,652
Rod-n-Reel	1,215,782	\$3,382,324	1,115,852	\$3,134,644
Scallop Dredge (bay)	0	\$0	***	***
Shrimp Trawl	4,610,173	\$13,815,472	4,485,768	\$12,086,926
Skimmer Trawl	148,650	\$256,042	345,736	\$586,654
Tongs, Hand	89,346	\$557,250	97,834	\$587,088
Trolling	835,460	\$1,640,351	668,020	\$1,638,829
Trolling, Greenstick ³	***	***	***	***
Trotline	7,105	\$1,556	5,853	\$2,057
Unknown	0	\$0	0	\$0
*** Indicates confidential data				

Gear	2012 2011			
	Pounds	Value	Pounds	Value
Beach Seine	102,339	\$45,634	94,092	\$87,097
By Hand	325,646	\$1,820,674	331,453	\$1,874,104
Cast Net	118,693	\$63,580	61,481	\$42,576
Channel Net	254,838	\$435,937	100,491	\$112,545
Clam Dredge	100,802	\$306,982	32,949	\$229,998
Clam Trawl Kicking	13,976	\$79,580	23,754	\$138,402
Crab Dredge	***	***	6,880	\$4,415
Crab Pot	26,351,791	\$21,550,548	29,191,454	\$19,162,907
Crab Trawl	7,867	\$6,558	252,643	\$148,144
Eel Pot	56,335	\$140,547	61,450	\$122,900
Fish Pot	229,629	\$505,606	198,007	\$384,313
Flounder Trawl	1,147,818	\$3,035,306	3,380,756	\$6,611,863
Flynet	323,015	\$186,578	4,751,005	\$1,051,001
Fyke Net	194,326	\$84,126	141,924	\$57,202
Gigs	175,248	\$423,579	127,188	\$273,356
Gill Net (anchored)	12,284,842	\$9,643,922	15,263,000	\$10,193,345
Gill Net (drift)	221,458	\$257,624	39,534	\$33,269
Gill Net (runaround)	1,466,729	\$1,010,167	1,224,608	\$848,270
Haul Seine	426,639	\$373,816	454,218	\$305,521
Longline	2,676,660	\$7,600,518	2,151,569	\$5,429,925
Other ¹	98,486	\$656,204	110,943	\$931,617
Oyster Dredge	122,986	\$708,889	484,844	\$2,563,415
Peeler Pot	483,677	\$1,429,159	673,289	\$2,088,618
Peeler Trawl ²	2,466	\$5,927	2,772	\$4,757
Pound Net	1,344,614	\$2,152,974	1,167,914	\$1,445,732
Purse Seine	0	\$0	0	\$0
Rake	169,384	\$1,074,087	142,174	\$901,816
Rod-n-Reel	1,243,974	\$3,748,805	1,227,353	\$3,279,275
Scallop Dredge (bay)	***	***	0	\$0
Shrimp Trawl	5,707,327	\$12,525,239	5,031,735	\$10,726,044
Skimmer Trawl	313,123	\$494,921	56,481	\$94,050
Tongs, Hand	129,220	\$745,936	136,037	\$763,505
Trolling	589,856	\$1,456,103	580,016	\$1,274,027
Trolling, Greenstick ³	-	-	-	-
Trotline	7,172	\$1,565	***	***
Unknown	0	\$0	0	\$0
*** Indicates confidential data				

Gear	2010		2009	
	Pounds	Value	Pounds	Value
Beach Seine	140,871	\$83,805	123,082	\$70,115
By Hand	344,380	\$1,925,546	314,052	\$1,597,400
Cast Net	105,056	\$43,524	114,429	\$82,607
Channel Net	133,336	\$191,230	185,546	\$211,125
Clam Dredge	56,368	\$428,669	38,194	\$212,937
Clam Trawl Kicking	39,669	\$275,934	43,780	\$233,481
Crab Dredge	52,876	\$46,381	***	***
Crab Pot	29,824,221	\$24,633,067	28,511,807	\$25,695,739
Crab Trawl	305,052	\$258,805	991,719	\$597,595
Eel Pot	121,275	\$348,627	64,626	\$152,517
Fish Pot	322,834	\$699,308	463,024	\$875,184
Flounder Trawl	3,732,459	\$7,660,133	3,449,936	\$6,155,422
Flynet	5,686,827	\$2,330,626	5,918,660	\$2,443,095
Fyke Net	101,016	\$61,773	145,562	\$71,989
Gigs	140,491	\$282,151	96,848	\$170,850
Gill Net (anchored)	15,076,607	\$9,964,743	13,116,741	\$9,735,759
Gill Net (drift)	53,794	\$48,707	13,162	\$12,913
Gill Net (runaround)	1,710,632	\$1,001,188	1,528,032	\$816,572
Haul Seine	677,346	\$428,989	668,311	\$399,248
Longline	1,945,803	\$4,102,994	2,088,631	\$3,933,007
Other ¹	682,349	\$1,341,562	425,656	\$2,420,846
Oyster Dredge	749,264	\$3,568,418	297,748	\$1,378,078
Peeler Pot	506,454	\$1,629,569	283,644	\$1,169,830
Peeler Trawl ²	2,746	\$5,846	-	-
Pound Net	1,206,824	\$1,674,891	1,331,443	\$1,646,988
Purse Seine	***	***	0	\$0
Rake	142,060	\$968,243	152,224	\$858,992
Rod-n-Reel	1,558,019	\$3,688,659	1,896,690	\$4,111,201
Scallop Dredge (bay)	0	\$0	0	\$0
Shrimp Trawl	5,661,456	\$10,253,114	5,239,668	\$8,340,236
Skimmer Trawl	285,498	\$384,621	181,647	\$174,070
Tongs, Hand	106,097	\$553,766	103,598	\$504,774
Trolling	529,636	\$981,755	1,174,860	\$3,123,390
Trolling, Greenstick ³	-	-	-	-
Trotline	545	\$89	***	***
Unknown	0	\$0	0	\$0
*** Indicates confidential data	, i i i i i i i i i i i i i i i i i i i	+ 5	5	÷

	200	8	2007		
Gear	Pounds	Value	Pounds	Value	
Beach Seine	200,071	\$245,056	229,469	\$138,172	
By Hand	345,428	\$1,725,901	370,855	\$2,019,284	
Cast Net	77,286	\$38,875	77,482	\$44,216	
Channel Net	261,531	\$342,646	175,462	\$278,922	
Clam Dredge	50,403	\$299,491	36,322	\$240,680	
Clam Trawl Kicking	32,750	\$189,084	19,144	\$102,378	
Crab Dredge	0	\$0	***	***	
Crab Pot	31,045,109	\$25,622,291	20,993,107	\$19,709,172	
Crab Trawl	1,605,273	\$880,324	32,376	\$34,697	
Eel Pot	22,846	\$51,404	38,953	\$73,669	
Fish Pot	331,433	\$661,319	372,403	\$662,823	
Flounder Trawl	3,117,958	\$6,068,281	3,192,097	\$6,970,610	
Flynet	4,150,040	\$2,046,690	5,580,358	\$2,265,417	
Fyke Net	124,617	\$72,475	258,716	\$131,022	
Gigs	97,565	\$190,092	116,910	\$250,038	
Gill Net (anchored)	10,824,941	\$9,829,327	11,251,700	\$9,815,575	
Gill Net (drift)	34,362	\$36,457	24,148	\$12,548	
Gill Net (runaround)	1,445,665	\$714,250	1,246,010	\$657,469	
Haul Seine	659,388	\$413,007	843,850	\$513,664	
Longline	1,753,621	\$3,894,989	2,441,608	\$5,193,627	
Other ¹	199,097	\$1,068,252	281,687	\$1,696,812	
Oyster Dredge	157,150	\$686,540	106,840	\$540,758	
Peeler Pot	309,151	\$1,079,451	417,799	\$1,694,927	
Peeler Trawl ²	-	-	-	-	
Pound Net	1,181,543	\$1,829,516	1,342,078	\$1,498,671	
Purse Seine	0	\$0	0	\$0	
Rake	167,017	\$1,002,052	231,257	\$1,349,316	
Rod-n-Reel	2,211,211	\$5,136,729	1,983,143	\$4,721,162	
Scallop Dredge (bay)	0	\$0	0	\$0	
Shrimp Trawl	9,108,323	\$18,727,131	9,044,300	\$17,202,339	
Skimmer Trawl	379,896	\$461,979	590,953	\$678,204	
Tongs, Hand	121,068	\$580,407	127,649	\$670,038	
Trolling	1,185,488	\$2,915,682	1,446,162	\$3,115,435	
Trolling, Greenstick ³	-	-	-	-	
Trotline	0	\$0	2,141	\$1,893	
Unknown	0	\$0	0	\$0	
*** Indicator confidential data					

	200	6	2005	5
Gear	Pounds	Value	Pounds	Value
Beach Seine	404,753	\$276,373	658,896	\$833,083
By Hand	311,485	\$1,694,363	284,636	\$1,549,609
Cast Net	51,597	\$28,505	38,488	\$19,097
Channel Net	183,262	\$229,523	132,889	\$189,087
Clam Dredge	38,532	\$247,915	42,756	\$299,061
Clam Trawl Kicking	32,163	\$137,654	50,993	\$243,927
Crab Dredge	***	***	***	***
Crab Pot	24,757,764	\$15,515,693	23,929,406	\$17,063,764
Crab Trawl	148,962	\$97,665	429,387	\$399,419
Eel Pot	33,081	\$69,326	49,856	\$103,571
Fish Pot	555,392	\$902,229	412,500	\$519,349
Flounder Trawl	4,547,634	\$9,399,061	5,028,396	\$8,586,142
Flynet	8,760,624	\$3,042,679	9,070,656	\$2,547,064
Fyke Net	225,416	\$106,251	195,997	\$78,005
Gigs	93,703	\$181,269	76,239	\$125,693
Gill Net (anchored)	12,019,201	\$9,106,259	14,277,816	\$8,484,478
Gill Net (drift)	41,729	\$32,912	214,253	\$63,167
Gill Net (runaround)	1,377,167	\$887,081	1,158,651	\$642,487
Haul Seine	1,030,980	\$671,315	1,061,120	\$497,884
Longline	2,916,119	\$4,883,874	2,468,339	\$3,810,534
Other ¹	128,063	\$824,070	11,941,886	\$1,404,781
Oyster Dredge	149,670	\$734,624	135,518	\$579,373
Peeler Pot	472,219	\$1,524,555	1,080,559	\$2,857,364
Peeler Trawl ²	-	-	-	-
Pound Net	1,212,258	\$1,667,448	1,135,225	\$1,211,993
Purse Seine	0	\$0	***	***
Rake	239,054	\$1,472,155	197,641	\$1,333,885
Rod-n-Reel	1,665,677	\$3,571,368	1,606,601	\$3,245,071
Scallop Dredge (bay)	0	\$0	0	\$0
Shrimp Trawl	5,013,152	\$8,452,831	2,148,628	\$4,016,341
Skimmer Trawl	689,662	\$597,068	179,357	\$266,903
Tongs, Hand	115,486	\$610,825	96,811	\$482,404
Trolling	1,519,518	\$3,116,656	1,515,864	\$3,432,314
Trolling, Greenstick ³	-	-	-	-
Trotline	9,025	\$3,769	9,545	\$2,553
Unknown	0	\$0	0	\$0
*** Indicates confidential data				

	200	4	2003		
Gear	Pounds	Value	Pounds	Value	
Beach Seine	494,583	\$397,963	115,454	\$55,375	
By Hand	350,914	\$1,825,990	342,539	\$1,765,876	
Cast Net	39,498	\$18,974	35,571	\$22,953	
Channel Net	155,486	\$231,817	259,415	\$423,126	
Clam Dredge	59,474	\$400,796	45,528	\$308,818	
Clam Trawl Kicking	83,187	\$422,981	74,360	\$398,320	
Crab Dredge	***	***	***	***	
Crab Pot	32,307,458	\$21,551,133	40,847,981	\$34,472,140	
Crab Trawl	977,037	\$616,842	1,387,493	\$933,299	
Eel Pot	132,148	\$267,023	169,391	\$263,024	
Fish Pot	644,425	\$741,639	494,640	\$699,754	
Flounder Trawl	6,125,688	\$8,664,776	4,872,811	\$6,917,958	
Flynet	10,652,381	\$3,263,036	10,619,229	\$2,398,311	
Fyke Net	210,323	\$94,433	258,115	\$122,856	
Gigs	91,927	\$137,915	74,097	\$117,152	
Gill Net (anchored)	16,340,593	\$8,562,645	16,471,924	\$8,236,032	
Gill Net (drift)	56,938	\$37,417	59,297	\$38,550	
Gill Net (runaround)	1,056,103	\$532,713	888,752	\$484,074	
Haul Seine	1,412,181	\$607,573	1,314,570	\$600,991	
Longline	2,442,141	\$3,498,121	2,224,466	\$3,274,581	
Other ¹	278,943	\$1,335,011	212,281	\$725,622	
Oyster Dredge	112,689	\$467,911	49,683	\$191,357	
Peeler Pot	796,946	\$2,338,148	425,517	\$1,586,964	
Peeler Trawl ²	-	-	-	-	
Pound Net	1,230,866	\$1,296,969	1,075,542	\$1,185,017	
Purse Seine	49,485,530	\$4,453,698	47,548,450	\$3,808,543	
Rake	212,012	\$1,284,796	213,434	\$1,294,558	
Rod-n-Reel	1,583,760	\$3,430,965	1,752,487	\$3,812,354	
Scallop Dredge (bay)	0	\$0	2,190	\$8,398	
Shrimp Trawl	4,720,874	\$8,938,263	5,895,473	\$10,121,967	
Skimmer Trawl	381,421	\$535,306	483,674	\$719,508	
Tongs, Hand	112,370	\$549,613	98,362	\$473,468	
Trolling	1,543,705	\$3,193,649	1,089,601	\$1,645,106	
Trolling, Greenstick ³	-	-	-	-	
Trotline	15,701	\$6,960	21,180	\$6,780	
Unknown	***	***	0	\$0	

	200	2	2001	1
Gear	Pounds	Value	Pounds	Value
Beach Seine	650,975	\$485,770	391,916	\$266,401
By Hand	374,873	\$1,897,821	411,594	\$2,334,157
Cast Net	67,901	\$39,711	49,453	\$23,763
Channel Net	313,842	\$472,876	274,050	\$451,253
Clam Dredge	68,572	\$438,305	47,559	\$344,823
Clam Trawl Kicking	94,211	\$343,833	92,345	\$337,695
Crab Dredge	***	***	7,220	\$5,836
Crab Pot	35,874,702	\$30,638,913	30,024,484	\$28,145,660
Crab Trawl	1,192,405	\$711,038	1,091,919	\$879,256
Eel Pot	56,841	\$78,425	106,969	\$118,562
Fish Pot	477,040	\$623,843	600,607	\$837,807
Flounder Trawl	4,997,273	\$6,605,464	3,661,463	\$4,921,016
Flynet	6,221,118	\$2,134,819	6,809,295	\$1,839,288
Fyke Net	158,960	\$69,581	396,933	\$156,933
Gigs	82,597	\$116,692	82,884	\$128,918
Gill Net (anchored)	16,273,161	\$9,343,860	19,970,189	\$10,116,004
Gill Net (drift)	61,213	\$43,032	47,101	\$21,952
Gill Net (runaround)	1,471,728	\$761,486	1,443,260	\$769,760
Haul Seine	1,268,013	\$502,127	1,881,584	\$704,156
Longline	2,611,720	\$2,571,034	2,542,650	\$3,296,635
Other ¹	406,379	\$1,242,420	544,809	\$1,725,967
Oyster Dredge	33,210	\$134,554	39,485	\$162,195
Peeler Pot	545,433	\$1,723,030	948,771	\$3,164,690
Peeler Trawl ²	-	-	-	-
Pound Net	2,515,781	\$2,565,034	2,429,190	\$2,680,289
Purse Seine	70,728,350	\$5,066,122	54,092,388	\$4,348,949
Rake	232,386	\$1,345,073	355,969	\$2,378,827
Rod-n-Reel	1,954,494	\$3,843,354	1,736,542	\$3,272,532
Scallop Dredge (bay)	1,415	\$6,009	0	\$0
Shrimp Trawl	9,286,511	\$17,090,962	5,088,097	\$11,264,148
Skimmer Trawl	837,891	\$1,140,689	320,801	\$501,657
Tongs, Hand	89,605	\$420,082	105,264	\$566,907
Trolling	1,160,918	\$2,236,664	1,550,546	\$2,362,221
Trolling, Greenstick ³	-	-	-	-
Trotline	64,788	\$54,914	19,951	\$13,856
Unknown	0	\$0	0	\$0
*** Indicates confidential data				

	200	0	1999		
Gear	Pounds	Value	Pounds	Value	
Beach Seine	795,786	\$483,531	522,999	\$305,089	
By Hand	343,045	\$1,899,867	265,540	\$1,452,306	
Cast Net	49,310	\$49,809	35,831	\$16,513	
Channel Net	302,045	\$649,667	302,188	\$590,823	
Clam Dredge	79,987	\$649,749	66,761	\$500,988	
Clam Trawl Kicking	64,706	\$285,017	89,847	\$428,635	
Crab Dredge	0	\$0	0	\$0	
Crab Pot	38,919,730	\$34,545,920	54,983,103	\$34,912,836	
Crab Trawl	1,028,085	\$873,665	1,925,483	\$1,280,869	
Eel Pot	122,197	\$166,498	96,587	\$128,066	
Fish Pot	532,150	\$742,189	522,824	\$687,872	
Flounder Trawl	4,329,876	\$6,418,696	3,615,569	\$5,237,274	
Flynet	6,458,098	\$2,072,480	6,985,866	\$2,157,740	
Fyke Net	546,327	\$212,263	416,133	\$160,192	
Gigs	87,693	\$145,034	61,632	\$98,354	
Gill Net (anchored)	21,288,418	\$11,921,600	20,957,999	\$11,236,388	
Gill Net (drift)	15,445	\$10,473	47,877	\$29,455	
Gill Net (runaround)	1,344,205	\$870,854	800,329	\$527,247	
Haul Seine	1,589,560	\$671,903	1,326,935	\$621,036	
Longline	2,745,580	\$3,086,966	2,821,743	\$2,693,548	
Other ¹	58,658	\$188,518	62,867	\$108,051	
Oyster Dredge	19,217	\$74,171	46,327	\$196,438	
Peeler Pot	565,741	\$1,992,316	524,311	\$1,648,233	
Peeler Trawl ²	-	-	-	-	
Pound Net	2,131,743	\$2,076,960	2,259,933	\$1,917,834	
Purse Seine	56,290,600	\$3,439,512	41,567,550	\$2,554,461	
Rake	343,454	\$2,297,608	270,524	\$1,742,211	
Rod-n-Reel	1,749,638	\$3,645,016	2,063,121	\$3,703,689	
Scallop Dredge (bay)	642	\$2,495	11,258	\$39,155	
Shrimp Trawl	10,001,732	\$24,123,831	8,829,307	\$21,189,113	
Skimmer Trawl	628,768	\$1,092,045	601,852	\$902,348	
Tongs, Hand	68,150	\$353,980	87,140	\$439,363	
Trolling	1,675,459	\$3,246,844	1,537,834	\$2,162,282	
Trolling, Greenstick ³	-	-	-	-	
Trotline	44,053	\$25,336	33,775	\$11,177	
Unknown	0	\$0	0	\$0	
*** Indicator confidential data					

	199	8	1997	97	
Gear	Pounds	Value	Pounds	Value	
Beach Seine	751,661	\$393,818	1,143,612	\$735,682	
By Hand	284,068	\$1,470,443	290,448	\$1,518,303	
Cast Net	75,384	\$23,024	49,392	\$17,623	
Channel Net	185,277	\$401,744	198,138	\$464,806	
Clam Dredge	60,973	\$463,012	56,509	\$441,261	
Clam Trawl Kicking	76,148	\$514,817	116,548	\$540,384	
Crab Dredge	0	\$0	***	***	
Crab Pot	57,891,362	\$41,073,096	52,390,682	\$35,200,727	
Crab Trawl	3,226,974	\$2,163,111	3,421,417	\$2,195,560	
Eel Pot	85,099	\$211,517	127,093	\$317,113	
Fish Pot	570,572	\$581,433	738,604	\$756,325	
Flounder Trawl	4,435,586	\$5,930,034	1,815,767	\$2,885,226	
Flynet	5,947,550	\$2,188,275	10,188,757	\$4,023,287	
Fyke Net	399,688	\$133,645	321,691	\$110,812	
Gigs	69,308	\$115,090	93,167	\$168,762	
Gill Net (anchored)	24,371,119	\$12,160,573	25,935,228	\$12,898,846	
Gill Net (drift)	62,411	\$37,004	74,044	\$78,249	
Gill Net (runaround)	1,360,978	\$779,137	1,268,002	\$977,541	
Haul Seine	1,911,387	\$803,655	2,604,113	\$1,039,347	
Longline	1,867,448	\$2,019,318	1,959,515	\$1,879,256	
Other ¹	65,157	\$246,102	116,700	\$395,154	
Oyster Dredge	34,617	\$142,283	2,062	\$8,002	
Peeler Pot	585,795	\$1,671,858	147,208	\$361,680	
Peeler Trawl ²	-	-	-	-	
Pound Net	2,909,762	\$2,829,414	3,047,194	\$3,353,660	
Purse Seine	63,375,040	\$4,574,841	109,281,567	\$9,834,726	
Rake	383,259	\$2,440,320	411,080	\$2,839,848	
Rod-n-Reel	2,291,298	\$3,845,265	2,437,784	\$3,899,025	
Scallop Dredge (bay)	94,480	\$264,866	41,441	\$132,814	
Shrimp Trawl	5,049,918	\$10,582,232	7,867,313	\$17,833,550	
Skimmer Trawl	181,739	\$379,312	342,855	\$767,828	
Tongs, Hand	100,646	\$507,913	93,468	\$485,649	
Trolling	1,447,331	\$2,050,809	1,895,748	\$2,802,034	
Trolling, Greenstick ³	-	-	-	-	
Trotline	78,522	\$20,576	88,183	\$25,028	
Unknown	0	\$0	0	\$0	
*** Indicates confidential data					

	199	6	1995	5
Gear	Pounds	Value	Pounds	Value
Beach Seine	835,244	\$413,325	1,036,417	\$809,854
By Hand	288,276	\$1,408,705	322,200	\$1,515,893
Cast Net	45,534	\$21,856	79,609	\$25,913
Channel Net	204,004	\$460,341	277,596	\$572,170
Clam Dredge	66,963	\$513,855	99,149	\$849,104
Clam Trawl Kicking	88,016	\$466,902	67,169	\$264,336
Crab Dredge	***	***	7,451	\$4,265
Crab Pot	63,670,960	\$41,150,273	45,249,683	\$35,546,829
Crab Trawl	3,226,187	\$1,903,767	1,144,968	\$872,703
Eel Pot	141,146	\$243,321	106,094	\$221,765
Fish Pot	700,753	\$652,554	734,228	\$497,934
Flounder Trawl	4,626,050	\$7,001,436	5,470,118	\$8,747,259
Flynet	6,798,631	\$2,273,913	6,139,030	\$1,918,102
Fyke Net	142,154	\$53,780	37,881	\$18,618
Gigs	63,111	\$105,850	83,875	\$135,416
Gill Net (anchored)	30,895,911	\$12,751,775	24,740,554	\$12,153,825
Gill Net (drift)	59,929	\$44,363	150,157	\$105,067
Gill Net (runaround)	1,088,237	\$700,022	1,302,632	\$1,145,843
Haul Seine	2,118,768	\$809,546	2,417,454	\$859,467
Longline	2,571,584	\$2,415,904	3,971,629	\$4,119,076
Other ¹	204,130	\$805,741	297,840	\$1,122,531
Oyster Dredge	***	***	3,920	\$11,120
Peeler Pot	59,568	\$92,862	0	\$0
Peeler Trawl ²	-	-	-	-
Pound Net	3,398,070	\$3,801,320	3,733,907	\$3,825,674
Purse Seine	59,207,650	\$5,178,875	63,839,570	\$3,931,617
Rake	351,543	\$2,395,842	387,796	\$2,349,415
Rod-n-Reel	2,171,178	\$3,293,294	2,545,684	\$3,769,071
Scallop Dredge (bay)	20,422	\$78,634	159,763	\$305,359
Shrimp Trawl	6,150,910	\$13,178,485	8,796,151	\$19,415,294
Skimmer Trawl	195,681	\$444,202	426,948	\$764,367
Tongs, Hand	89,902	\$462,739	108,255	\$539,832
Trolling	1,579,444	\$2,387,607	1,963,234	\$2,910,712
Trolling, Greenstick ³	-	-	-	-
Trotline	62,648	\$20,080	64,171	\$39,505
Unknown	0	\$0	***	***
*** Indiantan confidential data				

		·
	1994	ł
Gear	Pounds	Value
Beach Seine	991,505	\$528,123
By Hand	284,046	\$1,211,771
Cast Net	37,936	\$8,149
Channel Net	188,918	\$405,804
Clam Dredge	50,149	\$254,858
Clam Trawl Kicking	58,189	\$189,615
Crab Dredge	46,118	\$20,973
Crab Pot	51,140,483	\$28,310,296
Crab Trawl	2,016,538	\$1,265,222
Eel Pot	4,337	\$4,023
Fish Pot	886,507	\$541,325
Flounder Trawl	4,565,816	\$6,129,458
Flynet	5,938,676	\$1,737,597
Fyke Net	114,332	\$46,507
Gigs	74,183	\$112,483
Gill Net (anchored)	22,643,969	\$9,563,911
Gill Net (drift)	101,120	\$58,648
Gill Net (runaround)	665,975	\$478,093
Haul Seine	2,150,493	\$801,911
Longline	3,497,874	\$2,762,657
Other ¹	367,302	\$1,064,896
Oyster Dredge	12,894	\$40,313
Peeler Pot	0	\$0
Peeler Trawl ²	-	-
Pound Net	4,769,152	\$4,386,759
Purse Seine	79,474,650	\$3,410,710
Rake	518,051	\$2,244,549
Rod-n-Reel	2,582,854	\$3,825,682
Scallop Dredge (bay)	56,687	\$106,588
Shrimp Trawl	7,805,640	\$18,775,707
Skimmer Trawl	204,554	\$382,778
Tongs, Hand	97,723	\$389,925
Trolling	1,525,554	\$2,201,487
Trolling, Greenstick ³	-	-
Trotline	40,104	\$9,676
Unknown	***	***
*** Indiantan ponfidential data		

		2022			2021			2020	
Gears	Participants	Trips	Vessels	Participants	Trips	Vessels	Participants	Trips	Vessels
Beach Seine	5	19	5	8	64	8	9	45	11
By Hand	439	10,907	371	467	11,394	424	486	10,995	419
Cast Net	49	729	33	55	615	38	46	544	36
Channel Net	30	350	34	24	324	29	28	359	32
Clam Dredge	4	72	6	4	132	6	4	26	3
Clam Trawl Kicking	2	6	2	0	0	0	2	9	2
Crab Dredge	0	0	0	0	0	0	0	0	0
Crab Pot	464	24,813	546	523	30,618	655	530	32,552	680
Crab Trawl	9	47	9	14	71	14	18	118	18
Eel Pot	6	25	6	8	33	8	5	14	6
Fish Pot	20	347	23	19	305	22	19	336	23
Flounder Trawl	43	117	43	65	149	69	68	147	73
Flynet	5	5	5	2	2	2	6	6	6
Fyke Net	24	466	29	24	352	24	17	387	17
Gigs	191	668	195	129	423	133	104	468	110
Gill Net (anchored)	712	11,520	782	764	14,594	851	804	16,370	920
Gill Net (drift)	176	1,810	200	124	1,060	134	136	1,080	137
Gill Net (runaround)	537	10,616	605	469	9,392	547	383	6,635	446
Haul Seine	11	116	12	11	105	11	19	268	21
Longline	35	606	33	30	420	29	39	422	39
Other	114	2,412	106	96	2,169	102	104	1,759	109
Oyster Dredge	59	880	70	57	896	62	47	619	53
Peeler Pot	139	2,347	149	166	2,682	180	146	2,552	168
Peeler Trawl ¹	1	1	1	1	1	1	2	4	2
Pound Net	69	1,497	75	60	1,652	70	80	2,387	92
Purse Seine	0	0	0	0	0	0	0	0	0
Rake	252	4,145	176	207	2,638	157	220	3,317	159
Rod-n-Reel	209	2,109	229	188	2,085	208	212	2,133	239
Scallop Dredge (bay)	0	0	0	0	0	0	0	0	0
Shrimp Trawl	259	2,785	280	331	5,020	358	348	5,284	392
Skimmer Trawl	25	197	31	27	173	29	49	462	56
Tongs, Hand	244	4,963	215	205	3,653	183	192	2,576	178
Trolling	289	1,718	315	314	2,007	340	374	2,721	421
Trolling, Greenstick ²	7	20	7	6	38	6	12	79	12
Trotline	121	2,801	115	86	2,239	93	17	164	15
Unknown	0	0	0	0	0	0	0	0	0

Table II.13 Number of participants, trips, and vessels by gear type.

		2019			2018			2017	
Gears	Participants	Trips	Vessels	Participants	Trips	Vessels	Participants	Trips	Vessels
Beach Seine	4	41	4	6	33	7	6	31	7
By Hand	571	14,872	473	640	15,306	520	798	20,894	577
Cast Net	52	661	45	66	642	63	74	710	69
Channel Net	27	233	29	46	512	47	53	776	55
Clam Dredge	6	108	5	9	181	10	8	188	10
Clam Trawl Kicking	3	13	4	3	10	3	5	31	5
Crab Dredge	0	0	0	0	0	0	0	0	0
Crab Pot	597	34,564	701	624	33,301	714	663	37,199	805
Crab Trawl	37	314	37	25	165	25	34	357	34
Eel Pot	10	24	11	14	55	14	25	87	25
Fish Pot	24	443	26	32	532	41	41	578	39
Flounder Trawl	91	202	97	103	219	107	97	202	102
Flynet	5	7	5	3	4	3	8	15	8
Fyke Net	16	364	19	26	391	29	31	546	33
Gigs	240	1,959	259	273	2,145	284	318	2,896	333
Gill Net (anchored)	827	18,298	940	922	19,977	1,053	1,007	24,543	1,161
Gill Net (drift)	84	650	87	64	547	63	80	586	83
Gill Net (runaround)	370	4,383	419	343	3,206	389	408	4,120	460
Haul Seine	10	96	11	9	43	9	14	68	13
Longline	36	394	34	41	405	39	41	408	36
Other	109	1,428	109	70	450	72	72	481	74
Oyster Dredge	29	162	33	60	337	62	120	1,540	138
Peeler Pot	186	2,996	206	192	2,735	204	225	3,467	253
Peeler Trawl ¹	2	8	2	2	14	2	2	15	2
Pound Net	81	2,283	87	97	2,941	101	111	2,922	122
Purse Seine	0	0	0	0	0	0	0	0	0
Rake	204	3,209	175	278	5,748	234	345	9,292	283
Rod-n-Reel	269	2,561	289	232	2,205	251	216	2,285	230
Scallop Dredge (bay)	0	0	0	0	0	0	0	0	0
Shrimp Trawl	338	5,291	373	409	4,959	437	431	7,797	492
Skimmer Trawl	40	327	49	60	446	65	75	678	79
Tongs, Hand	180	3,456	158	175	2,861	150	223	3,579	187
Trolling	375	2,822	414	324	1,885	340	351	2,370	374
Trolling, Greenstick ²	13	89	12	21	147	19	17	150	18
Trotline	5	262	5	11	183	12	14	170	14
Unknown	0	0	0	0	0	0	0	0	0

Table II.13 Number of participants, trips, and vessels by gear type (continued).

		2016			2015			2014	
Gears	Participants	Trips	Vessels	Participants	Trips	Vessels	Participants	Trips	Vessels
Beach Seine	4	12	4	7	23	8	6	21	6
By Hand	820	18,784	558	803	17,174	542	804	18,019	567
Cast Net	78	667	72	70	694	62	67	627	56
Channel Net	59	761	64	66	968	74	91	1,078	99
Clam Dredge	11	213	12	11	251	14	16	388	22
Clam Trawl Kicking	8	39	7	9	77	10	23	155	25
Crab Dredge	4	4	4	2	14	2	2	3	2
Crab Pot	808	46,271	987	829	51,717	1,039	814	50,529	975
Crab Trawl	43	463	44	50	470	55	36	197	37
Eel Pot	18	63	18	20	97	23	29	143	34
Fish Pot	48	472	46	46	582	46	46	682	47
Flounder Trawl	93	266	97	92	276	96	80	256	82
Flynet	11	19	11	6	11	6	11	40	13
Fyke Net	37	631	41	35	639	40	24	404	26
Gigs	329	2,797	343	312	2,739	328	323	2,805	339
Gill Net (anchored)	923	21,288	1,018	1,062	21,822	1,195	1,212	26,147	1,339
Gill Net (drift)	60	287	62	55	403	54	41	296	44
Gill Net (runaround)	367	3,294	409	369	3,252	410	410	3,377	456
Haul Seine	14	93	15	12	45	12	31	204	32
Longline	56	597	56	62	513	65	64	619	65
Other	82	413	77	51	384	60	74	364	81
Oyster Dredge	178	2,685	198	212	4,031	243	268	5,705	296
Peeler Pot	231	4,959	260	254	4,725	288	229	4,006	266
Peeler Trawl ¹	2	14	2	2	21	2	3	26	3
Pound Net	96	2,557	102	101	2,856	111	106	2,444	110
Purse Seine	0	0	0	0	0	0	0	0	0
Rake	410	11,218	312	489	12,494	351	447	11,786	359
Rod-n-Reel	229	2,294	243	227	1,994	238	241	2,272	251
Scallop Dredge (bay)	0	0	0	0	0	0	0	0	0
Shrimp Trawl	435	7,492	464	418	6,065	480	341	4,598	377
Skimmer Trawl	76	1,273	87	71	1,035	78	69	711	76
Tongs, Hand	216	3,163	193	225	3,688	197	247	3,896	230
Trolling	310	1,819	328	333	1,904	353	330	2,245	351
Trolling, Greenstick ²	15	66	13	9	48	8	1	1	1
Trotline	11	86	11	9	39	11	8	49	8
Unknown	0	0	0	0	0	0	0	0	0

Table II.13 Number of participants, trips, and vessels by gear type (continued).

		2013			2012			2011	
Gears	Participants	Trips	Vessels	Participants	Trips	Vessels	Participants	Trips	Vessels
Beach Seine	12	57	12	21	68	20	24	102	27
By Hand	752	16,447	550	795	15,188	548	778	15,931	545
Cast Net	92	705	70	80	805	65	72	612	57
Channel Net	93	1,626	116	86	1,508	94	40	538	43
Clam Dredge	15	344	16	18	492	22	14	400	15
Clam Trawl Kicking	18	180	19	17	188	18	22	286	22
Crab Dredge	1	1	1	3	4	4	12	69	12
Crab Pot	752	48,126	924	787	48,055	945	819	48,150	990
Crab Trawl	18	85	19	14	21	14	39	228	40
Eel Pot	19	70	20	32	177	33	28	93	31
Fish Pot	48	630	47	44	615	43	49	540	45
Flounder Trawl	45	71	48	57	108	59	81	344	90
Flynet	3	4	3	4	14	4	30	190	32
Fyke Net	18	429	19	17	344	16	21	267	26
Gigs	278	2,585	300	293	3,148	312	219	2,185	236
Gill Net (anchored)	1,325	33,913	1,488	1,264	29,610	1,427	1,284	28,378	1,441
Gill Net (drift)	40	236	41	47	392	46	32	182	35
Gill Net (runaround)	422	3,782	487	435	3,591	484	370	2,608	402
Haul Seine	34	273	34	15	177	15	27	369	28
Longline	58	661	59	46	538	46	48	495	50
Other	54	396	56	31	227	35	32	146	32
Oyster Dredge	220	3,763	242	184	2,264	191	355	7,400	378
Peeler Pot	178	3,346	190	187	3,519	204	203	2,910	218
Peeler Trawl ¹	2	29	2	3	24	3	3	41	3
Pound Net	101	2,859	111	105	2,740	106	85	2,297	90
Purse Seine	0	0	0	0	0	0	0	0	0
Rake	424	9,990	333	410	9,400	327	471	9,437	343
Rod-n-Reel	248	2,065	261	265	2,152	267	228	1,986	234
Scallop Dredge (bay)	1	1	1	1	2	1	0	0	0
Shrimp Trawl	365	5,659	385	380	6,195	416	338	4,372	352
Skimmer Trawl	79	1,194	88	75	1,088	80	32	330	34
Tongs, Hand	279	4,092	234	369	5,527	316	335	6,020	277
Trolling	345	2,184	365	323	1,889	337	301	1,866	322
Trolling, Greenstick ²	2	7	2	-	-	-	-	-	-
Trotline	6	38	9	8	50	9	3	20	4
Unknown ¹ "Peeler Trawl" gear (0	0	0	0	0	0	0	0	0

Table II.13 Number of participants, trips, and vessels by gear type (continued).

		2010			2009	2009		2008		
Gears	Participants	Trips	Vessels	Participants	Trips	Vessels	Participants	Trips	Vessels	
Beach Seine	31	183	34	26	123	29	118	329	129	
By Hand	811	18,276	577	856	16,813	599	879	16,932	613	
Cast Net	74	906	66	76	880	54	69	552	53	
Channel Net	57	1,069	67	60	1,089	75	66	1,118	73	
Clam Dredge	18	603	17	21	355	23	17	471	17	
Clam Trawl Kicking	30	518	27	32	538	33	29	423	31	
Crab Dredge	20	147	20	9	44	10	0	0	0	
Crab Pot	865	50,432	1,043	863	54,625	1,034	785	47,277	953	
Crab Trawl	53	274	57	60	484	63	44	314	45	
Eel Pot	26	121	28	19	78	19	15	40	17	
Fish Pot	58	650	55	66	910	64	58	689	53	
Flounder Trawl	91	384	94	78	334	88	80	342	88	
Flynet	39	286	44	42	243	45	32	159	30	
Fyke Net	21	277	22	22	293	22	26	307	24	
Gigs	234	2,424	258	150	1,572	170	143	1,554	163	
Gill Net (anchored)	1,234	31,114	1,393	1,384	38,042	1,580	1,417	38,504	1,570	
Gill Net (drift)	48	269	49	20	106	22	34	190	35	
Gill Net (runaround)	410	3,679	452	355	3,251	393	343	2,827	379	
Haul Seine	29	372	35	22	380	23	30	383	34	
Longline	38	491	35	36	474	37	37	396	40	
Other	74	216	73	183	908	167	34	172	35	
Oyster Dredge	506	10,658	506	258	4,481	257	159	2,691	170	
Peeler Pot	195	3,348	205	160	2,731	176	171	3,398	182	
Peeler Trawl ¹	3	31	3	-	-	-	-	-	-	
Pound Net	101	2,298	111	96	2,356	114	92	1,880	104	
Purse Seine	1	3	1	0	0	0	0	0	0	
Rake	574	10,353	400	640	11,322	441	613	12,789	429	
Rod-n-Reel	283	2,486	291	398	3,237	429	425	3,444	451	
Scallop Dredge (bay)	0	0	0	0	0	0	0	0	0	
Shrimp Trawl	403	5,592	437	379	5,749	408	417	5,995	444	
Skimmer Trawl	64	1,096	64	60	807	65	95	953	98	
Tongs, Hand	306	4,797	257	295	4,960	275	306	5,765	276	
Trolling	414	2,192	437	622	4,035	656	606	3,853	633	
Trolling, Greenstick ²	-	-	-	-	-	-	-	-	-	
Trotline	2	6	3	1	1	1	0	0	0	
Unknown	0 Neveb sew abor	0	0	0	0	0	0	0	0	

Table II.13 Number of participants, trips, and vessels by gear type (continued).

		2007			2006		2005			
Gears	Participants	Trips	Vessels	Participants	Trips	Vessels	Participants	Trips	Vessels	
Beach Seine	51	242	55	40	317	42	274	681	240	
By Hand	892	18,367	648	818	14,689	601	831	14,647	609	
Cast Net	58	563	45	56	495	43	54	518	46	
Channel Net	67	962	76	61	911	72	58	870	66	
Clam Dredge	13	344	18	25	391	23	25	429	26	
Clam Trawl Kicking	24	214	23	32	373	31	44	538	44	
Crab Dredge	3	18	3	1	1	1	2	7	2	
Crab Pot	830	49,166	977	870	48,172	1,008	1,052	57,823	1,250	
Crab Trawl	33	158	36	42	303	46	102	1,126	106	
Eel Pot	23	86	24	19	103	22	28	159	31	
Fish Pot	62	826	66	61	1,023	57	82	863	88	
Flounder Trawl	74	371	81	74	380	76	74	408	79	
Flynet	21	160	22	29	220	29	67	260	40	
Fyke Net	26	380	33	18	309	23	29	330	34	
Gigs	166	1,955	192	130	1,396	154	130	1,225	145	
Gill Net (anchored)	1,531	39,759	1,637	1,401	37,814	1,602	1,599	37,400	1,757	
Gill Net (drift)	22	173	23	53	255	56	80	435	87	
Gill Net (runaround)	319	2,781	357	334	2,688	375	323	2,366	366	
Haul Seine	29	437	33	49	539	53	38	473	43	
Longline	32	384	32	27	484	30	30	422	32	
Other	43	165	44	42	102	46	36	83	38	
Oyster Dredge	150	1,730	155	151	2,486	158	167	2,334	177	
Peeler Pot	184	3,468	196	206	3,408	221	232	3,781	259	
Peeler Trawl ¹	-	-	-	-	-	-	-	-	-	
Pound Net	104	2,311	121	95	2,234	111	91	2,269	112	
Purse Seine	0	0	0	0	0	0	2	15	3	
Rake	727	16,819	503	678	16,072	462	705	12,748	516	
Rod-n-Reel	429	3,569	462	351	2,886	386	360	2,709	386	
Scallop Dredge (bay)	0	0	0	0	0	0	0	0	0	
Shrimp Trawl	385	6,735	411	363	5,710	379	321	4,553	341	
Skimmer Trawl	86	1,574	99	88	1,366	99	74	1,137	81	
Tongs, Hand	359	5,927	291	378	5,684	313	301	4,412	272	
Trolling	668	4,965	722	601	4,496	649	609	4,193	650	
Trolling, Greenstick ²	-	-	-	-	-	-	-	-	-	
Trotline	7	46	8	13	65	14	7	85	8	
Unknown	0	0	0	0	0	0	0	0	0	

Table II.13 Number of participants, trips, and vessels by gear type (continued).

		2004			2003			2002			
Gears	Participants	Trips	Vessels	Participants	Trips	Vessels	Participants	Trips	Vessels		
Beach Seine	167	413	155	23	125	28	191	557	200		
By Hand	934	18,448	661	1,038	18,177	761	1,201	20,325	819		
Cast Net	48	536	35	64	475	53	79	838	68		
Channel Net	84	1,355	94	86	1,700	99	89	1,876	106		
Clam Dredge	29	658	30	26	433	30	43	692	39		
Clam Trawl Kicking	58	1,026	61	61	839	65	64	880	75		
Crab Dredge	7	19	7	3	14	3	3	5	3		
Crab Pot	1,258	73,516	1,481	1,324	82,403	1,643	1,382	81,887	1,693		
Crab Trawl	175	1,780	188	138	1,698	151	135	1,042	151		
Eel Pot	37	269	40	41	303	45	35	237	37		
Fish Pot	80	1,165	85	71	1,103	71	80	1,195	91		
Flounder Trawl	95	490	94	81	460	81	90	667	92		
Flynet	59	363	61	42	292	44	39	230	39		
Fyke Net	48	530	54	45	486	51	31	377	43		
Gigs	122	1,200	138	126	1,122	145	131	1,205	143		
Gill Net (anchored)	1,613	39,814	1,871	1,647	43,315	1,995	1,667	44,709	2,001		
Gill Net (drift)	61	320	68	70	330	75	83	343	86		
Gill Net (runaround)	310	1,981	338	306	1,851	332	350	2,670	390		
Haul Seine	28	498	36	27	487	38	42	455	50		
Longline	34	417	34	36	417	37	47	571	48		
Other	37	178	38	83	248	87	72	279	69		
Oyster Dredge	125	1,752	137	56	892	62	48	624	51		
Peeler Pot	243	3,628	261	206	3,816	224	260	6,438	294		
Peeler Trawl ¹	-	-	-	-	-	-	-	-	-		
Pound Net	92	2,196	116	105	2,085	128	161	3,320	191		
Purse Seine	2	64	4	2	66	4	2	108	4		
Rake	787	15,038	530	909	15,553	604	1,074	18,046	663		
Rod-n-Reel	486	3,067	523	475	3,391	511	451	3,774	477		
Scallop Dredge (bay)	0	0	0	8	23	9	12	32	14		
Shrimp Trawl	481	8,391	512	496	9,898	545	696	12,957	752		
Skimmer Trawl	104	2,108	107	130	2,555	149	159	3,569	174		
Tongs, Hand	322	5,261	278	325	4,502	298	356	4,762	312		
Trolling	638	4,127	685	463	3,189	524	546	4,032	590		
Trolling, Greenstick ²	-	-	-	-	-	-	-	-	-		
Trotline	16	83	15	13	119	13	33	282	35		
Unknown	0	0	0	0	0	0	0	0	0		

Table II.13 Number of participants, trips, and vessels by gear type (continued).

		2001			2000		1999		
Gears	Participants	Trips	Vessels	Participants		Vessels	Participants		Vessels
Beach Seine	. 92	489	106		822	112		527	99
By Hand	1,378	21,895	946	1,214	17,876	968	1,032	12,772	923
Cast Net	71	688	55	69	517	50	52	446	43
Channel Net	100	1,692	129	125	2,183	145	122	2,604	151
Clam Dredge	38	462	36	38	736	36	36	643	41
Clam Trawl Kicking	68	838	82	76	799	94	94	1,181	107
Crab Dredge	8	26	8	0	0	0	0	0	0
Crab Pot	1,498	99,675	2,038	1,475	99,513	2,054	1,624	111,635	2,698
Crab Trawl	203	2,549	231	183	2,226	193	215	3,555	239
Eel Pot	48	377	57	76	373	83	69	408	86
Fish Pot	96	1,662	108	82	1,215	97	111	1,583	146
Flounder Trawl	104	524	110	88	469	92	96	519	103
Flynet	42	281	45	22	181	23	28	203	29
Fyke Net	54	654	67	40	608	52	38	531	45
Gigs	176	1,405	195	162	1,342	179	132	1,064	177
Gill Net (anchored)	1,843	50,212	2,308	2,021	51,960	2,504	1,914	51,461	2,643
Gill Net (drift)	57	224	59	46	156	47	66	301	69
Gill Net (runaround)	349	2,801	404	356	3,031	414	286	2,386	352
Haul Seine	27	441	35	35	474	51	40	574	50
Longline	40	487	43	38	440	38	34	497	39
Other	57	195	59	63	192	67	60	207	63
Oyster Dredge	59	825	67	52	394	56	80	940	89
Peeler Pot	295	6,735	335	248	5,654	295	258	5,776	294
Peeler Trawl ¹	-	-	-	-	-	-	-	-	-
Pound Net	151	3,183	200	141	3,130	192	155	3,172	219
Purse Seine	2	79	4	3	97	5	4	73	7
Rake	1,462	28,687	922	1,394	27,070	1,028	1,166	20,893	1,059
Rod-n-Reel	397	3,297	424	431	3,359	491	456	3,978	550
Scallop Dredge (bay)	0	0	0	8	10	8	43	151	44
Shrimp Trawl	629	10,741	711	862	14,134	1,032	740	15,347	949
Skimmer Trawl	138	1,772	155	180	2,437	211	157	2,094	188
Tongs, Hand	342	5,712	312	280	3,984	280	291	4,175	306
Trolling	560	4,415	604	536	4,838	611	516	4,559	619
Trolling, Greenstick ²	-	-	-	-	-	-	-	-	-
Trotline	26	162	27	27	297	27	16	267	20
Unknown	0 code was develo	0	0	0	0	0	0	0	0

Table II.13 Number of participants, trips, and vessels by gear type (continued).

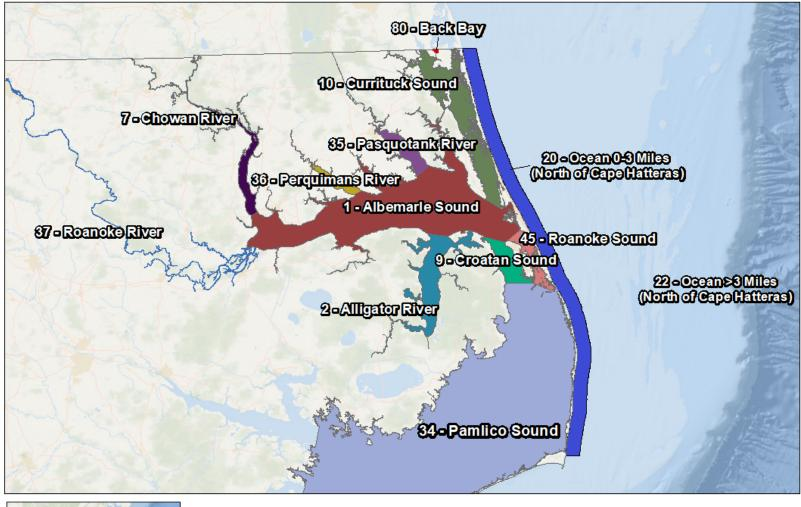
		1998			1997			1996			
Gears	Participants	Trips	Vessels	Participants	Trips	Vessels	Participants	Trips	Vessels		
Beach Seine	80	691	96	91	1,076	106	92	870	107		
By Hand	853	13,217	893	951	14,354	958	1,054	14,529	1,092		
Cast Net	54	681	40	60	594	50	62	616	56		
Channel Net	114	1,874	136	137	2,102	166	132	1,489	168		
Clam Dredge	38	672	40	28	474	27	50	636	51		
Clam Trawl Kicking	92	1,083	105	89	1,121	98	113	1,093	120		
Crab Dredge	0	0	0	3	11	3	5	27	5		
Crab Pot	1,725	128,071	2,084	2,025	121,345	2,400	2,036	116,035	2,513		
Crab Trawl	274	5,718	303	332	5,063	366	307	4,335	334		
Eel Pot	73	459	79	80	492	92	64	382	79		
Fish Pot	129	1,633	136	128	1,839	138	156	1,510	171		
Flounder Trawl	114	656	118	79	237	87	106	415	106		
Flynet	44	290	49	42	489	44	34	239	33		
Fyke Net	32	436	41	29	374	39	26	264	33		
Gigs	174	1,508	196	236	1,798	263	204	1,305	223		
Gill Net (anchored)	1,956	50,494	2,256	2,275	57,182	2,552	2,303	51,806	2,653		
Gill Net (drift)	77	345	78	126	834	135	104	455	105		
Gill Net (runaround)	381	3,504	429	485	3,765	540	414	3,317	456		
Haul Seine	39	658	51	59	770	68	95	1,005	112		
Longline	43	447	35	60	520	43	84	711	70		
Other	54	115	57	81	268	85	66	224	71		
Oyster Dredge	70	679	74	6	31	6	2	3	2		
Peeler Pot	224	4,576	245	91	1,226	104	31	177	32		
Peeler Trawl ¹	-	-	-	-	-	-	-	-	-		
Pound Net	190	3,685	240	252	4,794	311	260	4,954	312		
Purse Seine	4	99	6	7	137	8	4	78	4		
Rake	1,118	27,940	1,166	1,307	32,097	1,289	1,305	29,108	1,334		
Rod-n-Reel	511	4,968	532	588	5,394	602	541	4,646	585		
Scallop Dredge (bay)	117	898	120	60	362	66	62	273	65		
Shrimp Trawl	614	12,220	703	832	16,634	962	806	14,652	987		
Skimmer Trawl	93	1,083	106	146	2,233	163	104	1,197	126		
Tongs, Hand	293	4,585	314	305	4,544	324	341	4,922	369		
Trolling	608	4,640	620	713	5,667	711	639	4,480	652		
Trolling, Greenstick ²	-	-	-	-	-	-	-	-	-		
Trotline	21	479	25	28	474	29	22	352	24		
Unknown	0	0	0	0	0	0	0	0	0		

Table II.13 Number of participants, trips, and vessels by gear type (continued).

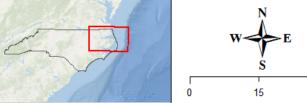
		1995			1994	
Gears	Participants	Trips	Vessels	Participants	Trips	Vessels
Beach Seine	100	961	120	67	862	74
By Hand	1,187	17,340	1,259	1,128	16,637	1,187
Cast Net	61	561	54	27	321	30
Channel Net	188	2,311	214	157	2,136	202
Clam Dredge	55	768	62	35	409	42
Clam Trawl Kicking	100	825	104	99	636	105
Crab Dredge	10	37	10	19	66	16
Crab Pot	1,929	119,999	2,484	1,845	114,072	2,247
Crab Trawl	234	2,222	265	279	3,881	318
Eel Pot	61	274	67	12	20	12
Fish Pot	154	1,449	160	144	1,647	160
Flounder Trawl	163	536	131	89	509	95
Flynet	29	248	29	25	254	27
Fyke Net	36	218	41	40	325	41
Gigs	247	1,806	285	246	1,668	285
Gill Net (anchored)	2,360	55,927	2,701	2,316	48,668	2,615
Gill Net (drift)	177	885	181	204	667	229
Gill Net (runaround)	460	3,091	494	408	2,177	435
Haul Seine	88	1,001	98	119	1,067	133
Longline	79	886	61	89	1,052	92
Other	110	372	111	74	250	83
Oyster Dredge	15	90	14	25	235	29
Peeler Pot	0	0	0	0	0	0
Peeler Trawl ¹	-	-	-	-	-	-
Pound Net	273	5,203	312	335	6,487	374
Purse Seine	3	86	4	3	173	5
Rake	1,442	33,146	1,486	1,463	35,688	1,466
Rod-n-Reel	665	5,663	713	738	6,711	802
Scallop Dredge (bay)	235	1,758	238	168	713	179
Shrimp Trawl	981	19,866	1,158	964	19,014	1,176
Skimmer Trawl	132	1,573	144	82	1,133	100
Tongs, Hand	421	6,252	458	448	6,029	451
Trolling	796	5,909	833	770	5,548	822
Trolling, Greenstick ²	-	-	-	-	-	-
Trotline	27	317	26	23	231	26
Unknown	1	1	1	1	1	1
1"Dealar Troud" george	de constant de constant	ad in 2010				

Table II.13 Number of participants, trips, and vessels by gear type (continued).

Appendix II.1 Trip Ticket Waterbody Maps #1.



30 Miles



Northern Trip Ticket Waterbodies

Appendix II.1 Trip Ticket Waterbody Maps #1 (continued).

List of primary and secondary trip ticket waterbodies of the Northern Area (Map #1).

Albemarle Sound

Yeopim River Bull Bay Batchelor Bay Little River Big Flatty Creek North River Edenton Bay Swan Bay Scuppernong River

Bellows Bay

Coinjock Bay Cedar Bay

Dowdy Bay

Knotts Island Bay

Above the narrows Below the narrows

Roanoke River Cashie River Middle River

Eastmost River

Broad Creek

Cow Creek

Canaby Creek

Grennel Creek

Cashoke Creek

Chowan River

Meherrin River Bennetts Creek

Perquimans River

No tributaries

Currituck Sound Pasquotank River

Little Flatty Creek Newbegun Creek

Alligator River

East Lake South Lake Frying Pan Gum Neck Little Alligator

Croatan Sound

Manns Harbor Peter Mashoes Creek Cedar Bush Bay

Pamlico Sound

Roanoke Sound

Stumpy Point Bay Long Shoal River Pains Bay Parched Corn Bay Crab Slough Old House Channel Davis Channel

Kitty Hawk Bay Shallowbag Bay Broad Creek Colington Creek Buzzard Bay

Ocean 0-3 miles North of Cape

Hatteras

North of Cape Point

Appendix II.2 Trip Ticket Waterbody Maps #2.



Appendix II.2 Trip Ticket Waterbody Maps #2 (continued).

List of primary and secondary trip ticket waterbodies of the Central Area (Map #2).

Pamlico River

Chocowinity Bay Bath Creek Blounts Creek Duck Creek Durham Creek Goose Creek Mixon Creek North Creek South Creek St. Clair Creek

Pungo River Wright Creek Satterthwaite Creek Jordan Creek Pungo Creek Pantego Creek Slade Creek Fortescue Creek

Bay River

Rockhole Bav

Newport River

Core Creek (S. of

Core Creek Bridge)

Town Creek

Calico Creek

Taylor Creek

Haystacks

Bogue Inlet

Turning Basin

Bonner Bay Fisherman Bay

Trent Creek Vandemere Creek

White Oak River

Pettiford Creek Bay

Pamlico Sound

Abel Bay Spencer Bay Germantown Bay Striking Bay Deep Bay Rose Bav Deep Cove Swan Quarter Bay Oyster Creek Mouse Harbor **Big Porpoise Bay** Middle Bay Jones Bay Caffee Bav Juniper Bay West Bluff Bay East Bluff Bay Wysocking Bay Far Creek Long Shoal River Mt. Pleasant Bay **Douglas Bay** Lone Tree Creek Back Creek Middletown Creek Waupopin Creek Otter Creek Sandy Bay West Bay North Bay Long Bay West Thorofare Bay

Bogue Sound

Gales Creek Broad Creek Goose Creek Deer Creek Hoop Pole Creek Peletier Creek Spooners Creek Tar Landing Bay Money Island

Neuse River

Upper Broad Creek Goose Creek Beard Creek **Dawson Creek** Trent Creek Broad Creek Swan Creek Slocum Creek Hancock Creek Clubfoot Creek Adams Creek (N. of Core Creek Bridge) South River Turnagain Bay

Core Sound

Back Bay Cedar Island Bay Thorofare Bay **Barry Bay** Styron Bay Nelson Bay Oyster Creek Jarrett Bay Middle Marshes The Straits

Ocean 0-3 Miles South of Cape Hatteras

North of Cape Point

Ocean 0-3 Miles South of Cape Hatteras South of Cape Point

North River/Back Sound

Ward Creek

Davis Bay

Goose Bay

Muddy Creek

Back Sound

North River Thorofare

Appendix II.3 Trip Ticket Waterbody Maps #3.



Appendix II.3 Trip Ticket Waterbody Maps #3 (continued).

List of primary and secondary trip ticket waterbodies of the Southern Area (Map #3).

White Oak River

Pettiford Creek Bay

Onslow Queens Creek Bear Creek Bear Inlet Holover Creek Browns Inlet Sounders Creek Fosters Creek Muddy Creek Hammocks Beach/Bear Island

Inland Waterway -

New River

Morgan Bay Farnell Bay Stones Bay Courthouse Bay Chadwick Bay Little Goose Bay Gray Point Hwy 210 High-rise Muddy Creek

Stump Sound

Alligator Bay Thomas Landing Mill Creek Morris Landing

<u> Topsail Sound</u>

Virginia Creek Topsail Creek Elmore Inlet Futch Creek Green Channel Nixon Channel Butler Creek

Masonboro Sound

Rich Inlet Mason Inlet Johns Creek Masonboro Inlet Carolina Beach Inlet Banks Channel Masonboro Channel Carolina Beach Boat Basin

Cape Fear River

First Bay Second Bay Buzzard Bay Cedar Creek Baldhead Creek Northeast Cape Fear Snows Cut Cape Creek Bay Creek The Basin CP&L Bypass

Lockwood's Folly River

Spring Branch

Ocean 0-3 Miles South

Shallotte River Gibbs Creek

Little Shallotte River

Inland Waterway - Brunswick

South Dutchman Creek Elizabeth River Davis Creek Lockwood's Folly Inlet Montgomery Slough Shallotte Inlet Sheep Inlet Sheep Island Eastern Channel **Bonaparte Creek** Old Channel Calabash River Ocean Isle **Jinks Creek** Tubbs Inlet Little River Inlet

of Cape Hatteras South of Cape Point