

PFAS Occurrence in North Carolina

Detlef Knappe

Professor Dept. of Civil, Construction, and Environmental Engineering North Carolina State University knappe@ncsu.edu





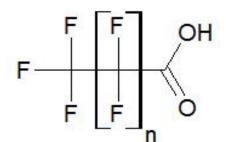
NC Secretaries' Science Advisory Board Meeting Raleigh, NC, December 7, 2020

Outline

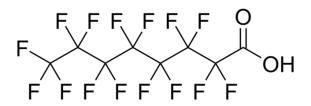
- Brief introduction to per- and polyfluoroalkyl substances (PFASs)
- PFAS occurrence in NC drinking water sources
- PFAS occurrence in blood serum of North Carolinians
- Key observations

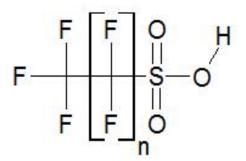
What are per- and polyfluoroalkyl substances (PFASs)?

- Class of synthetic chemicals that includes several thousand compounds
- Perfluoroalkyl substances: all C-H bonds replaced by C-F bonds

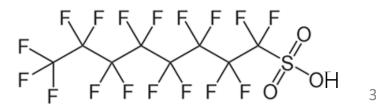


Perfluoroalkyl carboxylic acids (PFCAs) (e.g. perfluorooctanoic acid, PFOA or C8)



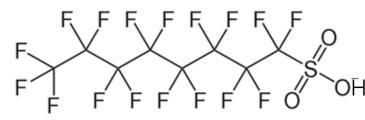


Perfluoroalkyl sulfonic acids (PFSAs) (e.g. perfluorooctane sulfonic acid, PFOS)



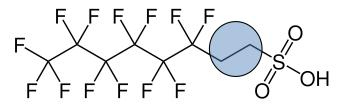
What are per- and polyfluoroalkyl substances (PFASs)?

- Polyfluoroalkyl substances: not all C-H bonds replaced by C-F bonds
 - Perfluorooctane sulfonic acid (PFOS)



Perfluorinated (no C-H bonds)

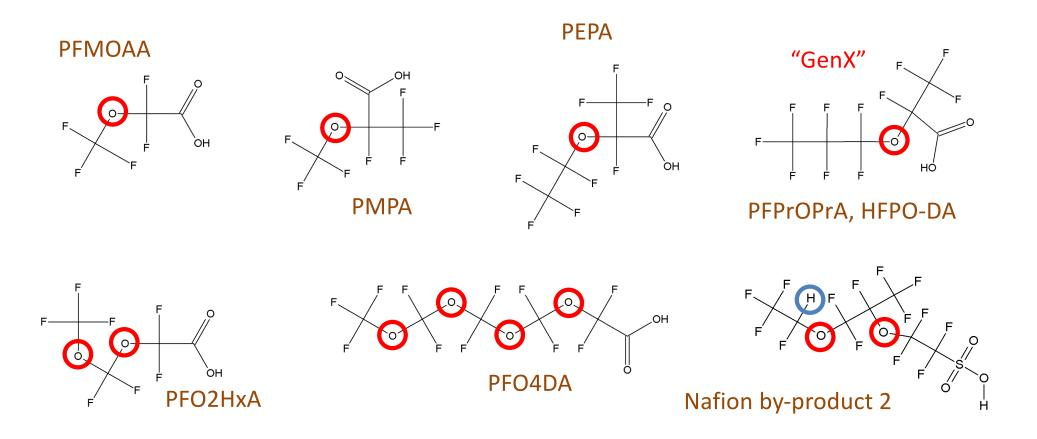
➢ 6:2 Fluorotelomersulfonic acid (6:2 FtS)



Polyfluorinated (contains C-H bonds)

What are per- and polyfluoroalkyl substances (PFASs)?

 Per- and polyfluoro ether acids ("fluoroethers") contain at least one ether oxygen atom





Non-stick coatings

Grease- and oil- resistant coatings for paper products



Some common PFAS uses



Water repellent fabrics

Stain-resistant coatings for fabrics, carpets, and leather



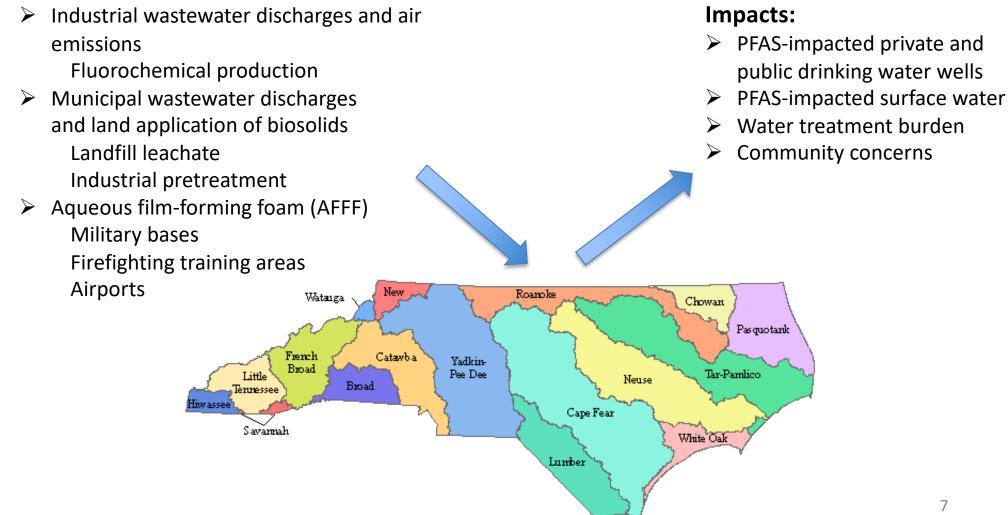


Aqueous film forming foams

NC STATE UNIVERSITY

PFASs are known contaminants in some North Carolina drinking water sources

PFAS Sources:





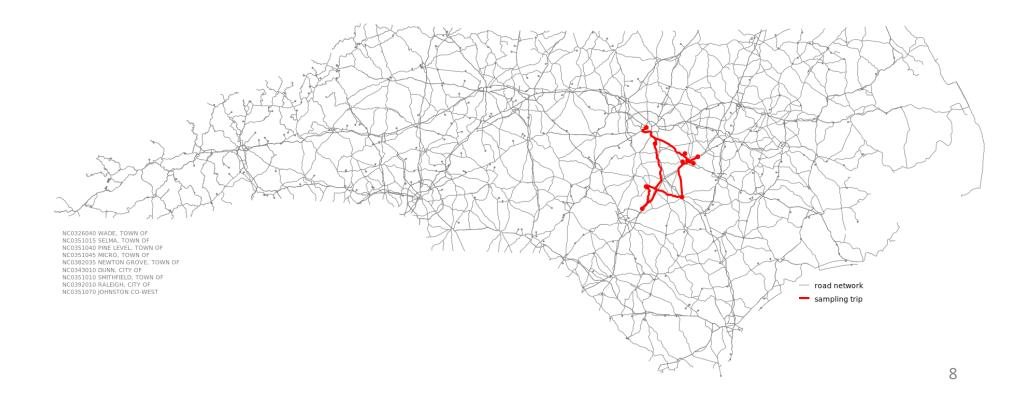


Statewide sample collection

Raw drinking water sampled from every NC Public Drinking Water Provider for PFAS quantitation, 2 rounds

- 191 municipal surface water sites
- 149 municipal ground water sites
- ➢ 58 county water sites

Round 1 :	
Round 2:	In Progress

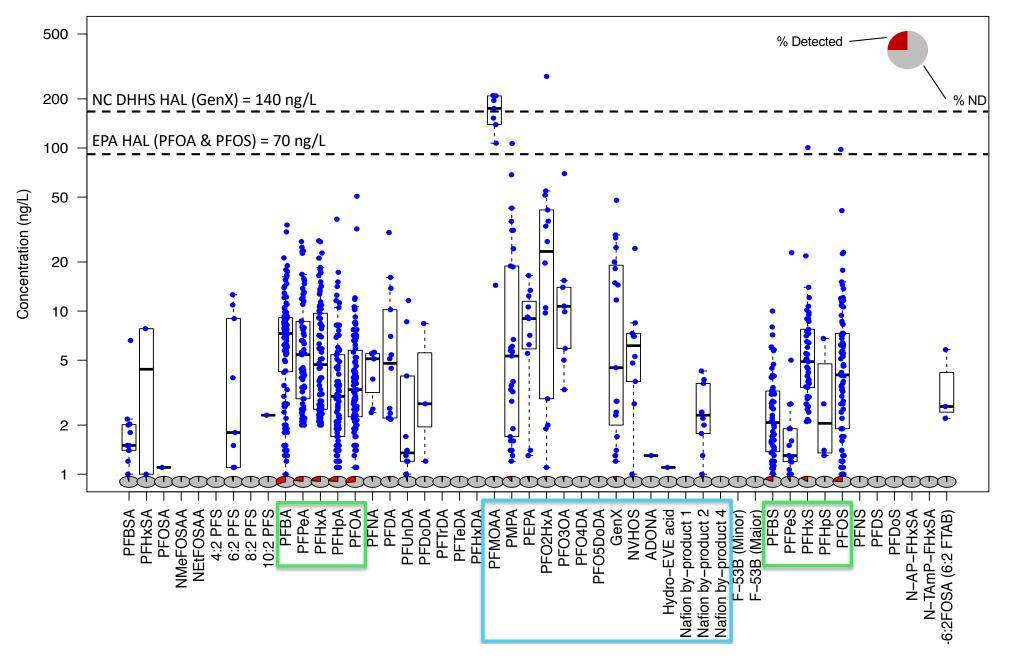


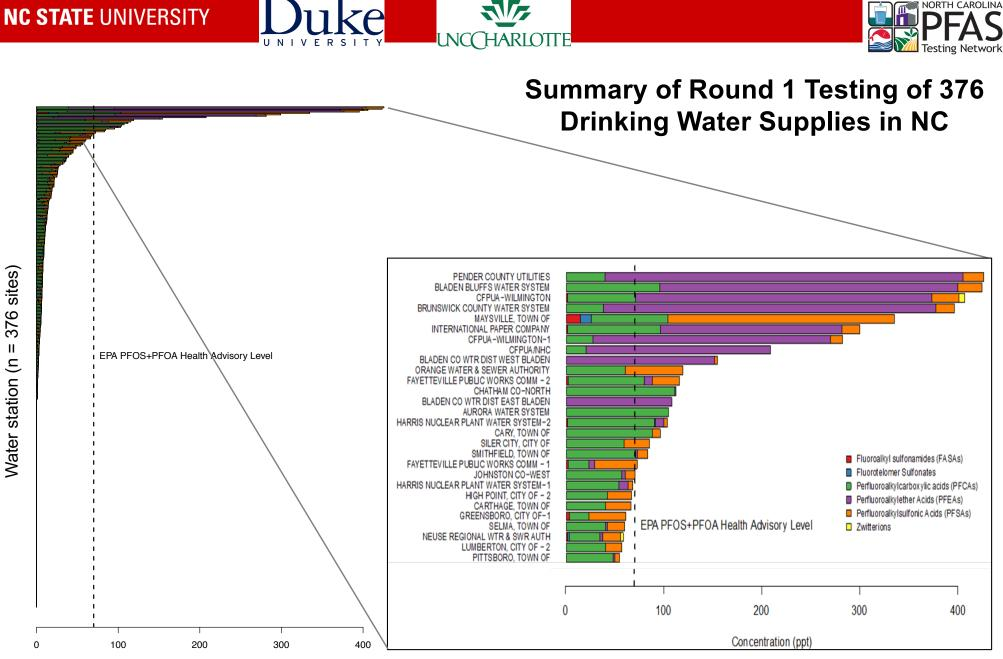


Quantified PFAS Summary (n = 376)

S

NC STATE UNIVERSITY



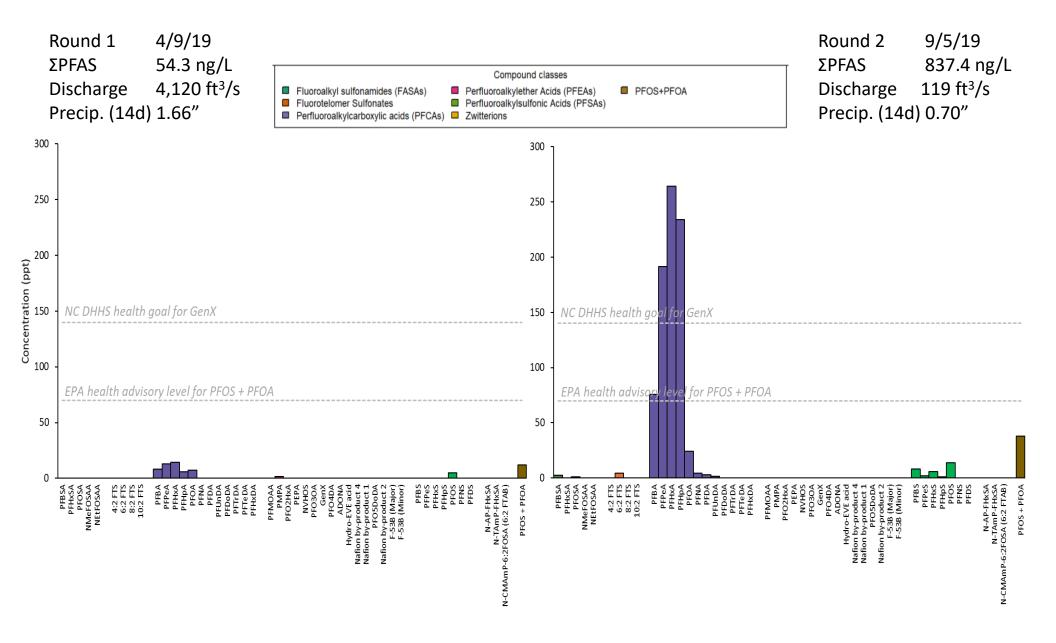


Concentration (ppt)

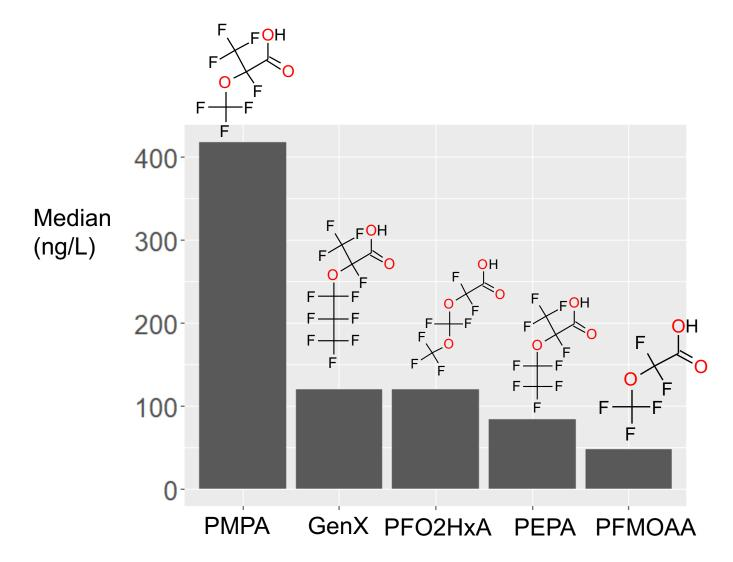
20 public water supplies with $\Sigma \rm PFAS$ > 70 ng/L

NC STATE UNIVERSITY

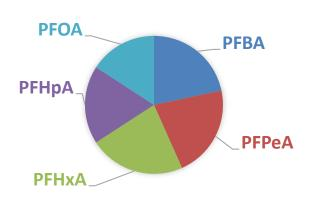
Comparison of Round 1 and 2: High temporal variability of PFAS levels in the Haw River at Pittsboro



Dominant PFASs in 57 private wells near Chemours



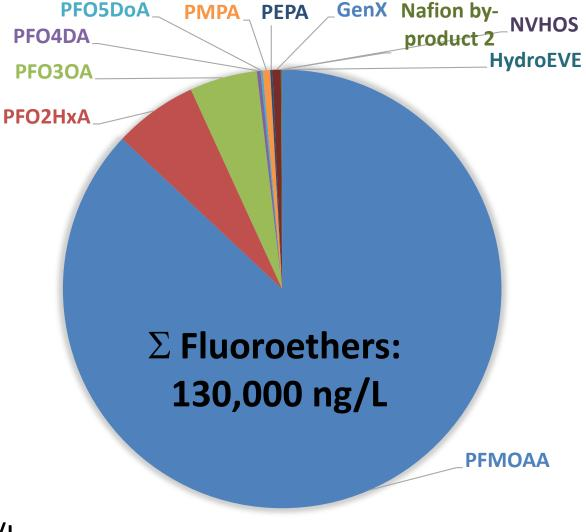
What were the PFAS levels in Wilmington drinking water?



 Σ PFCAs: 120 ng/L

July 2015 sample





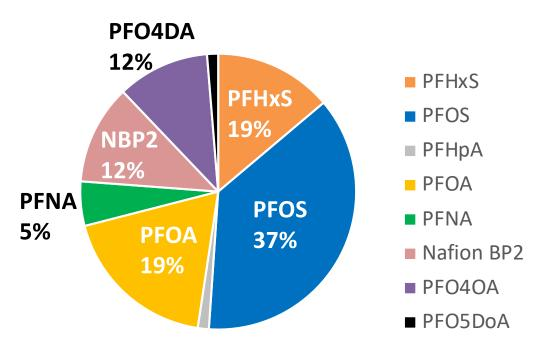
PFAS occurrence in blood serum of North Carolinians

- NCSU/ECU GenX Exposure Study: Wilmington (Kotlarz et al., EHP, 2020)
- Duke University: Pittsboro

Wilmington, NC

344 people living in Wilmington were recruited in November 2017

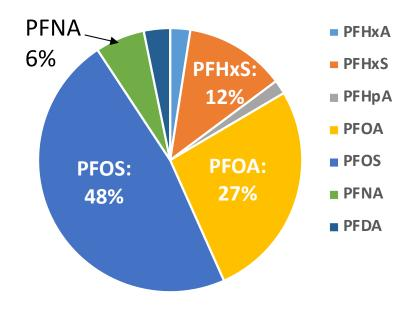
- 127 men, 216 women, 1 transgender
- 289 adults, 55 children
- Ages ranged from 6-86; median 50



Pittsboro, NC

49 people living in Pittsboro were recruited in November 2019

- 18 men and 31 women
- Ages ranged from 33-86; median 60



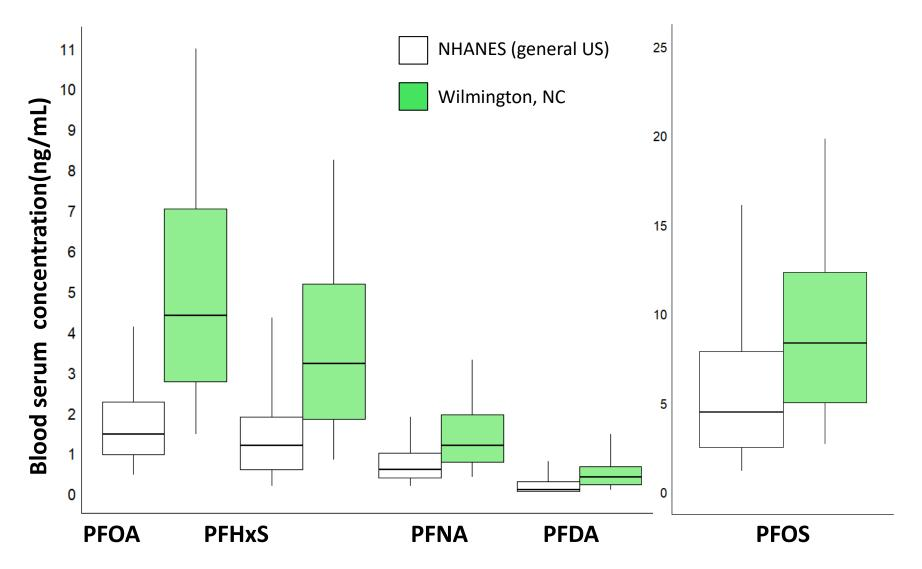
Key Observations

20 PFASs with highest detection frequencies and/or highest concentrations

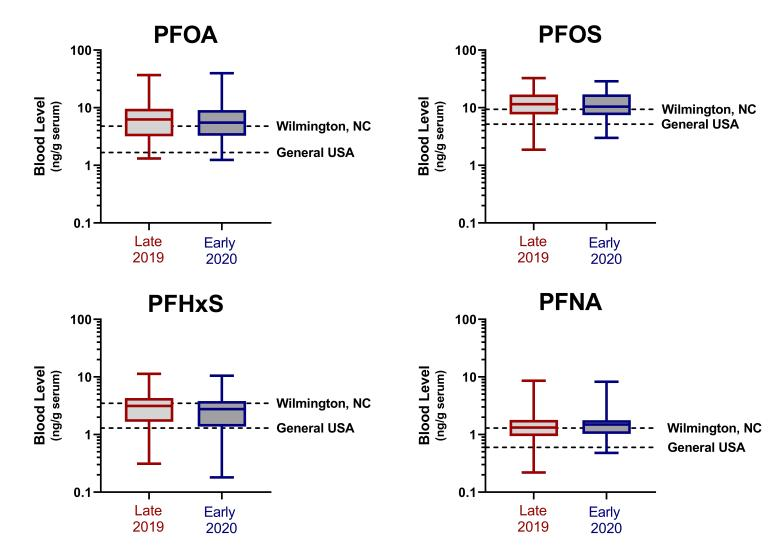
	Drinking Water	Blood Serum
Perfluoroalkyl carboxylic acids	PFBA, PFPeA, PFHxA, PFHpA, PFOA	PFHxA, PFHpA, PFOA, PFNA, PFDA
Perfluoroalkyl sulfonic acids	PFBS, PFHxS, PFOS	PFHxS, PFOS
Perfluoroalkyl ether carboxylic acids	PFMOAA, PMPA, PEPA, GenX, PFO2HxA, PFO3OA, PFO4DA	PFO4DA, PFO5DoA, HydroEVE
Perfluoroalkyl ether sulfonic acids		Nafion by-product 2

PFASs in both the drinking water and blood serum columns are important from an exposure perspective.

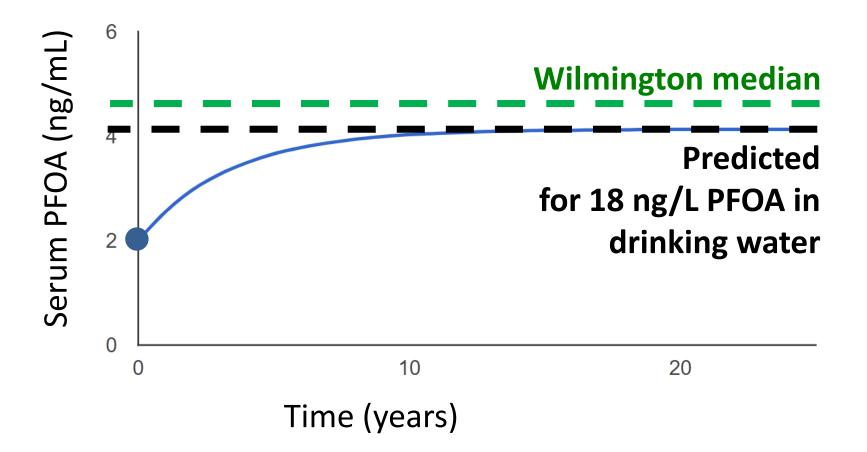
PFAS levels in blood serum of people living in Wilmington are higher than those of the general US population



PFAS levels in blood serum of people living in Pittsboro are higher than those of the general US population



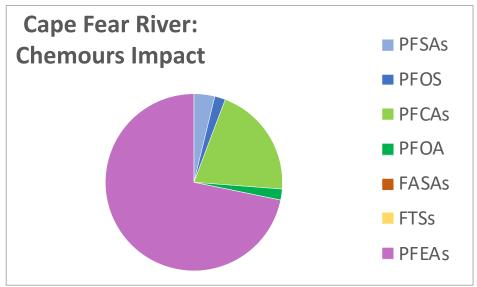
Elevated PFAS levels in blood serum are likely associated with PFAS exposure through drinking water

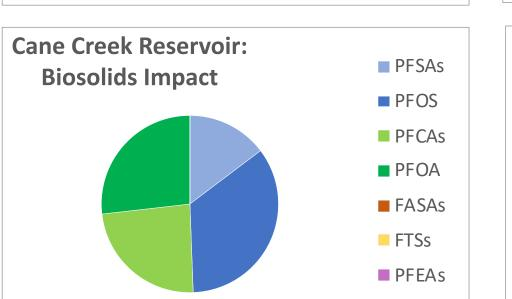


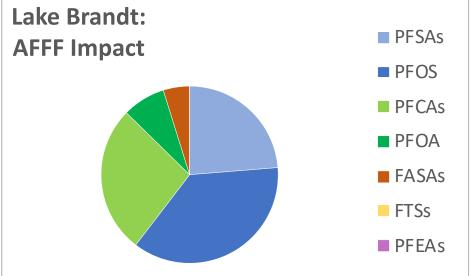
Data from Kotlarz et al. (2020) PFAS calculator: https://www.ics.uci.edu/~sbartell/pfascalc.html Median fluoroether levels in blood serum of people in Wilmington decreased after levels in drinking water dropped

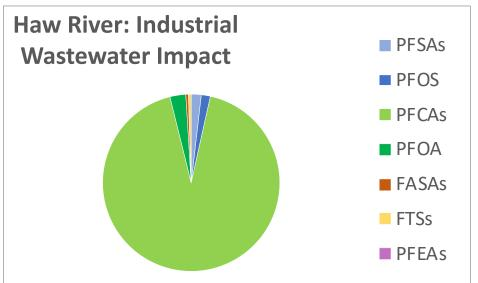
> 5 PFO4DA Nafion **Median blood** byproduct 2 4 serum concentration 3 for 44 2017 participants November 2 May 2018 (ng/mL)1 PFO5DoDA 0

PFASs occur as mixtures in water...

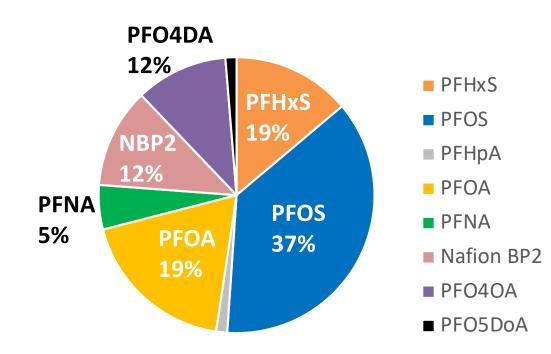








... and in people



Take-Home Messages

- 20 PFASs are frequently detected and/or detected at high concentrations in NC drinking water sources and/or blood serum of North Carolinians
- PFAS levels in blood serum of North Carolinians living in the Cape Fear River basin are substantially higher than in the general US population
- > Drinking water is an important exposure route
- PFASs occur in mixtures
- Sources of PFAS contamination vary
 - Fluorochemical manufacturing (air emissions, wastewater, contaminated groundwater discharging to surface water)
 - Industrially impacted municipal wastewater and biosolids
 - Aqueous film-forming foam



Thank you for listening!

knappe@ncsu.edu

Acknowledgements:

Research Funding:

- NIEHS (GenX Exposure Study)
- NC Policy Collaboratory (PFAST)

Data Contributions:

- Jane Hoppin (NCSU)
- Heather Stapleton (Duke University)
- Lee Ferguson (Duke University)